






## **4** PAGES LOADED WITH REMODELING IDEAS









Available in G-E Mix-or-Match colors: Canary Yellow, Turquoise Green, Cadet Blue, Petal Pink, Woodtone Brown-or White. With left- or right-hand doors.



TWO separate appliances in one cabinet!

The true, zero-degree freezer has its own separate door, and separate refrigerating system. Keeps as many as 89 packages of frozen foods up to a year.

The big refrigerator section has completely automatic defrosting. And there's room for more foods on the sturdy G-E Revolving Shelves!

### New, big G-E with Revolving Shelv and Magnetic Safety Doors

Revolving Shelves put all foods at your fingertips. Magnetic Door closes sur silently, automatically. Latchless, too! A child cannot be locked inside.

No other refrigerator, at a comparable price, can match this wonderful 12-cubic-foot General Electric Refrigerator-Freezer for worksaving conveniences and luxurious good looks.

Just look at all the features you can enjoy: General Electric Revolving Shelves, Magnetic Doors, automatic defrosting in the refrigerator section, automatic butter conditioner, adjustable and removable door shelves, separate zero-degree freezer that holds up to 77 pounds of frozen foods.



Revolving Shelves put all foods within easy reach. Just turn a shelf-food rides to the front.



Store Bulky Items without rearranging foods. Press button, turn shelf to adjust up or down.

So dependable! More than 3,500,000 G-E Refrigerators in use 10 years or longer!





Magnetic Safety Doors. G-E Alnico Magnets close doors automatically, silently. Provide more efficient seal.

CTRIC

So safe, too! Children can't be locked ins

cause the latchless magnetic door can be

your General Electric dealer's. Ask ab

easy terms and generous trade-in allowan

telephone directory. General Electric Co

Appliance Park, Louisville 1, Kentucky.

General Electric dealers are offering.

See this big, economical Refrigerator-Fr

For his name and address, look in your c

easily from within.

Foot Peda your toe or door, leav hands free



Sound Conditioning . . . the new comfort for up-to-date homes

## A "do-it-yourself" father makes his home quieter

A new material that absorbs noise also covers cracked ceiling of busy family room. It costs under \$25 for a 10' x 12' area.



Mr. Irvin put up his ceiling of Armstrong Cushiontone in a single week end. The job went much faster than expected because he found the 12" x 12" tiles were so easy to apply. Actually two jobs were done at once. Besides providing much needed quiet, ugly cracks were covered permanently and without the mess of plaster.



Now when Mr. Irvin makes a phone call, he doesn't have to hush the youngsters. Most of the noise is muffled by the Cushiontone ceiling and is no longer a problem. Cushiontone also keeps the clatter if kitchen activities from spreading throughout this open-plan home. Mrs. Irvin feels that it has also oftened the noise of appliances and made her many hours in the kitchen much more relaxing.



The Irvins are delighted at the way Cushiontone blends with the modern styling of their family room. Some of their friends have also used this same material in traditional settings. The beauty of Cushiontone lasts indefinitely. It's a ceiling that will never crack and needs less care than ordinary ceilings.



Send for free booklet, "Quiet Your Home with a new Armstrong Ceiling." Its easy-to-follow instructions and pictures will help you install Cushiontone. Write Armstrong Cork Company, 5608 Clark Street, Lancaster, Pennsylvania.

You can buy Cushiontone from your Building Materials Dealer and do the job yourself. For a professional installation, see your Armstrong Acoustical Contractor. Their names are in the Yellow Pages of your phone book.



including Cushiontone<sup>®</sup> and Temlok<sup>®</sup> Tile to quiet and beautify your home

### BOUGHT THE FINEST FOR <u>MY</u> KITCHEN

\*

\*

\*





The Trade-Wind Salem Ventilating Hood with its antiqued copper finish complements any kitchen . . . and it matches the latest copper ranges. With a Trade-Wind Ventilator installed in the cabinet above the hood, you have assurance of complete ventilation . . . at both the range and ceiling levels. Trade-Wind is the finest ventilator . . . the best way to keep your kitchen clean, odor-free . . . and always fresh.

\*

#### Mail this

coupon for

complete

#### information

### TRADE-WIND MOTORFANS, INC., 7755 Paramount Blvd., Dept. AH Rivera, California Please send full color brochure on all Trade-Wind Ventilators. Name Address City State

### CONTENTS

August 1956-

The Editor

MRS. JEAN AUSTIN

MARION M. MAYER

HERMAN E. BARTEL

al Editorial Dir

MRS. JEANNIE WILLIS Managing Editor

HUBBARD H. COBB

**Building Editor** 

EDITH RAMSAY

**Decorating Editor** 

Food Director

attern Editor

E. L. D. SEYMOUR

Garden Editor Emeritus

THEODORE A. WESTON

MRS. JUNE M. TOWNE

Table Merchandise Edito

ROBERT W. HOUSEMAN

MRS. GERTRUDE BRASSARD

MRS. DOROTHY L. BRIGHTBILL

JONATHAN ALEY Associate

JAMES W. BRETT Associate

Equipment Editor VIRGINIA THABET Associate

MRS. GERTRUDE BROOKS DIXSON

VIRGINIA SCHROEDER Associate

Furnishings Editor

MRS. MARY E. MONZE

**Executive Editor** 

-Vol. LVI. No. 3

#### Remodeling

- 6 About This Issue
  8 We Made a New Home at the Old Address
- 17 '56 Is the Year to Fix
- 25 Psychoanalyze Your House
- 26 Spend Your Remodeling Dollar Wisely
- 38 "She'll Never See 30 Again!"
- 48 Where to Get It
- 55 Ideas to Help You Get a New Home at the Old Address
- 56 Perhaps Paint Alone Will Do It
- 58 Is There a Solution Here for Your Problem?
- 60 Remodel the Grounds
- 62 How to Add On
- 66 Living Kitchens— #1. They Moved One Wall
- 68 Living Kitchens— #2. A Separate Family Room
- 70 Living Kitchens-#3. Open Planning
- 97 Check List for Remodelers!
- 99 Bathrooms 103 Fireplaces
- 103 Fireplaces 108 Storage
- 112 Wiring Up to Date?

#### Food and Entertaining

- 74 Good Victuals
- 76 Take a Jar of Instant Coffee
   78 "Camp" Cooking's Fun at Home
- 83 Cool Sipping!
- 84 Family Food

#### Features

- 15 Houses: Cussed and Discussed
- 16 Danger! Gyps at Work
- 18 Market Place
- 120 Where Credit Is Due 126 A Quick Glance at
- September

THE AMERICAN HOME, August, 1956. Vol. LVI, No. 3. Published monthly by The American Home Magazine Corporation, 300 Park Ave., New York 22, N. Y. W. H. Eaton, Chairman of the Board-Treasurer; Jean Austin, President-Secretary; Warren C. Agry, Herman Bartel, Theodore F. Gloisten, Archa O. Knowlton, Marion M. Mayer, Arthur Sherrill, Foster Willet, Vice-Presidents. Executive, Editorial and Advertising headquarters, 300 Park Ave., New York 22, Subscription Department, American Home Building, Forest Hills, New York. Copyright, 1956, by The American Home Magazine Corporation. All rights reserved. Title registered in U.S. Patent Office, Subscription price in United States, Canada, and Pan American countries \$3.00 a year; 2 years, \$5.00; 3 years, \$6.00. All other countries, add \$1.00 per year for extra postage. Entered as second-class matter December 31, 1935, at the post office at New York, N. Y., under the Act of Congress, March 3, 1879. POSTMASTER: Send notices by Form 3579 to American Home Bidg., Forest Hills 75, New York.





Help yourself to new home be ty! Never before such a stimu ing and inspiring collection beautiful room pictures, comp with practical guidance for taining the effects shown.

 More than FORTY full-color room illustrations, traditional and modern
 Over SIXTY window treatment ideas in all, including how to "widen windows and what to do with prob

lem windows and corner window • A fascinating section on COLOR

 Instructions for making curtain draperies, including Kirsch Easyplea

Built right into every copy "Window Inspirations" is a uni "slide-rule" color guide that ables you to select — at a gla — colors that "go together."

#### SEND FOR YOUR COPY!

Don't wait-mail coupon today! En 50¢, or better still, send a dollar have an *extra* copy to pass along.



KIRSCH CO., 422 Prospect, Sturg	is,
Gentlemen: Enclosed 50¢ for one "Window Inspirations." (OR) Enclos for two, so I will have an extra cop away to a friend.	co
Name	_

Address.

THE	AMER	ICAN	HOME	AUGUST

State

4

MRS. HELEN DE MOTTE Market Place Editor JOHN LIPPERT Features Editor CHET FISH

Copy Chief SALLY M. MILLS Associate

EDWARD FORTUNA Art Editor WILLIAM LANYON

KNUTE HEINZ Associates

ROBERT J. MAHN Production Manager

.....

Editorial Assistants

MARGARET H. HABER, Home Furnishings; ANN QUE BROWN, Home Equipment; STEPHANIE LAPINIG, Food; PAT McCURDY, MARY ANN ZIMMERMAN, General Editorial; GLORIA BRECKENRIDGE, BARBARA NORTHROP, Editorial Production.

### AN AMAZING OFFER TO HELP YOU MAKE SPARE TIME MONEY



#### Prove To Yourself How Easy It Is To Make \$50 to \$100 in Spare Time -Earn \$3.25 in Just 15 Minutes By Showing These Cards To Your Friends!

HERE's the easiest, most pleasant way in the world to make the extra money you want! These 4 beautiful boxes of Chilton Christmas Cards start you off with a GUARANTEED PROFIT ... for you must make money by showing these cards to friends and neighbors, or you may return the cards.

When you see these colorful Christmas cards you'll know why people are so eager to buy them. Here are richly beautiful designs, handsome papers, glistening parkles, deep embossing, exclusive poinsettia-red envelopes, popular LONG and LIM cards ... each assortment an eye-filling, money-saving value.

Hundreds of folks right in your neighborhood will thank you for introducing hem to these lovely Christmas cards. That's why we want to send you these 4 inroductory boxes now . . . to prove what a warm, friendly experience it is to show chilton Cards. You'll earn \$20, \$50, \$100 and more, quickly and easily, taking rders for Christmas and everyday Assortments, Gift Wrappings, Stationery, and ift Items. No experience needed-our money-making guides explain everything.

#### FREE TRIAL OFFER-YOUR PROFITS GUARANTEED

end no money, pay nothing when the sample boxes arrive. Just show them to your riends and neighbors. You are sure to get immediate orders for many more boxes nd thereby become an active Chilton Dealer. As an active Chilton Dealer, you ay only \$1 for these 4 boxes plus mailing cost. If you decide not to become a hilton Dealer, just return the cards and owe nothing. Or keep them for your own se at the retail price. Limited offer-only one to a family or household. Mail oupon now!



CRYSTAL AND GOLD: 16 gay crea-tions . . . decorated with new multi-color sparkle, gold bronze. Exclusive poinsettia-red envelopes. Sells for \$1.25

CHRISTMAS DAINTIES: 21 petite folders in 11 adorable designs ... heavenly new pastel colors. Sells for \$1.00

CHRISTMAS ENSEMBLE: 24 popu-lar Tall-Slim cards . . . deep embossing, silver sparkle. Lux-ury weight envelopes. Sells for \$1.25

PRIZE CHRISTMAS: 21 all-different cards—plus exclusive poin-settla-red envelopes. New demi-Slim style. Silver and gold sparkle. Sells for \$1.00

### FOLKS "LOVE TO SELL CHILTON CARDS"

love to sell Chilton Cards, it's so easy. bu show them and they are sure to sell." --Mrs. W.V.B., Sweet Springs, Mo. "... made quite a profit on your cards. It has helped me out." --Miss B.J.W., Grand Rapids, Mich.



"I love the work and meet very nice friends." —Mrs. P.S., Westfield, N. J. "I had no trouble at all selling 45 boxes of cards. In fact, sold them in a few hours." —L.L., Lynch, Ky,

5

"My customers were ever so pleased with their selections." --Mrs. H.C.A., Lexington, Mass. "The cards were so beautiful that they sold themselves," —Mrs. C.A., Marsing, Ida.

CHILTON GREETINGS CO., Dept. 803A 76 Atherton St., Boston 30, Mass. 1812 Roscoe St., Chicago 13, III.
Please send me the four boxes of Chilton Greetings described above. I pay nothing now or when the cards arrive. I under- stand that the special introductory price to active dealers is \$1 plus mailing cost and that if I do not sell I may return them without obligation.
Name
Address
City In State State

### ABOUT THIS ISSUE

emodeling is a many-sided word. It can mean all-out overhauls, and extensive additions. It can also mean any one of I a myriad of small improvements you can make to your home. Basically it is keeping what is best and most desirable about your present home, and removing the bad spots. It is making your home grow with your need or desire for more space. It is making better use of existing space. Above all, each remodeling problem is an individual one that requires an individual solution. Therefore, what we have done is supply you with ideas galore. Now an idea is like a size 14 dress-it fits a vast variety of figures! We suggest you let these ideas act as a springboard for ideas of your own that apply to your problem-don't be literal about them. Some little idea may turn out to be just the inspiration you want for a big remodeling job. In some big project we show, you may find the one perfect detail for which you've been hunting. But now, for our first story, we want you to meet ...



The Tisdales, represented on this page by sons Barry and Greg. We want Nancy Tisdale to introduce, in her own words, a facet of remodeling too often ignored. The *human* value. Whether it is because remodeling satisfies the creative urge, whether it's because of pure pride of accomplishment whatever it is—there is a special glow discernible in people who've remodeled a home. Turn the page and see what we mean...



EATURE DELUXE CHRISTMAS 21 exquisite cards-including erb glitter, flocking, embossed decorations. Terrific value!

## DO YOU NEED EXTRA MONEY? \$35.00 YOURS



BIBLE TEXT CHRISTMAS ASSORTMENT 21 new size slim religious cards with inspiring Bible verses

TYLE CHRISTMAS CARD BOX 1 gold bronzed embossed signs in 3 new popular sizes. Excitingly different!



CHRISTMAS GIFT WRAPPING ENSEMBLE rge 20"x30" deluxe sheets gay Christmas colorings and tags to match. Stunning!

for selling only 50 boxes of our Christmas Card Style Line. And this can be done in a single day. Free samples. Other leading boxes on approval. Mail coupon below today.

It costs you nothing to try.

Last year some folks made \$250 – \$500 -\$1,000 and more this very way. Church groups and organizations can do this, too. No experience necessary.

SLIM STYLE ALL OCCASION 21 luxurious cards in the smart, modern long look. Beautiful!



SLIM STYLE STATIONERY ENSEMBLE Embossed pink and gold butterfly design, scalloped borders, with slim style notes to match

GAY TRIO HUMOROUS CHRISTMAS 21 novel cards in tall, dainty slim and luxury sizes. Clever - unique!

PERSONALIZED CHRISTMAS CARDS CIMENT OR A REFUND OF MORE and STATIONERY Guaranteed by **Good Housekeeping** OF AS ADVERTISED THEREIN

COLONIAL STUDIOS, INC.,	. Dept.	390,	White	Plains,	New	Yor
-------------------------	---------	------	-------	---------	-----	-----

Mail This Coupon Today	-
COLONIAL STUDIOS, INC. Dept. 390, White Plains, New York	H
Please rush me free samples of Personalized Christmas Card and Stationery. Also send leading boxes on approval for fre trial, as mentioned above, and full details of your eas money-making plan.	. =
Name	н
Address	
CityState	
If writing for an organ-	

ERICAN HOME, AUGUST, 1956

### FEEL CAREFREE



### ON THE HOTTEST DAYS (EVEN AT "PROBLEM TIMES")

Hot weather's bad enough. But when you have to wear a clinging external pad, a twisting belt, you feel three times as hot! Bring your boiling point down to normal by changing to Tampax. Internal sanitary protection is so comfortable, so unobtrusive, that you aren't even aware you're wearing it. You're free from embarrassing odor, free from chafing—and you perspire far less. How long *can* you go on deliberately making yourself uncomfortable when Tampax is so sure, so secure, so available?

Perhaps the only thing that's holding you back is a nagging doubt or two. Then know that literally millions of women have used billions of Tampax—that it was invented by a doctor for the welfare of all women, married or unmarried, active or not. It's convenient to carry—easy to dispose of.

Don't go through another hot Summer feeling even hotter. Get Tampax now and enjoy every normal activity—even swimming. Choice of 3 absorbencies (Regular, Super, Junior) at all drug and notion counters. Tampax Incorporated, Palmer, Mass.



### We made a New Home at the Old Address



If you don't enjoy paint in your hair, plaster under your fingernails (and scrunching underfoot), if you can't adjust to doing the dishes in the bathtub or sponge-bathing the children in the kitchen sink while the plumbing is being rearranged, then all-out remodeling isn't for you. But if you can put up with temporary inconvenience, there's tremendous satisfaction in remodeling, just as there is in any job you do as perfectly as you know how. Enthusiasm goes a long way toward making up for incompetence, and so far our endurance has kept up with our enthusiasm for remodeling.



To pay to have all the work done would rob me of my hobby—to say nothing of our bank account, and hiring labor would mean less money for quality materials, and appliances. It would also entail months of waiting time till we had the extra money.

Early in our remodeling days, we made a rule never to work together on the same job. Putting each person in charge of a specific operation reduces friction to a small spattering of insignificant sparks.

#### NANCY TISDALE

At the end of the day, we are far more imprewith each other's projects than if we had are shoulder to shoulder all day.

The entertainment we derive from remode usually offsets any feeling of work involved. morning, a quart of grape juice was spilled in s dry plaster, water was stirred in—and we lived a lavender patch on the dining-room wall for w before I had time to hang paper. And I was han "just one more strip of paper" while broiling steak for dinner, when the steak caught fire. husband extracted the burning steak from the of dropped it on the floor, and burned into the new a complete impression of the broiler rack.

Then there was the time the electrician wa wiring the dining room. He broke through the ce (the only perfect one we had in the house) showered the table with plaster. And when I fin varnishing the library floor, our two mother cat their ten kittens walked calmly across it, lea hundreds of pawprints. Not until long after

damage is repaired do yo the humor in such incid

This is our fourth remote —and our most successful lotment of time, energy, money to date. We com do-it-ourselves labor with fessional help, and found best solution. To duplicat 1,800 square feet of living in a newly-built house in s surroundings would have us \$15,000 more than our ent investment.


Our house, when we for was a dull, dirty brown s entangled with grape ivy. a good foundation and basic lines, but needed a lifting inside and out. We went through it

top to bottom with a not PLEASE TURN THI





### businessmen at work



These men are tending to business. Very much so!

They are taking a quick "refresher course" on property protection—learning how insurance has changed, and how to get the most benefit from modern business insurance.

You or your businessmen's group can arrange for such an up-to-date presentation through the agent or broker of The Home Insurance Company. He knows all the policies and how to make them serve your needs best.

Naturally, he sells quality insurance. Every good businessman knows you get what you pay for—and you get most value when you buy the best. That's especially true of insurance, whether it's on your business, your home, your car or anything else you own.

Why not talk to your Home Insurance man soon? You'll find it's time well spent.



Home Office: 59 Maiden Lane, New York 8, N. Y. FIRE • AUTOMOBILE • MARINE The Home Indemnity Company, an affiliate, writes Casualty Insurance, Fidelity and Surety Bonds

A stock company represented by over 40,000 independent local agents and brokers

devoting a page to each room and writing down what had to be done, what should be done, and what we would especially like to do. With our homemade rough estimates we settled on a two-year plan, based on regular monthly expense, at the end of which time the property would be finished inside and out. We invariably spent far more money than we had planned and often had to cancel out one plan in favor of a cheaper solution, or eliminate it entirely.


When you look at a house with an idea of remodeling it, you should have a fairly good idea of what

it lacks in plumbing, wiring, general repairs, and decorating. Essentials have to be taken care of first, and the decorative touches can be added later. Since the essentials of living are food, sleep, and cleanliness, our first project was the kitchen (the most expensive undertaking), then the laundry. Next was our bedroom, simply because we were tired of half-off wallpaper. No structural changes there—just paint, paper, and energy.



Having shied away from the large living room as long as possi-

ble, we took a deep breath and started work again. The oak woodwork was heavily varnished, giving a dark, oppressive tone to the entire downstairs, so we decided to strip off all the old varnish, then bleach and lime the woodwork. The four French doors (15 panes of glass each) were a nightmare to redo, but the result of this two-month project is absolutely beautiful, and marvelous to keep clean.



Next we washed, sanded, patched, and painted the ceiling. The carpenter covered the miserable fireplace with grooved pine boards running the width of the room, and added a chair rail. We replaced the brick hearth with flagstone, had the staircase altered, and replaced the large old radiators with low ones.

The dining room was next-more oak woodwork! Then, the side porch had to be removed and the door replaced by a window. We had the inside plastered up, but nailed metal lath on the exterior ourselves and covered it with stucco. The sunroom we

> turned into a studio. In it were eight windows and a pair of French doors-all oak. We cleaned off one item each week end.

> By this time, Barry-our 13year-old realist who wants to be a nuclear physicist and has no aesthetic appreciation for fixing up "a broken-down barn of a house"had stated that when he marries he will buy a brand-new ranch house, fill it with modern furniture, and live there all his life. Greg, at 10, has a different opinion. Artistically inclined, he thinks it is wonderful

to take "an old wreck of a place and turn it into something really beautiful."

Tiling the kitchen walls was a messy job but not difficult, so I decided to do the bottom half of the lavatory. Then I tiled the second-floor bath. Since the room was large enough to hold a linen closet (leaving the original linen closet for my clothes, the bedroom closet for PLEASE TURN THE PAGE





### Here's a major improvement in home insulation ...



### New Johns-Manville Spintex

made by a revolutionary spinning process which produces finer mineral fibersgives you greater home comfort



Learn how you can have your present home pneumatically insulated with new J-M Spintex in "nodulated" form. It is scientifically blown into inaccessible attic spaces and sidewalls. Check coupon.

Address

HERE's the insulation that gives you increased efficiency, and the secret is in the fiber itself. These finer mineral fibers create more tiny dead air spaces per cubic inch. It is these dead air spaces and the thickness of the insulation that count!

Spintex comes in batts and blankets for new homes or the accessible attic spaces of existing homes. It's easy to install, holds its factory-made thickness and rigidity. See your Johns-Manville dealer now. He'll show you how Spintex can save you up to 30¢ on every heating dollar, keep your home up to 15° cooler on hottest summer days.

Johns-Manville

State

Write Johns-Manville, Dept. AH-8, Box 60, N.Y. 16, N.Y.

Please send me free Spintex booklets. I want to learn about Batts and Blankets Blowing Method City.

Mail coupon!

"Now you'll have <u>even</u> heat with this Penn Thermostat"

## Get ready now for winter comfort

What a difference it makes in your family's health and comfort when your home is *evenly* heated! Today, it's unnecessary to suffer "hot-n-cold" living when constant, even warmth is so easy to get.

A new Penn thermostat, with your old or new heating system, will provide the accurate control necessary for even heat. With its keen "weather sense" it automatically anticipates room temperature changes ... keeps the heat within  $\frac{1}{2}$  degree of the level you've selected.

Tell your heating dealer you want a Penn thermostat. It costs no more than other controls yet Penn gives you dependable heating comfort!






Penn controls are the choice of leading manufacturers FOR HEATING, REFRIGERATION, AIR CONDITIONING, PUMPS, AIR COMPRESSORS, ENGINES, GAS APPLIANCES



my husband's) the carpenter obliged. Plumbers replaced the old fixtures, and I papered, painted the ceiling and woodwork, and tiled the floor.

It was now painting weather and we were anxious to do over the hideous front porch. A carpenter pulled down everything but the roof, dug footings, had concrete slab and steps poured, and put up square posts to support the roof. Walls, finished with weatherboard and painted white, provide contrast to so much stucco. The rest of the house is now a Colonial yellow with white trim and bottlegreen shutters. A few new evergreens complete the picture of our new home at the old address!

P.S. We regret that our cat, Taffy, does not appear in any of the pictures. He hasn't been in print since I inadvertently laundered him in my automatic washer a couple of years ago! THE END



How to get more living space and window beauty, too!

## Andersen Windowalls



AFTER REMODELING



Get extra living space with a touch of glamour ... and extra months of pleasure from your porch, by enclosing it with Andersen WINDOWALLS. They admit all the sunshine and fresh air you want on a porch. Yet WINDOWALLS close tight forming a barrier against cold, wind and rain. This gives you an all-weather porch that's a usable family room most months of the year.

Get extra bedrooms, snug and comfortable, by remodeling your attic with the help of Andersen WINDOWALLS. Whether you're thinking of bedrooms for the youngsters, or a suite for yourself, WINDOWALLS bring their own special window beauty to the job. They assure you plenty of light and full ventilation, plus the weathertight protection that means year 'round comfort.



Mail for free remodeling ideas Andersen Corporation, Bayport, Minn.	AH-86
Send me your free 20-page booklet of re pictures and ideas.	modeling
<i>Please check:</i> $\begin{cases} \Box & I \text{ plan to remodel} \\ \Box & I \text{ plan to build} \end{cases}$	
Name	
Address	
CityZone	State



### "If I designed home interiors, I'd include MODERNFOLD folding walls to divide the larger rooms for privacy"

THEY provide extra rooms without costly extra space. They'll divide bedrooms; give you convenient floor-toceiling openings for closets; close off recreation room from workshop; add a dressing room to your bath. Their all-steel interior framework guides them back and forth with a smooth, balanced action; no floor track needed. They'll outlast solid walls. They're easy to wash wit soap and water. Custom made in any size, with a wid choice of textures and colors. They can even have curve overhead tracks for attractive and unusual interiors

Want more suggestions? Mail that handy coupon on the next page, today.





Presto-an extra room when you want it!

And how often you do wish you had an extra room for entertaining—or the convenience of an extra bedroom. Now it's really possible within the space you have. See in the picture above how a MODERNFOLD dividing wall makes *two* bedrooms out of one. It's a wonderful idea for dividing open spaces, too ...separating kitchen and dining areas, for example.

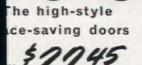


mple to separate workshop from recreation room

And by adding a MODERNFOLD floor-to-ceiling closet opening, you have ample storage space. Like more ideas? There's a MODERNFOLD way to solve every interior space problem, startng with standard size folding doors from as low as \$22.45. They're sold through leading lumber dealers, department stores and decorating shops. Or look in classified directory under 'Doors''. And by all means send in the coupon below.

Send today for big "51 Ideas" booklet in full color-25¢. Use coupon.

### nodernfold



able anywhere in the . and 60 foreign countries



\_\_\_\_\_

ZONE\_\_\_STATE\_\_\_\_



### HOUSES: CUSSED AND DISCUSSED

#### EDITH RAMSAY

Hark, hark—the women! And who better than the distaff side to tell the builders, designers, and architects what kind of homes we need? Who better to say just what is wrong with the homes being built for our fast-increasing families?

It all started back last winter, when women were asked to write to Albert M. Cole, administrator of the Housing and Home Finance Agency, stating their ideas on what the modern house should be like. Miss Annabelle Heath, the assistant administrator, latched onto the more than 4,000 letters that came in. In April, she assembled over 100 of the letter writers, from all over the nation, in Washington, D.C. These women formed the first Women's Congress on Housing—and a vociferous three-day conference it was. It just tickled my heart and filled me with pride to see how earnest and alert these women were—how much this cross-section of homemakers knew about the homes they were living in and the homes they'd really *like* to have. No dream stuff here, but a real down-toearth exchange of hopes and ideas. And it all centered about their families and their homes—the very backbone of our nation.

The housewife delegates split up into ten groups, each with an experienced discussion leader. Nine of the groups were formed on a geographical basis. The tenth included women from all parts of the country, in an attempt to discover problems common to the nation as a whole. Each group discussed, point by point, every room in the house and the exterior, too. An architect and a secretary sat in on each discussion.

The result of this conference? Really constructive ideas for the men who build the homes for the women of this country to "run." In two days of "cussing and discussing," these women talked about houses that could be made into homes. Over and over again, they emphasized life within the home.

They want homes built from the inside out. They don't care a whit for pretty exteriors that hide dreadful interiors. They want the "mostest for the leastest" to accommodate the whole family and any later additions to the family. They'd rather have more space and do without certain optional features until they can afford to add them later. CONTINUED ON PAGE I19 MY DAD CAN BUILD ANYTHING -HE'S GOT A SHOPSMITH!





MAGNA POWER TOOL CORPORATION America's Finest Power Tools

No wonder almost every man wants SHOPSMITH.® There's just no limit to the number of things you can make, for the whole family, when you own SHOPSMITH. You can build cabinets, furniture; turn salad bowls; even do major remodeling jobs, easily and with professional results!

SHOPSMITH is the revolutionary home power workshop in one unit. It requires no more room than a bicycle, yet it gives you all the five major power tools you need: saw, disc sander, lathe, vertical and horizontal drills. SHOPSMITH comes with a built-in <sup>3</sup>/<sub>4</sub> hp motor. See SHOPSMITH demonstrated at leading hardware and department stores, or at any Montgomery Ward store.

### ONLY SHOPSMITH LETS YOU COMPLETE THE JOB!



**SAWING** -9" Saw; big tilting table, 48" blade to fence. Speed-Dial control for power molding, cross-cutting, ripping, dadoing.

-Lathe with 16%"

swing; 34" between centers. Tool rest slides parallel to work.

Exclusive taper turning



SANDING —12" Disc Sander. Exclusive quill feed for duplicate sanding. Built-in jigs. Quickchange discs! DRILLING — Vertical Drill, to center of 16½" circle. Only your SHOPSMITH also has Horizontal Drill, unlimited capacity!

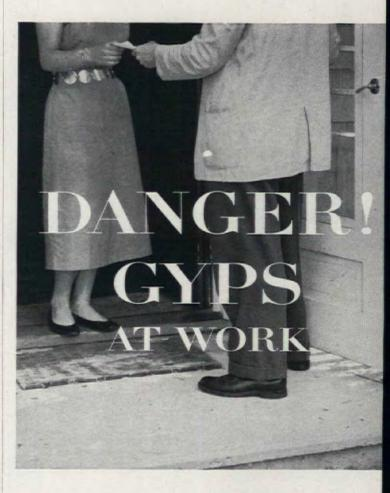


SPEED-DIAL -- Instant selection of correct tool-speeds. Ing Exclusive Power-Shift from 700 bel rpm to 5200 rpm1 SH

**POWER-MOUNT**—for attaching jointer, band saw, jigsaw, belt sander and sprayer. Another SHOPSMITH exclusive!

YOU CAN OWN SHOPSMITH FOR AS LITTLE AS \$3 A WEEK





R emodeling can be the greatest thing that ever happened to your house. It can also be the worst. It all depends on how you approach it.

How can you avoid the pitfalls of remodeling? By knowing the people you deal with. And don't take anything for granted. If you want to avoid fights, lawsuits, financial loss and even damage to your home, follow these rules when you remodel or repair your house.

Here's how to avoid some of the common traps that catch unwary remodelers:

Hire a contractor who is recognized for his reliability. If you don't know him yourself, check with someone you know who does. If no one seems to know him, consult your Chamber of Commerce or your bank. Watch out for the itinerant roofer, furnace repairman, and other fast talkers who offer to make a free inspection of your house. They almost always find something wrong with it (even if there isn't anything wrong), and then often do a poor job at exorbitant cost.

Get bids from several contractors. Don't automatically accept the lowest. Make sure that all estimates are based on the same specifications.

Get a *signed contract* with your contractor and architect. No matter how honest and upright your contractor may be, you can have differences of opinion. A contract helps you to avoid problems which might arise and to iron out those which do.

Read all contracts and guarantees before you sign on the dotted line. Read the fine print, too. And keep your copy of the document.

Remember that you are not protected against a dishonest contractor just because you have an FHA Title I remodeling loan. Neither FHA nor the bank that makes your loan inspects your job or guarantees the materials and workmanship that go into it.

Find out exactly what work your project entails. You can avoid misunderstandings and disappointments if you determine beforehand what the contractor should do and what he actually will do. For example, installation of a new plumbing system usually requires knocking holes in the walls; but if you expect the plumber to fill the holes, you're mistaken. That's a plasterer's job, and it's up to you to hire him as well as the CONTINUED ON PAGE 107



### Rid your Basement of The PAMPNESS DEMON!

### end for this FREE booklet today!

s, the Kelvinator Dehumidifier drive out the Dampness mon! And with him go the aty pipes, the mildewed cloth-, warping floors, rusty tools . and musty odors! Damp, k areas become dry and comable. Wonderfully efficient, vinator Dehumidifiers remove to 3 gallons of water from nid basement air in just 24 rs-costs but a few pennies a to operate! Send for your E Kelvinator book-How to t Dampness Damage.



state.

### IS THE YEAR TO FIX



id you know that 5 million of the 45 million homes in the United States are slums? They are.

They're lost buildings that must be torn down and replaced. Another 20 million homes are deteriorating fast and must be repaired soon. To stem this tide of housing decay, The American Council to Improve Our Neighborhoods (ACTION) has been formed. ACTION is a nation-wide effort to improve housing. Its sister organization, Operation Home Improvement, is putting part of this national policy into a workable program. You have seen the OHI seal in past issues of the AMERICAN HOME, on TV, in hardware and paint stores, in lumber yards. It symbolizes the program sponsored by the government and the building industry to improve our homes.

While everyone would like to have a new house with plenty of room, new equipment, and a beautiful view, we realize this isn't always possible. But we can't all just sit and wait for our dream house to materialize while our neighborhood crumbles around us.

Millions of American homes, in basically sound condition, are-for the want of a coat of paint or some minor carpentry-changing into nearslum areas.

Operation Home Improvement is meant to inspire remodeling. And who are the people who make up OHI? They're the home-products manufacturers and dealers, the Chambers of Commerce, banks, builders, magazines. Everyone who wants a better American home.

Whom will OHI help? Everyone. You as a homeowner will find money. materials, and service more readily available. The manufacturer, contractor, dealer, retailer, and lender will find more customers.

Why? Just about everyone is deciding it's time to build a better America-starting at home.



American Council To Improve Our Neighborhoods

### ATerrific Bargain !... TO PROVE HOW EASY IT IS TO MAKE

**BIG MONEY JUST SHOWING THESE DOEHLA CARDS** 



### his GIA \$275 Assortment of Christmas and All Occasion Greeting Cards

YOURS TO KEEP FOR

You get 112 items in this big tems in this big box — a sheer joy to have on hand, ready to hand,

Christmas Christmas Birthdays "Get Well" Thank You Sympathy Anniversaries New Babies Gift Cards Toycards, etc.

**112 PIECES** Selling

Regularly for \$275

#### Make \$50 to \$250 or More in Your Spare Time—Without Any Experience!

IMAGINE! This giant box of Christmas and All Occasion greeting cards (a big value at its regular price of \$2.75)-YOURS FOR ONLY 25¢! We make this amazing Demonstration Offer because we want you to see for yourself how easy and pleasant it is to turn your spare time into spare dollars with the wonderful Doehla "Extra Money" Plan. No experience needed.

WITH your giant box of cards we will send you samples of our newest and most popular Christmas Card assortments on approval. Just show these beautiful, unusual cards to your

friends and neighbors. If they don't snap up these bargains, send them back at our expenseand pay nothing! Mail coupon now with ONLY 25¢ for your big \$2.75 box of cards-which is yours to keep whether or

IF YOUR CHURCH

or club wants a quick easy way to raise funds all year 'round-write, giving your name, name and address of organ-ization, and name of person in charge of fund-raising.

Name

City..

Address

THIS COUPON WORTH \$2.50

HARRY DOEHLA and ASSOCIATES, Studio A18 (Address any one of these three offices) Send GIANT 82:75 assortment of Christimas and All Occasion Cardis (112 pieces). I enclose 25c as payment in full. Also send samples of your newest, most popular Christimas Card assortiments on approval; full details of Doehla "Extra Money" Plan.

Zone.....State.

- 200 - 200 - 200 - 200 - 200 - 200

Check here for FUND-RAISING Plan for Church

not you do anything about the Doehla "Extra Money" Plan. Harry Doehla and Associates, Studio A18, Nashua, N. H., or St. Louis 1, Mo., or Palo Alto, Calif.

(Please Print Clearly)

One of These Nation-Wide Associates Will Give You Prompt Service in Your Area:

Boulevard Art Publishers Chicago 4, Ill. Iva E. Brundage & Sons Detroit 4, Mich. Capitol Card Co., Inc. New Orleans 12, La. Columbia Card Co., Ltd. ] Dallas, Texas Harry Doehla Co. Nashua, N. H. & PaloAlto, Cal. Greetings Unlimited St. Paul & Minneapolis, Minn.

Hye-Quality Card Co., Inc. Kansas City 6, Mo. Imperial Greeting Card Co. Los Angeles 12, Cal. The Keelin Press Atlanta 8 Ga

Midwest Card Co. St. Louis 1. Mo. Western States Card Co. Denver 4, Colo.

Widener Greetings Co. Phila, 7, Pa, & Trentons, N. J.



### SHEETS, TOASTERS, TOWELS, MIXERS, etc. GIVEN TO YOU-FREE!

Take your choice of hundreds of nationally ad-Take your choice of hundreds of harbitally ac-vertised products: Cannon Sheets and Towels, Dormeyer Mixers, Toastmaster Toasters, Bates Bedspreads, Westinghouse Vacuum Cleaners — curtains, wearing apparel, silverware, furniture, watches, cameras — yours without cost! You here a cast for a sputhing watches, cameras — yours without cost! You don't pay a cent for anything.

#### Send for FREE Color Catalog



You can have any of the fine merchandise shown in our beautiful, big Catalog: \$50.00 -\$100.00 work-or more beautiful, big Catalog: \$50.00 -\$100.00 worth—or more— simply by being Secretary of a Popular Club you help your friends form. It's fun! Thou-sands are refurnishing and re-decorating their homes this new, easy way — without spending any money. You can, too!

Nothing to Buy - Nothing to Sell!

Mail the coupon or write for the Free 276-Page Full Color Catalog and select the merchandise you want. See how easily you can get it without a penny of cost. No obligation—write today.

### \_\_\_\_ Popular Club Plan, Dept. J901, Lynbrock, New York Please send me FREE CATALOG of nation-ally advertised merchandise and tell me how I may get anything I want without cost. Name Address..... City......Zone....State..... \_\_\_\_ a fascinating collection of **OVER 2000** SEND 25C H ERICAN REPRODUCTIONS DIRECT-BY-MAIL at prices even Ben Franklin would have approved Colonid Pine Furniture - Breided Rug -Colonid Pine Furniture - Breided Rug -Early Colored Glass - Hand Blown Bottles Pewter - China - Early Thumb Latches -Hi, and Strop Hinges - Outdoor Colonid Landerns - Sconces - Hanging Lamps -Chandeliers - Wochbrynnes - Cupole -Chandeliers - Wochbrynnes - Cupole -Chandeliers - Wochbrynnes - Cupole -Sholves - Trives - Conde Holders -Sholves - Trives - Conde Holders -Sholves - Trives - Hools - And every-hing else you sver heard of Old Guilford Forge ilford, Conn. an Reproductio 88 Broad Street, Guilfor remost in Early American 1 JIL Fo \* \* \* fun to finish + AMERICAN EAGLE QUILT: percale quil piece fits. old, or pink rrow's heirld Eagle a Finishe Susan Smith sville 13, III



Blvd., Anaheim, Calif. © Walt Disney Productions

I LOVE MY DIXON

THE AMERICAN OME Market

POLLY NEVER PUT A KETTLE ON as pretty as this one. Look at the shape it's in-beautiful. Easy as boiling water to care for, that's bright, highly-polished aluminum. Bound to get happily steamed up in the best kitchens where it will never, no never, be put away. Handle is insulated. 3 qt. size, \$6.95; 2 qt., \$5.95. Add 35¢ post. Hathore House, Dept. HD, 210 E. 34th St., N.Y.C. 16.



TO LAY AT YOUR FEET. A gay, nubby cotton chenille rug has popular trivet designs to echo a collection of them you may have on the wall. Fringed at both ends and reversible, choose pink and charcoal combination, or red and white. Just 36 x 22' and washable. Perfect for kitchen, bedroom, or just inside the door. \$3.95 plus 35¢ post. Helen Gallagher, 413-AH Fulton St., Peoria, Illinois.

TEPEE

happy

PLASTIC







18



Welcome to the Market Placel Merchandise, except personalized items, may be returned within seven days for a refund of the full price. Most of the firms mentioned in the Market Place prefer not to handle C.O.D.'s.

HELEN DE MOTTE



LOOKING LIKE LACQUER and trimmed with big, beautiful gold Japanese characters, this set of four shiny, black, air-tight tins makes the best looking group of canisters a kitchen could hope for. Ranging from 5" to 734" tall, they are also smart enough to take into the living room full of salted nuts or crisp crackers. The set, \$5.95 ppd. Ward Phillips, Carpentersville 5, Illinois.



add d here

6

Dept. AH-10, 507 5th Ave., New York 17, N. Y.

GAUGE

EGift Ca

can't be

postpoid

LOG New England General Store

OWN COMFORTS

beat for \$ 00

WILL HAMMOND'S

2 Plain Street, Millis, Mass.

**RE-COVERED** 

Will a Co.

R AL

you

for REE RAL

utifully

300

HARVEST TABLE with square, tapered Pembroke legs is an authentic Colonial reproduction which has come a long way from its original use in the "second kitchen." Of birch with hand-rubbed finish in antique maple, light or dark pine. It's 40" wide with leaves up, 22" with them dropped. 6-ft. length \$75; 5-ft., \$70. Exp. coll. Templeton Craftsmen. Dept. AH, Templeton, Mass.

your

WROUGHT IRON "official" Family WITCH PLATES Bulletin Board \$795 2 plus 25c shipping 3 Use this handy blackboard for grocery lists, date reminders, phone numbers and "things to do." It's a full 17" by 1142", decorated in the true Pennsylvania Dutch designs that lend such a happy note to kitchen decor. Has a decorated wooden bowl ideal for pen-cils, note pads, etc. ... or line with foil and use it as a planter. Extra! Comes with 2" "magnet block" that holds paper notes! Order now (4)

Order now . . . Satisfaction Guaranteed or Money Back Write for FREE Catalog FOSTER HOUSE 430-K8 S. Jefferson St., Peoria, Illinois





ALDEN COMFORT MILLS-AH Box 6070 Dallas, Texas





PERFECT BEDSIDE MANNER. A sweet addition to a bedroom-the Bradford Bedside Table, but it's also a wonderful end table next to a sofa. 28" high and 24" wide, put a lamp on top, a row of books and a radio beneath, and there's still more space behind those shuttered doors. Of hand-rubbed solid pine. \$56.95 exp. collect. Old Guilford Forge. 76-AH Broad St., Guilford, Conn.



CILT-EDGED STOCK for the kitchen. This wonderful nest of heavy earthenware bowls is splashed all over the outside with a leaf and flower pattern in sparkling "Willow Blue." Dressed up with gold edges, they are as perfect for mixing up a cake as serving a fruit compote. Largest is 9" across, smallest, 5" Set of 5, \$6.50 ppd. Seth & Jed. Dept. A, New Marlborough, Mass.



SOFT SOAP YOUR BATHROOM with bright, gay golden accessories in a daisy design. We didn't even look at the price tag the first time we saw these-thinking they'd be too expensive. When we did, it was a happy surprise. Brass-plated tissue holder or matching 6" shelf with removable white tile are \$1.95 each. Add 25¢ postage. The Added Touch, Dept. AH, Wynnewood, Pennsylvania.



#### CHINESE SCROLL WALL HANGINGS

WALL INAUATINGS Cantured with all the delicate artistry of the Far East, the "Butterflies in Flight" by Isya Sue are hand printed on milk-white parchment. Butterflies glow with radiant color. 91/2" x 24", they're lovely pieces to pair up on a wall, over a lamp, buffet, in the den, etc. Framed top and bottom. Each \$2,00. Set of 2, each different, \$3,95 ppd. Satisfaction guaranteed or money refunded immediately.

H. K. Marvin, 4917 Viro Rd., La Canada, Calif.

#### corate with FISHNET





itear Plastic. Dust, dirt quidscan't pass througi he non-porous super-lear plastic. 'Your cov-rs fit perfectly and keep he upholstery spotless' ays Mrs. Hart. Get FREM styles and sizes inof 150 easy-to-order styles and sizes in Bumper models, Write. E OF SCHILLER Dept. AH-10, Chicago 6, III





### Stop Dog And Cat Damage \_\_\$1

DOG WICKS are the perfect solution for repelling pets. One sniff and away they'll run! Hang this chemical Wick on shrub or branch and rest easy for the whole season. Safe, harmless to animals. Use inside or out — protects lawns, garbage pails, flowers, furni-ture. Trains your pets and neighbor's dogs. Guaranteed to do the job or your money back! Pack of 20 for \$1, postage paid. Order DOG WICKS direct by mail from Sunset House, 436 Sunset Build-ing, Hollywood 46, California.

### Longer Finger Nails **Now Yours in Just Minutes With** This New Liquid Nail Discovery!



**BEFORE!** 

NOT A FALSE NAIL but a "treatment" that builds out your short or broken nails

fast!

SO EASY! Apply in minutes



Nails short, always breaking, tearing?

#### **Not Artificial Nails!**

**INOT ATTITICICII INCLUS:** New and so different—not a false nail that glues! Not a polishi lt's an amazing plastic liquid that you brush on. Dries quickly to a smooth clear ap-pearance. Virtually becomes part of your nail. Can't crack or break. You can do heavy housework, type, wash dishes and clothing. You can drive, work in the garden, play tennis, etc. All this without damaging your nails. You can build your nails to any length or shape desired. LiQUID NALL prac-tically becomes part of your nails. It actually GROWS OUT with them!

#### You Need Not Be Ashamed of Your Hands

OT TOUT HEARDS No longer need you be embarrassed in public by homely, unsightly hands, LIQUID NAIL corrects badly formed nails and it evens larged edges with only ONE home treatment. The same type treatment at your beauty salon would cost up to \$15,00. With LIQUID NAIL the cost to you is only pennies! It's so EASY! It's so QUICK: It's FUN to do! Right before your eyes, in mere minutes, LIQUID NAIL gives your fingers a tapering length and slenderness that adds exgul-site beauty and elegance to your hands.

#### JUST BRUSH ON!

Nothing could be simpler ... mix in cup, then brush on and let it harden. Makes your nails look real, feel real. No artificial or exaggerated appear-ance such as false nails give. And it lasts and lasts. No need for daily touch-ups.

### REGULAR \$2.98 KIT

REGULAR \$2.98 Kit YOURS FOR ONLY \$1 A LiQUID NAIL BUILDING trainent in a beauty salon can cost you all the way up to \$15.00. It not only costs more but puts you to a lot of fuss and bother. Now you can obtain a COMPLETE KIT—exactly the same as sold all over America at 2.98—for the deep-cut price of only \$1; puts 10 cents tax, Yea, this is exactly the same formula advertised in loading magazines, on radio and elevition for 2.98. Imagine it—the COMPLETE KIT, including null forms, the nail building liquid, easy illustrated directions, applicator brush,



Nail hardens guickly. Slip off form—it's ready to trim and polish. Looks real— SO NATURAL!

AFTER!

etc.—all this for only one dollar! Why pay more? LIQUID NAIL is not available in drug stores at this cut price. You must use the special coupon, No more than two sold by mail! This offer may be withdrawn at any time. Therefore, rush your cou-pon to ensure yours!

#### Accept Our Free Trial Offer

Accept Our Free Indi Oner Tou don't lisk a cent when you try LiQUID NAIL --it's sent to you on a guaranteed MONEY BACK basis. You try il--you test it--then if it doesn't give you long, tapering, beautiful looking mails, just return the balance of the formula in 10 days and your dollar plus tax comes right back -- no questions on this NO-RISK free home trial. It may be months before enough LiQUID NAIL will be available in all drug stores at the regular price of 2.98. Meantime, get yours NOW--direct--and save almost two dollars! Send only 1.00 plus lbe tax with coupon for PROMPT delivery right up to your door. Rush now to:

### PARISIAN BAZAAR

585 Water St., Dept. 195-H-77 New York 2, N. Y.

Pc 58	5 Water St., New York 2, N. Y.
RU at Da Ap bei	SH-complete \$2.98 LIQUID NATL Kits reduced price of \$1.00 plus 10c tax for 10- y Home Trial! Include Liquid Nail Forms, plicator Brush, etc. It must give me long autiful nails or I will return unused portion immediate refund.
	Send 1 Kit-\$1.10 enclosed Send 2 Kits-\$2.20 enclosed. (Limit 2)
Na	me
Ad	dress
Tov	vnState.,





COLOR SPECTACULAR. Now Day-n-Night name signs have burst into color. Baked enamel backgrounds are Barn Red, Kelly Green, Royal Blue, Antique Copper, Charcoal Gray, or Cinnamon Brown with white reflecting letters. Name is above, underneath, house number. About 20 x 20" with aluminum frame. \$5.95 ppd. Spear Engineering, 378 Spear Bldg., Colorado Springs, Colorado.




RECORD KEEPING MADE EASY. A cabinet has a drawer for 7" phonograph records, space beneath with removable dividers for others, is 161/2 x 221/2 x 28" high, with brass hardware. Knotty pine unfinished, \$29.95; with antiqued pine finish, \$32.95. Tupelo (hardwood) unfinished, \$32.95; with maple, mahogany, or walnut finish, \$35.95. Exp. Collect. Jeff Elliot, Dept. AH-4, Statesville, N.C.



LOOK UNDER THE BED for extra storage space. Stow-A-Way bed drawer of sturdy metal provides a dust-free spot for extra blankets. linens, toys, or clothing. It clamps onto rails of any wood or metal bed frame (single or double). Regular size (30 x 24 x 5"), \$12.95; King size, (36 x 30 x 5"), \$16.95. Add 75¢ delivery, Elron Products, 225A West Erie Street, Chicago 10, Illinois.





0

STAY DRY\* PANTIES

Keep your child safe from the psychological disturbances caused by wet beds. Give your child the security of waking up in a dry bed. This patented all-in-one panty is day and night protection—safeguards against wet clothes and bedding.

STAYDRY Panties are comfortable and form fitting - without

pins or buttons to cause discomfort — may be worn invisibly under clothes. They contain highly absorbent material with

tested waterproof outer covering of fine, non-toxic, soft plastic. Washable—may even be boiled and bleached.

Just see how many of these practical, simple-to-do AMERICAN HOME Patterns will help you when you set out to remodel your house!



1457-25¢ Freshen tired walls with new wallpaper. This how-to pattern is easy to follow, and it tells you the professional way to do the job.

☐ 1466—25¢ For a small but effective remodel-ing job, make a few cornices.

☐ 1493—25¢ You'll find it easy to lay a new linoleum floor if you have this step-by-step pattern to guide you.

☐ 1642—50¢ Make your bathroom walls and floors gleam with the beauty of ceramic tile. Full directions.

□ 2110—\$1.00 This double fireplace wall will serve a living room on one side and a kitchen-family-dining room on the other. Construction blueprint pattern.

2009-50¢ Build a concrete patio, terrace, or garden walk with this easy pattern. □ 2015—50¢ This is a pattern for a one-car garage with a workbench and storage space for garden tools, screens, bicycles.

□ 2017—50¢ Want an at-home vacation? Build this sturdy concrete swimming pool for lots of summer fun for all.

□ 2086—50¢ While you are remodeling your kitchen, build a copper hood for your range. It is good-looking, and will help waft away unpleasant smoke and edors.

2065—\$1.00 This potting shed pattern is a real gardener's delight. It's a place where you can store all your tools and start your plants for very early bloom.

#### ORDER YOUR REMODELING PATTERNS HERE!

TO: AMERICAN HOME, P.O. Box 296, FOREST HILLS 75, N.Y.

Please send me the patterns checked above. (If living in New York City, add 3% for city sales tax)

NAME	(Please PRINT)	
STREET.		
CITY	ZONE	STATE

MERICAN HOME, AUGUST, 1956



Courtesy and resourcefulness qualify her for the job. Gaye Evans, telephone Service Representative, obtains information for a customer regarding his servic

### She Likes to Help People

A story about one of the telephone Service Representatives whose "voice has the smile" whenever there's anything you'd like to know about telephone service.

One of the nice things about the telephone business is the way it brings us close to people.

Many, many times each day—in your community and in countless communities throughout the land—we have the opportunity and the privilege of friendly contacts with those we serve. Sometimes they are by telephone. Very often they are personal visits.

Among those who have these contacts are Business Office Service Representatives like Gaye (Mrs. Robert) Evans.

"What we like people to do," says Gaye, "is to think of us as their personal representatives at the telephone company. Whenever there's any question about service or a bill or you're moving or needing more service, we're here to help in every way we can."

Gaye Evans' job takes a special type of person. One who is not only efficient but understanding as well.

Gaye qualifies in many ways. Even in her leisure hours, she finds time to help others, especially the handicapped and the needy. Another of her activities is rehearsing a 26girl choir.

Gaye sums up one of her main satisfactions this way: "It's nice to have people think of the telephone company as a place where they can always find courtesy and consideration. That's our job and we try to be good at it."

BELL TELEPHONE SYSTEM



Helping the Blind. Raising money to provide "Guide Dogs for the Blind" has been one of Mrs. Evans' activities in the Venture Club—an organization of Oakland (Calif.) business women.





### Psychoanalyze Your House!?!

True, you can't make it lie on a couchbut don't let that stop you from making a very sane evaluation of the pro's and con's of the whole situation before you leap into remodeling



hen is a house worth remodeling, and how much should you spend on it? Actually, these questions have many answers. And the answers depend not only on the house and your way of life, but also on the neighborhood.

In the following section, we show you two houses that have been remodeled extensively. In many ways, these houses differed. For instance, one was fairly big, and the other a mere bungalow. But one of the points they had in common was that each was considered worth remodeling. As you read the why's and how's, and see the results of these remodelings, you will learn a great deal that will help you decide whether any house you might have in mind is a good choice for remodeling.

· The first house we show is in East Cleveland, Ohio, and was remodeled by this magazine as part of "Operation Demonstrate"-a venture to stimulate home improvements, and keyed to the aims of the American Council To Improve Our Neighborhoods (ACTION).

The house is about 50 years old, and stands on a block some distance from downtown Cleveland. The homes around it are pretty much the same-single and two-family dwellings of the same general style and vintage.

East 133rd Street-that's the address-is a nice, quiet, residential street with some fine old trees along the sidewalks. It's the sort of street you find in almost any residential section of any city or town in this country. Any house on the block is worth remodeling. Each house can be made more attractive and comfortable as well as more efficient by spending some time and money. The great point is: How much money?

If you think of remodeling from the standpoint of comfort and appearance, you're limited only by your budget. Since

this house was remodeled as a demonstration, emphasis was primarily on comfort and appearance. But if you think about remodeling as primarily a financial investment, then other considerations arise. For example, it's an open question whether you could invest say \$6,000 in a \$14,000 house on a block of \$14,000 homes and ever sell it for a full \$20,000.

But maybe you own a house on a settled street, convenient to schools, shopping, and to your job. You have many friends in the neighborhood. You have put down your roots. Such a home is not just another piece of property; it's not to be traded or sold purely for financial gain. And how much you invest in it may be governed principally by how dear you hold it.

• The second house we show belongs to Mr. and Mrs. L. R. Parlett of Portland, Oregon. Their remodeling was even more extensive than the job we did on our house in Cleveland. For besides many interior and exterior changes, they added on 1,100 square feet of floor space. In all, they spent more than \$12,000 in remodeling a house that cost them \$7,800.

Does this sound like an unsound investment? It's not. The reason is that the Parletts' house is in an excellent part of the city, and the houses around it are valued considerably higher than what the Parletts originally paid for theirs. In fact, after the Parletts completed their \$12,000 remodeling, to make their total investment \$19,800, their home was appraised by the bank at \$32,500.

So before you remodel, remember this-no matter what you do to a house, the resale price is governed to a great degree by the houses around it. It's important to remember this unless the remodeling that you are doing is strictly for comfort and appearance.

Every day, no matter where you live, you probably see houses like this one that's in Cleveland. Chances are good that you *own* or may want to buy an old house a lot like this one.

And do you realize you can fix it up? You can remodel a dreary old house into a sparkling home. Any one of the improvements we made would be a worthwhile remodeling project by itself, so it needn't bust your budget.

Architect: J. Trevor Guy, AIA. Builder: Ed Kovac, Euclid Homes Company. Decorator: June Nelson, Home Fashions League. Landscape Architect: Maurice Cornell.

### CASE HISTORY

Here's a house we've remodeled to help you decide how to

## Spend Your Remodeling Dollar Wisely

W hat's it really like to shop for an old house and then remodel it? We have the facts first-hand because we put ourselves in the shoes of a reader with this problem. Here is the house we found, and the way we remodeled it inside and out.

The house we chose is typical of those you might find in almost any city or town across the nation. And the completed remodeling is a showcase of ideas from which you can choose as little or as much as you like, according to your needs, your taste, and your budget.

Even if you decide to duplicate the complete

remodeling—which has few major, costly changes—the results could be worth far more than you invest, depending on the neighborhood. ("Psychoanalyze Your House," page 25, "Check List for Remodelers," page 97.)

Improvements to the exterior of the house were high on the list. The structure looked far too high for its width. We overcame this by building a masonry entry terrace to replace the old porch, and by painting the upper portion of the house a darker color than the lower section. New light-colored asphalt shingles were applied over the old. And then, to produce an

#### **HUBBARD H. COBB**

attractive and balanced façade, and to brin better natural light and ventilation to th living room and bedrooms, new windows wer installed.

Around back, the tiny porch was removed and an unnecessary back kitchen door was replaced by a window. And at the rear of the dir ing area, a large sliding glass door was installe to open onto the back terrace. On the secon floor, another window was installed in the bath room to balance with the existing window.

Inside the house, of course, were many other remodeling PLEASE TURN THE PAG



Here's the Cleveland house remodeled. How excitingly different the exterior looks!

And there are improvements you can't see here. The old heating system was replaced. Additional wiring was installed. For greater summer comfort, the house was insulated and attic fan added.



See "Where Credit Is Due," page 120




The old separate dining room, off the living room, didn't use space to best advantage. This was because there was room in the kitchen for all but formal meals; dining room was dark and dreary because of decor and because windows faced next house.



We installed large sliding glass-door unit at rear of dining area to provide ample natural lighting. This door opens onto rear terrace suitable for dining. Hardwood floor in dining area gives this area a feeling of separation from the living room.



This was old partition between the living room and the dining area. Because of fireplace on adjacent wall and the small size of living room, this was only wall long enough for a sofa. Same view as at left, but now the fireplace and chimney have been removed and the plaster ripped off the partition. Below is how this area looks remodeled. You'd hardly recognize it now!







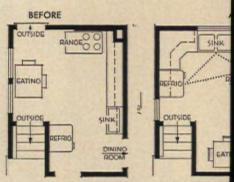
See how change in plumbing and window pl pulls whole kitchen together as one unit. Sin window, receives plenty of outside light. And overhead spotlighting really shines. Mixing a left of sink; cooking and serving area is

possibilities. On the first floor of our C house, the major problem was to make the of a minimum amount of usable space. The plan was far from ideal for today's living.

As you stepped through the front door, tered a small, dark, and useless entry hall clear back to the kitchen. To your right, as tered the house, was the living room, a mere r  $r_2$  feet. At the rear of the living room was the room, and to the left of this was the kitcher

Nowhere on the first floor was there a clo in the living room, no real space was avai furniture because the space was cut up awkw windows and a gas-burning fireplace.

To begin with, we removed the wall bet entry hall and the living room. While thi added only a few extra feet of width to t room, it gave the illusion of a much greater Then, at the foot of the PLEASE TURN T





Eating area, perkily decorated with washa paper, replaces old section where door and tor held forth. It is near serving center a also provides pleasant view to dining area. the wallpaper are picked up in other areas



1. IT'S REWRITING THE RECORD BOOKS! This is the V8 that broke the Pikes Peak stock car record. It's the V8 that won both the acceleration and flying mile contests for its class at Daytona Beach—and set a new 24-hour competition track record at Darlington, S. C.

4. REQUIRES LESS COOL-

ANT! Here's another measure of

efficient engine design. Chevy V8's

are cooler running, so they don't

need as much water or antifreeze.



2. BIG WINNER IN COMPETITION! In NASCAR Short Track stock car competition, Chevrolet V8's started this season by winning six of the first six events they entered—against cars of all power and price ranges! That's proof of performance that means safer, happier highway driving.



. NEEDSONLYFOURQUARTS F OIL! Most other V8's require five marts or more! Because of Chevy's oper-efficient, low-friction V8 design, bu save on every oil change.

ecision.

# You get the winning V8 in Chevrolet!


**OF THEM ALL!** 

You don't get these six advantages in any other V8 built today. And there's something else you miss out on in the others. It's the pure pleasure of bossing around a car with Chevy's rapid-fire reflexes—plus the solid feeling of stability you have at the wheel. Chevrolet is famous for its roadability and sureness of control. Want a sample? Just see your Chevrolet dealer. . . Chevrolet Division of General Motors, Detroit 2, Michigan. The Hot One's Even Hotter!




HIGHEST HORSEPOWER PER POUND! A nevrolet V8 pours out more power per pound of engine sight than any other V8 going! That not only means livelier

6. SHORTEST STROKE IN ITS FIELD...ULTRA HIGH COMPRESSION! The stroke is actually smaller than the bore in Chevrolet's oversquare V8 design. The result is a compact, sweet-running engine that covers the miles with less piston travel and less friction. Another reason for Chevy's red-hot V8 performance is ultra high compression as high as 9.25 to 1! Nobody spared the "horses" either. Horsepower ranges clear up to 225!



rformance, it's a good indication of engine efficiency and





11 3

Note colors on page 30 . . . turquoise, copper, and stainless steel! In cooking area, kitchen tools on wall and wooden spoons in jug help to save steps. Lighting under hood helps to spotlight cooking surface. Oven's at comfortable "no-bend" height!

> stairs, we built a closet, and we closed off the old door from the entry hall to the kitchen.

> In the living room, we took out the gas-burning fireplace, and the windows flanking it. At first we thought we might be able to convert this fireplace to burn wood, but it would have been an expensive undertaking. Besides, the fireplace used up valuable floor space and complicated any sensible furniture arrangement.

> Next we removed the partition between the living and dining room. This means that with the picture window at the front of the living room, and the sliding glass doors at the rear of the dining area, the whole expanse now has good natural light, and a feeling of spaciousness.

> These were all the structural changes we made on the first floor. The rest of the job of making this space into comfortable living and dining areas was accomplished through the use of suitable lighting, decorations, and furnishings.

The entire living-PLEASE TURN THE PAGE

It's yours FREE! Just rush coupon for your giant new 64 page Stark Fruit Tree and Landscape Catalog. See IN FULL COLOR on the exciting Fruit Tree and Ornamental growing miracles that on the section of the sector of the sector of the sector of the sector on the sector of the sector of the sector of the sector of the only Stark Bro's can offer you. Many varieties are brand new this year! See how you can surround your home with nature's only sector and beauty hom earliest sprint. . . . how you can grow world amous U. S. Pattented and Trade Marked Fruit Trees developed and sold ONLY by Stark. See the fabulous Stark "Dwarf" Fruit Trees that are or amental as well as productive. Every page of Full CoLOR so you can visualize every four surroundings. Rush the coupon today. Catelor Contains Landscape Planning Guide



and surroundings. Rush the coupon today. Catalog Contains Landscape Planning Guide An extra feature—FREE! An entire section shows you Favorite Landscape Varieties and easy-to-follow Guide for landscaping your home the correct and most beautiful way! This section shows exactly how and where to plant Stark Flowering Shrubs, Roses, Vines and Fruit Trees. Achieve best growing results and greatest boost to your property values. Hurry! The supply of Stark Catalogs is limited so send for yours today! Mail coupon, NOW!

Grow Giant Fruit on Stark Dwarf Fruit Trees





lovely fixtures cost as little as 38c\* a day!

BATHROOM DESIGN BY VING SMITH

### The new trend in bathrooms

Diamain

lew Trend! The urge to do something rful . . . something really different. And egan with Universal-Rundle's introduc-f bathroom fixtures in matching colors! ovely U/R bathroom is gleaming proof ou can make your bathroom the most inng, the most talked-about room in your Compact, yes, but see how the richness Verdant Green fixtures draws out the of color in the Provincial woods. The yling of the beautiful lavatory and the ing cabinet, mean you have loads of r space - st

can depen n styling an s. Continu manufactu

WORLD

of the reasons why Universal-Rundle is now enjoying its 55th year of leadership.

If you are building or remodeling, ask your plumbing contractor, builder or architect for the world's finest bathroom fixtures by Universal-Rundle! If you are buying a new home, look for them. U/R fixtures are made in six decorator colors and Arctic White.

Master Meadow Bathtub: a luxurious vit-

Send for your "Idea Book" today!

reous enameled cast iron bathtub, one-piece construction for a lifetime of use.

Como Water Closet: the latest in one-piece design . . . quiet as a whisper. Smooth flowing panel design matches other U/R fixtures.

Carlton Lavatory: a new lavatory with extrawide top and anti-splash rim for smart counter and cabinet installations. \*Plus installation

torage room, too! d on U/R fixtures for smart, id long lasting, easy-to-clean ed research, and U/R pio- tring processes, are but two	Send for your "Idea Book" today! A wonderful, colorful book-ideal for anyone planning to build or remodel. Tips from a lead- ing designer on finding a "personality" for your bathroom, color coordination, decorating, new materials and many, many more timely subjects – plus 18 full color "dream bath- rooms." Just send 10c in coin for your copy!	Planning and Decorating jon. duin. billioon.	UNIVERSAL-RUNDLE CORPORATION 376 River Rd., New Castle, Pennsylvania Enclosed is 10c in coin for my "Planning & Decorating your Dream Bathroom" idea book. NAME
S FINEST BATHROOM	FIXTURES BY		COPYRIGHT 1956 BY UNIVERSAL-RUNDLE

SAL-RUNDLE CORPORATION, NEW CASTLE, PENNSYLVANIA • Plants in Camden, N. J.; Milwaukee, Wisc.; New Castle, Pa.; Redlands, Calif.; Hondo, Texas

### One of these Honeywell thermostats is just right for you



12 111:

off for decorating

> The Honeywell Year-Round—for ideal comfort winter and summer



Golden Circle for heating, cooling. Works with outdoor thermostat for famous Electronic Moduflow comfort.



Honeywell Round, world's largest selling thermostat for heating—smart, attractive and reliable.



Clock Thermostat turns heat down at night, up at morning-automatically. Controls heating and cooling.

Honeywell Year-Round thermostat, above, governs both heating and cooling—gives you fingertip control of *either* as the weather dictates. You're assured of constant comfort winter and summer—with the added benefit of greater efficiency from your heating-cooling plant. You get a unique decorator feature, too: the outer ring snaps off for easy painting to match or blend with any wall.

The luxury of *choice* is yours when you decide on a Honeywell thermostat. Among those shown here you'll find one exactly suited to your house, your family, your way of living. Your heating or air conditioning dealer will be glad to help you make your selection.





Master bedroom in the Cleveland house has been vastly improved even though it couldn't be enlarged. Larger window makes room seem more spacious and improves the ventilation and the lighting. Walls and ceiling have fresh, pretty paper and paint, and floor is now vinyl tile.



dining area was painted a soft, clear, light green—a color picked up from the wallpaper in the kitchen dinette. This gave a feeling of unity as well as helping to give us the illusion of a much larger series of rooms. The carpet in the living area is just a shade darker than the walls, another color trick to make the room look more spacious. The sheer draperies have an off-white background and print of the same pale green with a gray-blue. The lightness of the feeling of these draperies does not detract from the over-all effect.

Recessed ceiling fixtures and a lighted valance along the picture window provide good general night light.

The furniture choice was made with an eye to scale, utility, and a contemporary feeling to go along with the mood of our remodeled house. The colors of the upholstery are medium and light beiges, with accents of black and color. The wood tones are comfortable warm browns.

The full-sized table of the old dining room was replaced with a drop-leaf design that will easily seat as many people, but takes up less than half as much space when not in use. The hardwood floor in the dining area, in addition to being easy to care for, gives a feeling of division between the dining and living areas without any structural separation to impede traffic.

So when you're after more PLEASE TURN THE PAGE



Homes from coast coast are modernizing th Youngstown Kitchens is a part of "Operation Home Improvement"

### The best place to start nproving your home is in the kitchen!

wo days, the drab, work-making en above became the colorful, workg Youngstown Kitchen you see here. c?—no. Just smart planning, with t help from a trained Youngstown ens dealer. Cost: Only \$5.95\* a

but a single structural change, the warped, old-fashioned kitchen became a bright, modern Youngs-Kitchen . . . *just like the ones you* the finest new homes. New from to ceiling—from lovely, timesaving et sink to roomy, colorful wall ets!

an do it, too . . . with no money up to 3 years to pay. Whether buying or modernizing, insist on ngstown Kitchen!

A. terms. Slightly higher West, South, and Canada. gstown-Tappan cooking top with cabinet, ventilator , and blower is optional at extra cost.



ing just the sink makes a big difference. at this DeLuxe 66" Cabinet Sink. Two big and drainboards; durable porcelain-enameled p; deluxe faucet with 5-year parts warranty; pray; and cutlery drawer. Your Youngstown ns dealer is featuring this and other models his Sink Sale now—see your dealer today!

FOR IDEA-FILLED BOOK, fill in name and address below, and send 10c oin to Youngstown Kitchens, Dept. 6, Warren, Ohio. For name of nearest er, check the Yellow Pages of your phone ; or call Western Union, Operator 25. ers in U.S. and Canada.

## From old kitchen to new for only \$595 a week



Fine baked-enamel finish is easy to clean-stays new looking!



### FOR THAT NEW HOME LOOK

CITY

Youngstown Kitchens are sold in the United States, Canada, and most parts of the world.



Rotary Corner base cabinet has shelves that turn to bring wanted items up front. All-steel cabinets won't warp, rot, swell, or absorb odors ever!

ADDRESS



Want color? These wall cabinets are in lovely Meridian Blue. Like Star White and Dawn Yellow, it costs nothing extra! © 1956 by American Badlator and Standard Sanitary Corporation

STATE

### NOW **PLUS** Built 7,2 Cushionized Furniture with built-in strength far above normal needs



**Something new** and exciting has been added to famous Kroehler Cushionized\* construction! Now it's Plus-Built! Even *more* rugged than ever before! Even *more* comfort! Furniture built with today's living in mind!

Fact is, in these days when watching TV is so much a part of the family's fun, furniture of conventional construction just can't stand the extra wear and tear. This is why Kroehler has developed Plus-Built Furniture—deliberately built to withstand the extra demands of today's family *living* in the living room! See your Kroehler dealer now! \*Reg. U. S. Pat. Off.

For lasting luxury, comfort and beauty Kroehler brings you These 9 Plus-Built Lifetime Features

"UNIT-BUILT"

FRAME

K R O E H L E

CUSHION

FORMULA

BLENDED COTTON PADDING

"AUTO-PRESS"

UPHOLSTERY

WORLD'S LARGES FURNITURE MANUFACTURER

General Offices: Chicago 11, Illinois.

"UNI-LOCK"

PLATES

ASSEMBLY

In Canada: Stratford, Ontario



space, the mere tearing down of partitions is not the whole solution. In this house, the solution also included the addition and subtraction of windows, the elimination of the fireplace, good indirect lighting. And all this was followed by the right choice of color, furniture, and fabric—plus a furniture arrangement that produced the light and airy rooms you see on pages 28 and 29.

The old kitchen in our Cleveland house actually had more than enough space, but was so badly planned that it was a monstrosity of inefficiency. THIS IS WHAT WAS WRONG:

• Four doors, placed at random, robbed kitchen of continuous wall and counter space.

• This poor placement of doors also caused traffic to wander aimlessly through the room.

• The range and cooking center were far removed from the dining room, while the sink was next to the dining room door!

• The refrigerator was right next to one door . . . and *another* door opened against it.

• Wiring was inadequate—not enough electrical outlets.

• Storage space was skimpy.

There were no planned work areas.And what did you see from the din-

CONTINUED ON PAGE 122



Recessed bathtub is equipped with shower enclosure of plastic panels to prevent splashing on floor, has thermostatic faucet to prevent scalding. Wall tile around shower was brought up to height of shower enclosure.

Before remodeling of bathroom, plumbing fixtures were arranged so they took up a maximum amount of space. Room was heated by single warm-air register in wall. Old-fashioned plumbing fixtures were unsightly and certainly difficult to clean.



### "Five years ago we bought this little cobblestone manor. We weren't exactly sure of its age. But one thing is certain. . .

### She'll never see 30 again!"

#### BERTHA PARLETT as told to CYNTHIA EYRE

We planned to stay in the little bungalow only as long as it would take us to find the right lot. Then, we kept telling ourselves, we would build the house we had planned since our marriage. In the meantime we could get along.

CASE HISTORY NO.2

The rooms in this Portland, Oregon, bungalow were small and dark. And in many places, accident rather than logic had determined the floor plan. For instance, the builder must have forgotten the bathtub, for he built the bathroom so small that he later had to make a jog outside to accommodate the tub inside! Closets were built out into the rooms, stealing precious space. The kitchen was Blue Monday in mood. Old-fashioned cupboards necessitated storing utensils on top of each other. The pan or bowl you wanted was always on the bottom!

But after a year in our bungalow, we discovered we'd taken root. We liked our neighbors, our neighborhood, and our lot. In springtime the lovely dogwoods sent forth shiny white blossoms against the dark wet foliage. The tall firs made a restful background. In short, the location was excellent.

We hadn't thought too seriously about remodeling until the day that my husband said he wanted a hobby greenhouse. We had met Roy Bennett, and liked his building PLEASE TURN THE PAGE

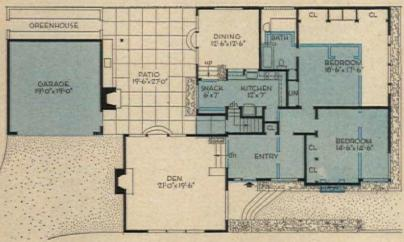


The house remodeling took six months, and for most of that time we lived right there in the basement.









ideas, so we asked him to help us build the greenhouse and storage bins. While Roy was working on the bins one day I said to him: "What do you think about remodeling the house?"

"We could take thirty years off her age."

"That's for me!" I decided right then and there.

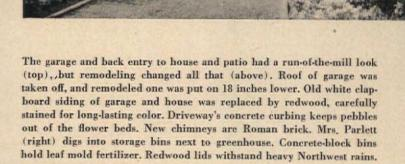
So my husband and I started our hunt through home magazines for ideas. In fact the design for our front entrance with the curved stone, and the general plan of designing the house on two levels were ideas from the AMERICAN HOME.

After the greenhouse was finished we tackled the patio, working Saturdays and Sundays. Neither of us had had any experience troweling concrete, but by nine o'clock that first night we'd had plenty! For the fireplace we chose Arizona sandstone because it is so handsome with wood tones. For decking and counter tops we used Vermont slate that does not absorb grease and dirt.

Our major remodeling started with the garage. The roof was re-PLEASE TURN THE PAGE

40







iew of patio from the dining om shows excellent relation indoor-outdoor dining areas. r. L. R. Parlett (left) and rs. Parlett discuss remodelg results with Roy Bennett.

he patio fireplace is made of rizona sandstone. Vermont ite hearth and counters are bbed with linseed oil, won't sorb grease. Door beside the eplace is to garage. Patio or is planned for drainage, d can be hosed down quickly. 1

#### ...NEW LOOK



#### luxury hardware

### of ALCOA® ALUMINUM

Come explore some exciting new ideas for building or remodeling. See how aluminum can make your home more livable, more gracious, more work-free. Look how this gleaming aluminum knob sets off the cool beauty of this bath! Now picture aluminum hardware throughout your home . . . exquisite designs, decorator beauty at budget prices! Think of the work you save . . . no polishing, *ever* . . . for Alcoa Aluminum can't rust, tarnish or peel. ALUMINUM COMPANY OF AMERICA, 1968-H Alcoa Bldg., Pittsburgh 19, Pa.

Look for This Label . . . Alcoa does not make hardware but supplies the aluminum to leading manufacturers who do. This label on their products is your guide to the best in aluminum value.





New living room is a few steps below new entrance hall which, before the house was remodeled, was at the back of the former living room.

moved and lowered 18 inches. A year later, we started the house. Off came the old roof and siding, and the old house was opened up.

The new living room took shape over the old driveway, and here the high old foundation was a problem. The best solution was to have the dining and living rooms a bit lower than the rest of the house. This not only gives an interesting change in elevation, but also means that the steps from the dining room to the patio aren't too high. From the old house we salvaged the red-oak strip flooring, and bought new strip flooring to interlace with the old.

Before remodeling, we had only one small bedroom, so now we added another and made both rooms large and airy, and added excellent built-ins. The new guest room takes in part of the old living PLEASE TURN THE PAGE



New birch kitchen takes up same space as old kitchen, but plan now allows better storage space, and over-all efficiency. Livingdining area beyond pass-through.

Specially designed cupboard not only has enough room to store pots and pans conveniently, but also has acoustical-tile lining that deadens sound of banging pans so that the noise doesn't carry.





eautiful Mix-or-Match colors: Canary Yellow, Turquoise Green, Petal Pink, Cadet Blue, Woodad White. Choice of left- or right-hand door. Note, too, the new straight-line design that creates —without remodeling expense.

### New GE Book-Shelf" Freezer puts twice as much food within easy reach as a chest freezer!

Compare this General Electric Freezer value with any chest of comparable quality and size!

Like books on a shelf—that's how frozen foods are stored in the new 18-cubic-foot General Electric "Book-Shelf" Freezer. No bending, rummaging, lifting ... none of the inconveniences of a chest freezer.

Other features include a handy new juice can dispenser, holds 20 cans; a 2-gallon ice cream conditioner and a big, easy-sliding basket for bulky items.

**Priced low, too!** You can own this compact new General Electric Freezer for the price you'd expect to pay for a *chest* of comparable quality and size. See this and *dependable* 13- and 11-cubic-foot General Electric Freezers at your G-E dealer's. Household Refrigerator Department, General Electric Company, Appliance Park, Louisville 1, Kentucky.





Progress Is Our Most Important Product GENERAL ELECTRIC



#### ... NEW LOOK



#### gay, carefree wall tile of

### enduring ALCOA® ALUMINUM

What a charming setting for a lady's bath. So bright with color. So luxurious, so easy to care for. You can have a bath like this in *your* home when building or remodeling . . . beautiful as a decorator's sketch, yet *budget priced* because these tiles are made of Alcoa Aluminum. Easiest of all to install. Impervious to heat, moisture, rust. Your dealer or builder has these good-looking, top-quality tiles of Alcoa Aluminum now . . . identified by this label. ALUMINUM COMPANY OF AMERICA, 1968-H Alcoa Building, Pittsburgh 19, Pennsylvania.

Look for This Label . . . Alcoa does not make wall tile but supplies the aluminum to leading manufacturers who do. This label on their products is your guide to the best in aluminum value.





Guest bedroom was part of old living room. Inset for dresser occupies space of old fireplace. Bedroom is built over old front porch. Mr. Parlett had himself a fine time tearing down cobblestones on outside of the fireplace.



The master bedroom is almost two-thirds larger than formerly; has fine built-ins for lingerie, shoes, bags, and hats. Mr. Parlett's wardrobe, left. Formerly, this room had only one small closet built out from the wall.

room. In order to keep the two bedrooms together we had to plan the entry on the side, but this arrangement worked out well and gave us an attractiv entrance as well as a den off the kitchen where I have my desk and phone.

The new kitchen takes up no more space than the old one, but we replanne the wall space. Over the kitchen sink was a small window that looked inte the neighbors' back yard. Now, an open design in birch lets me look throug to the dining room and patio while I'm doing my chores.

In summer we live in the patio which our friends enjoy as much as we do It's protected from wind and is so handy to the kitchen. When we entertai a large group, traffic flows easily.

Our original cost for the bungalow was \$7,800, and we spent \$12,000 mor on remodeling. But in its remodeled state, the house has a bank appraisal of \$32,500. We added a little over 1,100 square feet of new floor space, but ha we contracted to build the floor space from scratch, it couldn't have bee built for anything like our remodeling cost. The price quoted here by cor PLEASE TURN THE PAG

### Made by Pittsburgh Plate Glass Company... the world's finest insulating glass "TWINDOW"





RMER ROOMS. Twindow's exceptional insulating operties seal out cold air in the winter, keep your oms more evenly comfortable . . . more healthful.



**DER ROOMS.** In the same way, Twindow's remarkle insulation cuts down on the amount of outdoor at entering your rooms in hot summer weather.



PAINTS . GLASS . CHEMICALS . BRUSHES . PLASTICS . FIBER GLASS R 11 RGH CO IN CANADA: CANADIAN PITTSBURGH INDUSTRIES LIMITED

• Keeps rooms more comfortable winter and summer

- Reduces window fogging and icing
  - Cuts heating and cooling costs
- Provides the most convenient form of storm window insulation
  - Wide range of standard sizes

M ORE and more American home buyers, as well as those interested in remodeling their present houses, are insisting upon the use of Twindow for every room—because they know that this *twin-glass* windowpane, with insulation built in, gives a lift to living. They know, too, that Twindow offers substantial savings in heating and cooling costs, minimizes cold air downdrafts, reduces fogging on roomside surface of the glass, effectively muffles outside noises, saves labor of putting up storm windows in the fall and taking them down in the spring.

That is why we urge you to make it a *must* to have this world's finest insulating windowpane installed — whether you are building, buying or remodeling. When you do this, your home will acquire a new dimension of spaciousness, light, comfort and beauty. It's really luxury living at a price that's less than you think!

#### TWO TYPES OF TWINDOW®

**METAL EDGE.** Ideal for large windows and where maximum insulation is needed most. Constructed of two panes of 1/4'' clear-vision Plate Glass, with a 1/2'' scaled air-space between. Exclusive stainless steel frame means no bare edges to chip or mar. These Twindow insulating glass units are sturdy as well as beautiful.

ALL-GLASS SEALED EDGE. Precision fabricated unit, smooth, all-glass welded edge, high insulating value make this the favorite for smaller window openings in every room. Constructed of two panes of  $\frac{1}{5}$ " Pennvernon—"the quality window glass" with a  $\frac{3}{16}$ " air-space between. Moderately priced.

FREE BOOK. See your architect or builder for complete information about Twindow and the various types of sash in which it can be used. Meanwhile, fill in and return the coupon for the full story on Twindow.

Roon	ourgh Plate Glass Company 6255, 632 Fort Duquesne Blvd. Surah 22, Pa.	
With free	ourg 22, ra. out obligation on my part, please book on Twindow the wor ing glass.	send me you Id's finest in
Nam		
Stree	h	
	ZoneSt	
	f you live in California, Oregon or Washington, uller & Co., Room 822, 301 Mission St., San Fr	

#### ... NEW LOOK



#### custom shower enclosures

#### of lasting ALCOA® ALUMINUM

Here's still another wonderful idea to include in your plans for building or remodeling . . . a handsome, customfitted tub or shower enclosure of Alcoa Aluminum. It costs little, saves endless mopping up, avoids messy curtains. And, since it's Alcoa Aluminum, neither wear nor water can hurt it. Its gleaming beauty is preserved without polishing. Another luxurious decorator touch easily included in the most stringent budget. ALUMINUM COMPANY OF AMERICA, 1968-H Alcoa Building, Pittsburgh 19, Pennsylvania.

Look for This Label . . . Alcoa does not make shower enclosures but supplies the aluminum to leading manufacturers who do. This label on their products is your guide to the best in aluminum value.



tractors on comparable houses is \$15 a square foot plus lot, so at tha rate our *new* floor space alone would have cost \$16,500—not to mentio the remodeling we did to the rest of the house.

Remodeling the house itself took about six months, and during all bu six weeks of the remodeling, we lived in the basement party room. M husband worked on the house evenings, week ends, and his vacation, and worked on it every day. Our friends were just amazed at what we came u with. After it was all finished they told us how sorry they had been for u

It took hard work, sweat, and even a few tears. I must admit I had a fer good crys when I couldn't see the end in sight. Living in the basement an cooking on a hot plate didn't help my spirits any, but soon the house a shaped up. Now we laugh about our experience.

Throughout the remodeling we acted as our own contractors, drew ou own plans, and hired professional help on an hourly basis only when w needed it. Our remodeling included a new oil furnace, new plumbing, an all new wiring.


We were fortunate in hiring Roy Bennett to do most of the carpentry. All painting was done by my husband and me. He finished all natur woods inside and out and we laid the asphalt tile in the basement. Ou first experience with remodeling has left us highly pleased. THE EN



Glass blocks were used on outside bathroom wall for privacy and insula Two fresh-air vents were installed, and new facings were added to cupbo Rings on the cabinets serve two purposes: they hold towels, and also a pulls on doors, drawers. Mrs. Parlett did painting, husband finished woody

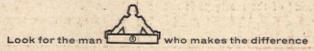


Former bathroom was a tiny room with a boxed-in bathtub that made a j the outside of the house. Fixtures were repositioned so that the jog be eliminated and so the over-all size of the bathroom could be incr



Right now, it's a fun-packed game room, where the day's cares are laughed away. But within minutes it becomes a haven for weary overnighters.

It's a rewarding project and one you'll enjoy doing. The room you see is 12 ft. by 15 ft., but our free plan shows how to use your available space to best advantage—with Masonite Presdwood<sup>®</sup> products. These strong, grainless hardboards are willing co-workers in many a home project. Ask your lumber dealer about the many types and thicknesses. Or send the coupon today.







Fix it up with Presdwood inside and out!

	MASONITE <sup>®</sup> CORPORATION Dept. AH-8, Box 777, Chicago 90, Ill.
	Please send me free plans for your game room- guest room and more information about Masonite Presdwood.
1	Name
	Address
	CityState
	ZoneCounty

FREE PLANS!

"A game room and guest room all in one! Thanks to you, Bill —and to Masonite products"

#### ...NEW LOOK



#### storm windows and siding of timeless ALCOA® ALUMINUM

The new look of Alcoa Aluminum works wonders with older homes as well as new ones. Primary windows of aluminum that won't warp or rot. Matching screens and combination storm windows that banish painting and seasonal switching. Gay siding, with baked-on colors that can be washed with a hose to keep yours the brightest home on the street. Your builder will gladly tell you how and why you save with Alcoa Aluminum now and in all the years to come. ALUMINUM COMPANY OF AMERICA, 1968-H Alcoa Bldg., Pittsburgh 19, Pa.

Look for This Label . . . Alcoa does not make windows, screens, or siding but supplies the aluminum to leading manufacturers who do. This label on their products is your guide to the best in aluminum value.



THE ALCOA HOUR Television's Finest Live Drama Alternate Sunday Evenings



# WHERE TO GET I

Thinking of remodeling your home? Plan your financing carefully, and you'll be able to enjoy your improved house to the fullest. Which of the various financing plans will be best for you? Look them all over carefully so you can pay for your remodeling in the way that best suits your income and assets.

1. As a *prospective buyer*, you can use an FHA SECTION 203 mortgage to buy a house that needs modernization. Such a loan can be made to cover both a part of purchase price, *and* modernization costs.

Under current Federal Housing Administration regulations, FHA may insure a loan of up to 88 per cent of the first \$9,000 of value, and 73 per cent of all over \$9,000. However, the maximum insurable mortgage is \$20,000 for a one- or two-family dwelling. This does not mean that the loan cannot exceed \$20,000, but that this is the maximum amount the FHA will insure. The repayment period may be as long as 30 years, and the interest rate may not exceed  $4\frac{1}{2}$  per cent, plus  $\frac{1}{2}$  per cent mortgage insurance premium.

If the house you want to buy was originally built under FHA inspection, the FHA will insure up to 93 per cent (not 88 per cent) of the first \$9,000 of value. The 73 per cent figure for all over \$9,000 remains the same, however.

2. If you're a *homeowner* and you want to remodel, modernize, or repair your house and to pay off the existing indebtedness as well, you also may use FHA Section 203. In this case, you refinance your house. This means that in a new FHA-insured loan you incorporate payment of your old debt plus the improvement costs (including personal-loan debts for previous property improvements). The same maximum dollar limits and percentages apply as just mentioned, including the 93 per cent maximum, if the structure was built under FHA inspection.

Of course, you can get mortgage refinancing through your bank without taking advantage of an-FHA-insured loan.

3. Much has been said about the OPEN-END MORTGAGE, but it is surprising how few homeowners know what it is or how it works. The name of the mortgage itself is misleading, since the "end" of the mortgage is not really "open" at all.

PLEASE TURN THE PAGE

#### WE NEED YOUR OLD ADDRESS AS WELL AS YOUR NEW ONE . . .

... to change your subscription stencil when you move. Avoid missing copies or paying extra postage on them. Fill in your new address below, and send it with the address label (or a facsimile) from this issue, direct to The AMERICAN HOME Subscription Dept., Forest Hills 75, N. Y., five weeks before moving-day.

New Address

Name


City

THE AMERICAN HOME, AUGUST,

State

Zone

### Perfect symbol of a wonderful hostess



This lovely and practical guest bath will say, "created just for you" to overnight guest and casual caller alike. It will also give you that extra bath for everyday living. Eljer's new Cynthia lavatory, the graceful Sylenta toilet, the stately Riviera bath and renewable chrome fittings complete this picture of colorful luxury.

Eljer fixtures are available in vitreous china, formed steel or cast iron. Your plumbing contractor will show you how economically you can add an extra bath to your home. Call him, or write: Eljer Division of The Murray Corporation of America, Three Gateway Center, Pittsburgh 22, Pennsylvania.

SIX lovely colors to choose from

\* ELJER-the only name you need to know in plumbing fixtures

### Where to Get It

#### (Begins on page 48)

A loan made under the provisions of such a mortgage is repayable monthly, combined with the regular monthly mortgage payment, and matures along with the original mortgage. You repay the added amount by increasing your monthly payments, or sometimes by making payments over a longer period of time. Generally, the amount you borrow can't be more than the difference between the original amount of your mortgage and the amount you still owe.

4. Many homeowners are familiar with the FHA TITLE I LOANS, and they are probably the most popular way of borrowing small amounts of money for home improvement.

These loans are made by banks and other qualified lending institutions and insured against loss by the government. There are four classes of loans available under Title 1, but the type most often used is class 1 (a) loan. This allows you as a homeowner (if you have completed and occupied your house for at least six months) to borrow up to \$2,500 and repay it in 36 equal monthly payments or less. The maximum rate that can be charged is a discount of \$5 per \$100 per year (5 per cent discount). And in some localities, competition by the banks has lowered this rate.

Title I loans are available to homeowners regardless of the type of the mortgage. However, the Federal Housing Administration lists various *ineligible* items, and no part of a Title I loan may be used to finance them.

Some of these ineligible items are: barbecue pits, burglar alarms, grading, tree surgery, landscaping, lawn-sprinkling systems, outdoor fireplaces, radiator covers, swimming pools, and tennis courts. Patios are ineligible "unless permanently attached and affixed to an existing structure and covered by a roof."

If you're planning on an FHA Title r loan, you should be sure that the improvements are eligible.

Another FHA Section, 220, provides remodeling loan insurance up to \$20,000 (90 per cent of first \$9,000 of FHA evaluation, and 75 per cent of value above \$9,000) for one- and two-unit dwellings. Building must be in urban renewal areas certified by the Housing and Home Finance Agency.

Veterans can use Section 501 (b) of the GI Bill to buy and remodel an existing house, and also to get—by refinancing or open-ending of an existing mortgage—a straight homeimprovement loan. Check with regional VA office.

5. One of the most convenient methods of getting money for property improvement is to borrow from COMMERCIAL BANKS and SAV-INGS AND LOAN ASSOCIA-TIONS. There are fewer restrictions (for example, patios do not have to be permanently attached), and the limitations on the amount you can borrow are more flexible. Insurance on the life of the borrower is often included without additional charge (a feature lacking in FHA loans) and the interest rate may be lower than the FHA maximum of 5 per cent discount. Repayment terms can be arranged up to 36 months or longer.

In financing property improvements, much depends on your ability to stretch your budget. If you're a low-salaried homeowner faced with the problem of a \$2,000 repair bill, you may not be able to meet the payments on a 36-month basis. You may have to refinance your mortgage on terms to suit your budget.

On the other hand, if you enjoy a medium-bracket income, you would be unwise to add on to or exte your mortgage if you could avoid

By borrowing for the shortest ter that can be comfortably fitted in your budget, you can save a considable amount of money, interest-wi

Regardless of how you born money, a qualified lending instituti is involved. And before your lo will be approved, you'll have to funish written estimates, even thou you intend to do the work yourse


So before you apply for a loc it's advisable to completely plan yo home improvements and get the estimates. Once you have your esmates, shop around for the low price, just as you would when buy a car or furniture. You may find t in your locality a bank proper improvement loan is less expens than an FHA loan, or vice ver And when \$2,000 or \$3,000 is volved, the savings in interest be considerable.

So if your furnace has seen be days, or you could use an extra ba room upstairs, or an extra ro downstairs, or if you finally de to build that patio (attached or attached) and your budget can st it, go ahead and borrow the mon Make '56 your year to fix! THE





### essed for a party\_ready for any haul



ve enough for white tie and tails ou can see.

blue-jeans sturdy – designed and h a newly strengthened chassis, rame, extra beef and brawn to nt work of long hauls.

an all-steel-bodied four-door with more than 8 feet of covered latform when the tail gate is down th an optional split rear seat that both passenger and load area in

-that's not all.

's soaring market for do-it-all this one makes news for still eason:

ke a new Buick.

one is a new Buick -a '56 Buick agon. With all the softness of four gs. With all the steadiness of a torque-tube drive. With all the roadgripping stability of a long 122-inch wheelbase.

And all these ride features are bettered by brand-new direct-acting *deep-oil* shock absorbers that sop up bumps like a cat licking cream.

So here's the world's only wagon with the blessed levelness of the new Buick ride.

World's only wagon with the high-compression *zing* of the most powerful and efficient V8 engine in Buick's born days.

Only one with Buick's exclusive Variable

Pitch Dynaflow\* – which means you get *absolute* smoothness, sparkling new breakaway, new gas savings – plus the tingling switch-pitch safety-surge of this airplaneprincipled drive.

And it's the only wagon in these United States that has been substantially reduced in price for 1956.

Wouldn't you like to hear the delightful details? Drop in on your Buick dealer this very week.

BUICK Division of GENERAL MOTORS \*New Advanced Variable Pitch Dynaflow is the only Dynaflow Buick builds today. It is standard on Roadmaster, Super and Century – optional at modest extra cost on the Special.



### caught in a clutter?

#### ask your U.S.G. building materials dealer about ne

### **ROOM-MAKER**

Things can get pretty mixed up around a home, but there's really no reason for it. Not today, when your U.S.G. building materials dealer makes it so easy to create order out of confusion with new "Room-maker for Homemaker" building materials.

Make your basement space a handy place to pursue hobbies and household chores. See how in the pictures at the right and above. (1) USG\* Perforated Hardboard conceals furnace, doubles as a rack for power tool accessories. A drawing board, with space below for paper storage, swings back when not in use and covers the built-in shelves. (2) QUIETONE\* acoustical ceiling tile attached to furring strips conceals heating ducts; soaks up noise of tools at work. (3) Triple sliding doors of USG Perforated Hardboard over storage walls of the same material make tool selection easy. Bottom storage cabinets are made of DURON\* Hardboard. (4) Counter-height storage wall forms a corridor to the laundry area. (5) Beautiful, smooth walls and ceilings are made of SHEETROCK\* fireproof gypsum wallboard. Washtub is encased in a cabinet with lift-up top. Decorator colors in TEXOLITE\* DURAVAL\* latex paint are used throughout. (SHEETROCK is also made by Canadian Gypsum Company, Ltd., Toronto and Montreal.) \*T.M. Reg. U.S. Pat. 0ff.





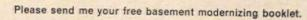
### or HOMEMAKERS!



#### the greatest name in building

SEND FOR FREE BASEMENT MODERNIZING BOOKLET

United States Gypsum Company Dept. AH-62, 300 West Adams St., Chicago 6, Illinois





Address\_\_\_\_

Name

City\_\_\_\_

State.

"Sure! Coronado puts it in every new Automatic...your wife will soon see why !"

> PPLIANCE SERVICE



ALL LAND

Clean-Flex washing Quick Magic-Spin Damp Drying Deep-Float rinsing See the new CORONADO at

- your nearest Gamble store.

THE MAKERS OF 25 AUTOMATICS RECOMMEND Tide!

### TIDE'S INSIDE-CORONADO KNOWS TIDE **GETS CLOTHES THE CLEANEST CLEAN POSSIBLE!**

The Gamble people who sell the CORONADO are justly proud of their fine automatics. And, naturally, they do everything they can to make sure their machines give you the perfect performance and the clean, clean clothes you want. Knowing how important the right washing product can be, CORONADO starts owners off rightby putting a box of Tide in every new automatic they make.

So many makers of famous automatics pack Tide! That's to help you get the cleanest clothes possible. In every one of these top-loading automatics, no leading washday product made, nothing can beat Tide for getting clothes clean-including the sudsless products.

SI

You can easily see why more women use Tide in automatics than any other washday product! Use Tide in your automatic!

THE CLEANEST CLEAN POSSIBLE **IS TIDE-CLEAN** 

### TO HELP YOU GET A NEW HOME AT THE OLD ADDRESS

Thinking of remodeling the house you live in? Or maybe you have an eye peeled for a certain kind of house you'd like to buy and then remodel. In either case, you're about to join the great army of Americans who are remodeling more houses more extensively than ever before in the history of our nation.

Why are so many people remodeling their homes? Today's indoor-outdoor family living makes new and heavy demands of a house . . . bigger families need more room . . . it's more enjoyable to live in a house that *looks* good . . . more leisure time means more time to spend at home . . . higher incomes provide the means to turn more and more dreams into reality.

With so much remodeling going on, a great many ideas have grown up—ideas not only about what remodeling jobs should be done, but also on how to do them.

Ideas are the next best thing to money in the bank when you're thinking about remodeling. In fact, they may be even better, because ideas—good ones, that is—can help you stretch your remodeling dollar, and can bring your home a charm and comfort that dollars alone could never buy.

But any remodeling idea that you're considering should pass this test: will it be good for *your* family and *your* home. Simply because an idea has been the ideal answer to somebody else's problem is no guarantee that it's the ideal solution for a problem you have.

And there's another point to remember when you're considering remodeling—as

you think about various ideas, look far enough ahead to see how they fit in with the final result you want to achieve. This approach not only pays off in remodeling that's good looking and livable, but it also is the most economical way to remodel. It's mighty tough on your budget if later steps in a long-range remodeling project require you to rip out earlier jobs, or alter them exten-

sively. Planning ahead avoids this. What kind of remodeling are you interested in



thing for the outside—say a new coat of paint, or remodeling your landscaping? Something for the inside a living kitchen perhaps? A new bath, fireplace, or more storage space?

In this section you'll find remodeling ideas covering a great variety of possibilities. They deal with the sample, and the complex . . . the economical and the expensive . . . the do-it-yourself and the hire-it-done. We dedicate this section to all our readers who want ideas plus encouragement and inspiration.


How can all these remodeling ideas help you? Just go through this section and study each idea carefully.



Ideas helped Mrs. G. L. Eckerle of Montello, Wisconsin, to turn a tired-looking old house into a happy remodeling. Good ideas include removal of porch and adding overhang, brick planter. New window, pink shutters, vertical paneling add charm.


Let each one spark your imagination. Take an idea from here, another from there, half an idea here or someplace else, toss in a few of your own, and see if you don't come up with a brand-new scheme. Hold on to this issue of the AMERICAN HOME. For months, and even for years, it can continue to give you ideas.

By the way, when you *do* solve your particular problem, how about letting us hear about it? Maybe your idea is just what many other readers need.



## ANT alone will do it

• Did you know you can "remodel" your house simply by painting it? You can. Every house here looks better architecturally just because it has been painted. Painting isn't very hard work, and it usually is cheaper than all-out hammer-and-nail remodeling. But plan before you paint. If your house looks too tall, paint the upper story darker than the first story. To make a house look less chunky, use a dark color on the roof and side walls. And a small house will look bigger if walls, roof, shutters, and trim are a light color. If you have none of these problems, you can highlight the good features of your house with a contrasting color, or minimize its bad features by painting them to match the house. Use discretion, of course. If you plan carefully and don't overdo it, you'll see what great wonders paint can accomplish as a "remodeler" of your house!




A remodeling job did the trick for each of these houses. Can remodeling help yours?



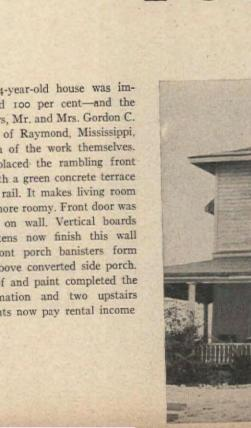
This 19th-century house in Oakville, Ontario, Canada, had a small wooden porch that looked "tacked on." It spoiled the clean-cut lines of house. White picket fence too close to house didn't help, either. So Mr. and Mrs. Roderick A. Bailie replaced the porch with stone steps and did away with the fence. The remodeled doorway and the wide bow window go together to give the house the impressive appearance it deserves. The Bailie home went through extensive remodeling inside,

too-bedrooms, living room, dining room, kitchen, and bath.



### **IS THERE** FOR

his 74-year-old house was improved 100 per cent-and the owners, Mr. and Mrs. Gordon C. Williams of Raymond, Mississippi, did much of the work themselves. They replaced the rambling front porch with a green concrete terrace and iron rail. It makes living room lighter, more roomy. Front door was centered on wall. Vertical boards and battens now finish this wall area. Front porch banisters form railing above converted side porch. New roof and paint completed the transformation and two upstairs apartments now pay rental income











Remodeling a house can sometimes be done in stages, so you don't have to spend, so much money at one time. The John A. Carltons remodeled their Larchmont, New York, home this way, inside and out. Now the house is a beauty, worth far more than its original cost plus remodeling cost. The Carltons completely remodeled the eight-room house, had just a little help with the plumbing and wiring. Stage one was mainly interior remodeling. Stage two: they removed the ugly brown stain on the siding by sandpapering and wire brushing, then restained shingles. Stage three: a drastically changed porch plus a good lawn and landscaping job. Mr. Carlton photographed the house after each stage, planned next step by drawing changes on tissue placed over photograph. This is a very good way to visualize final results. It certainly worked for the Carltons, and can work for you just as effectively.

### A SOLUTION HERE YOUR PROBLEM?

#### 22 truck loads removed

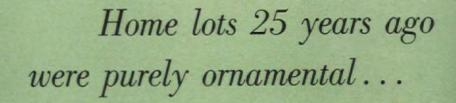
-overgrown trees, shrubs, and assorted perennials-to reclaim a garden from a forest. "I'm being smothered," said the new owner to the landscape architect. "Do something!" And straightway something was done. This is how the place was laid out and this is how it hit the eye-before.



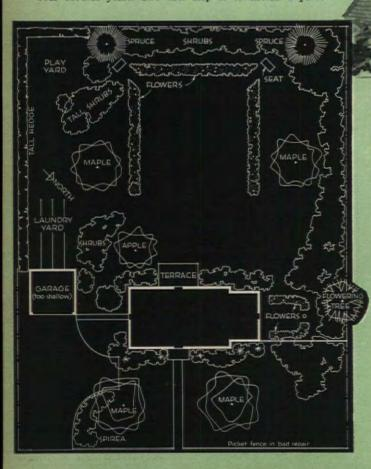
### If your home is buried in a Forest Primeval... Remodel the

Before: Does your house look something like this "before"? Is it encircled by trees and shrubs, with a garden to *look* at, not *live* in? Remodeling the grounds may be easier than you think. You can spread the work out over several years. The first step is to sketch a plan.

GRASS

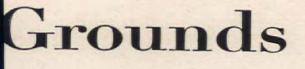


REMODEL for Today's



After: This is how the garden was designed and this is how it looks now. A guava, a persimmon, and a weeping cherry, scarcely seen for the shrubs, were saved as specimen trees. The screened porch has become a lanai, and is properly related to the garden. A terrace in the sun has been added, and the parking area tripled. In a nutshell: the place has become beautiful to look at and is a joy to live in now.





OLD DRIVE

HAISED B

CARPORT

See "Where Credit Is Due," page 120

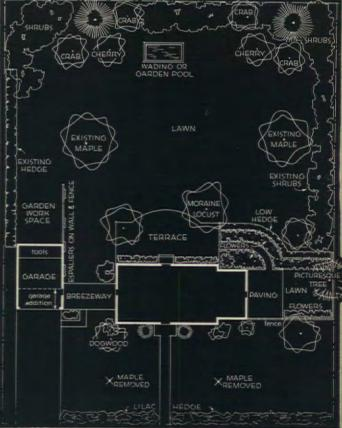


MARY DEPUTY CATTELL, LANDSCAPE ARCHITECT

Landscape plantings need remodeling occasionally, just as houses do, and for the same reasons. Plantings have to be brought up to date. Sometimes they look unattractive. Sometimes they're out of style. Sometimes they take on the character of a forest or jungle.

And sometimes they just become impractical, especially if the garden was designed (as gardens once *were* designed) to be looked at rather than to be lived in. Such plantings now seem inconsiderate of children's play and adults' relaxation.

Do you recognize any of these symptoms in your plantings? The prescription in any such case is CONTINUED ON PAGE 124 After: Here's how you can bring plantings up to date and create a good garden for an outdoor-living family. Plantings at front enhance attractiveness of house; garden design satisfies today's demand for living-space, openness, simplicity.



### **Dutdoor Living**



When the Ziegelbaurs saw this prewar, two-bedroom house, they liked it so much they bought it. Yet they knew they'd have to remodel to get enough space for their needs

### How to ADD ON




deas about making over their house kept popping into the heads of Janice and Paul J. Ziegelbaur of Franklin, Michigan. But the Ziegelbaurs had the good sense not to rely exclusively on their own enthusiasm and inspirations. They called in experts—an architect and a decorator—to help them. The dotted line shows where they started adding on to their white shingle house, which was built in 1941. It grew from 1,000 to 1,600 square feet of living area, with an additional 700 square feet for a new three-car garage. Original house had a dormer window, a roof jog over door, and lattice trim on tiny porch. By removing these eyesores, adding chimneys, repainting, and adding a new kitchen and garage, Edward E. Bissell, AIA, improved looks of house and enlarged floor space. Master bedroom wall was moved out. The additions improved the house by separating its three basic areas. Sleeping area's at far left in this front view, and this ensures privacy and quiet for the bedrooms. Living-dining area is at left of center, and kitchen-utility-garage zone's at right of dotted line.



Provincial charm makes work almost fun in Ziegelbaurs' new kitchen addition. They wanted the room to look like a farm kitchen, chose countertop range, wall refrigerator, and stainless steel sink which blend with any period decoration. Dale Doehr decorated this home.



Cooking-unit peninsula divides the kitchen from the living-dining room. Pass-through simplifies meal serving, Quarry-tile floor and counter tops are durable and easy to clean, and they help to carry out farm motif that extends to provincial furnishings in next room.



• View from back lawn shows extent of addition, to left of dotted line. Possibilities of indoor-outdoor living are increased, because size of porch is doubled and door from kitchen opens onto lawn. Additions improve proportion of house, and long, low roof line blends house with site. Old double garage was moved to a corner of the property to serve as a storage "barn." Architects for nouse and grounds got the maximum from house, land.



They moved sideways to gain more space, and turned a boxy house into a rambler

### How to AD



Old roof is hidden here .

Expanded house has brand-new look



When you decide to remodel, you'll first need o decide which way to move. When the Donald fallidays of Chappaqua, New York, needed nore space, they moved *sideways*. There's a reezeway beyond the garage they converted into family kitchen, and a new two-car garage on ne end of the breezeway. Adding former alcove itchen to living room made it much bigger.



(Begins on page 62)

### Vew roof over old ne works wonders

ome remodeling projects are easy to plan, but others aren't so simple. The Willis Bruningas of Peoria, linois, for example, needed more ace and also wanted to do a major ce-lifting job on their three-room use. They had added another room d a porch (flat roofed). Later, when ey needed still more space, their degner, A. B. Campen, worked out a ique design for them.

A new wing consisting of a living ea, a dining L, and a U-shaped kitchwas added to the old structure, and hall and a powder room. Then a new of—framework, sheathing, and asalt shingles—was constructed over e old and new portions of the house . without removing the old roof! This new roof enhances the over-all pearance of the house. The fact it the old roof was left intact saved ne money for the Bruningas.

### It started like this ....



The Frederick Hoits of Princeton, N. J., expanded a "Veteran's Special." They added a porch (above), then a two-car garage with a bedroom and bath over it. Old garage became dining room (below) and separate breakfast room off kitchen. Remodeling boosted house value by more than remodeling cost.

### They added on like this ....



### And got bonuses like this



### LIVING KITCHENS — No.1 Suppressed Desi

A first-hand report to our AMERICAN HOME Family ! Recently held ... A Women's Congress on Housing, sponsored by the Housing and Home Finance Agency of the Federal Government, in Washington . . . where 100 housewives from over the nation expressed their ideas on home design, said they wanted most of all "MORE FAMILY ROOMS, thank you." Here are:

emember Mr. and Mrs. Arthur D. Hosfeldt Jr. of Portland, Oregon? You met them as our ingenious cover-story family (January, 1954) who converted a hasbeen house into a lovable, livable home. But the Hosfeldts have grown out of that home. They've moved. Because as the boys grew bigger the rooms seemed to grow smaller. Familiar gripe, isn't it? But most of all, the Hosfeldts grew out of the kitchen. When Teddi found herself feeding the family in shifts, that was it. They had to have more space. They bought another old house, but it too presented an immediate problem.

Their new kitchen was outmoded and dark-and certainly not cheerful! This is what the Hosfeldts did: they moved one wall several feet into the garden without spoiling the architecture. It was a structural change, but worth it. The Hosfeldts decided to add a fireplace to this wall and really have a living kitchen. This small



### In Portland, Oregon, they moved one wall

structural change is what made the biggest difference. It was the beginning of the kitchen remodeling, and became a fitting background for Teddi's collection of Early Americana. But most of all it became a family room. It's a place where it's fun to prepare delicious family meals and enjoy them together. We'll wager, too, that this family-room kitchen is the favored place when friends come to visit. Then, while the "kitchen pot" boils, the children play with their parrot or watch programs on television. Now when Dad comes home he can enjoy the news quietly in the little television room off the master bedroom. Then the family gathers for supper by the fireplace. And we say this proves that a living kitchen does bring a family closer together.

INFORMATION: CYNTHIA EYRE

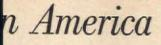






Shutters close off utility roo (above) equipped with a sta less steel laundry tray, cabine Bins above washer and dry hold soiled clothes and ironin

Hemlock cabinets (left) ha ring pulls, H-hinges. L-shap work area saves steps. Garba slot is in corner counter top . can is removed outside. S area, originally separate, fits in work surface. See TV above ov



Good Examples Good Approaches


EDITH RAMSAY



Wallpaper and ruffled valances help to color-cue Hosfeldt family kitchen with its marble-top sink, old brass fender, red chair, rocker, spice rack, and pine commode. Curtained door to terrace marks beginning of wall extension.

The new east wall of the Hosfeldt kitchen was constructed flush with the exterior bedroom wall. This structural change didn't mar the house lines. It actually enhances them. Fireplace chimney was built very high so it would carry smoke over nearby houses. At far right are tool shed, enclosed drying yard. See "Where Credit Is Due," page 120





### LIVING KITCHENS

### In Knightstown, Indiana: a separate family room

#### VIRGINIA THABET

A lovely, 93-year-old house attracted Marian and Luther Pidgeon of Knightstown, Indiana, because it had plenty of space for family living, and is near the school—handy for Johnny, 12, and Peggy, 7, who, of course, have always figured in the long-range plans the Pidgeons made to grow into their house gradually.

After eight years of planning, the Pidgeons started remodeling their kitchen. It finally got under way after they'd consulted Doris Piper, Crosley's Kitchen Planning Director. As you'll notice in the "before" pictures, the Pidgeons started with an antiquated kitchen. But now it's modern—and a gem. A living kitchen, it's just a step from the family room that was also a great part of the remodeling.

Only minor structural changes were involved. And the Pidgeons consider the results well worth the cost. They all enjoy this part of their home.

Breakfast room and back entrance (top, right) make a perfect wood-paneled "family room," with a round table, captain's chairs, a cheerful fireplace, and a place for Luther's collection of steins.

Door to kitchen has been relocated at extreme end of wall, so there's continuous wall space now and room for a pass-through for food.

Marian Pidgeon wanted—and got—a compact, traffic-free kitchen work area. Cabinets, refrigerator, surface cooking units, and dishwasher-sink fit easily into the Lshaped area near the pass-through. Ceramic tile backsplash is another work-saver. The kitchen color scheme, planned around the copper-glow cabinets, has accents of pink, brown, and white. One of the happiest of kitchens! CONTINUED ON PAGE 117



See "Where Credit Is Due," page



Peggy gets food from her mother via pass-through as she helps set family-room table. Cabinets below counter hold dinnerware and appliances used here.



Here's a ceiling-to-floor view of the kitchen. Notice how the stack-on oven and its counter form island to free work area from flow of traffic (above). There's a roll-out waste basket und the counter at end of island (top). Made of perforated hardboard, it's painted to match cabine



### LIVING KITCHENS



# In Minneapolis, they used open planning

INFORMATION: ELIZABETH C. CLEMONS

Music, dancing, cooking, eating, visiting . . . that's what you'll find near the copper-hooded fireplace in the living kitchen of Dr. and Mrs. William Proffitt of Hopkins, a suburb of Minneapolis. "We built our kitchen to work in, to play in. It's the center of our home. It is our home," says Mrs. Proffitt.

Viewing kitchen from living room (above), notice how the front door, entrance hall, and living room all open to the kitchen. On the other side of the big fireplace, separated by a plexiglass wall, there's an organ.

Open shelves, filled with books and treasured objects, line one wall of the room. Mrs. Proffitt says, "I didn't care to open a door every time I wanted a book or something on the shelf . . . and it isn't hard to keep clean."

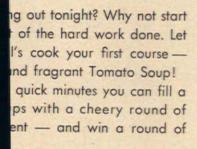
Actually, the kitchen area is a broken U. One "wall" of this U is an island (right) that holds the surface cooking units, sink and dishwasher, and storage cabinets on four sides. It's also a buffet counter. CONTINUED ON PAGE 118



See "Where Credit Is Due," page 120



### ating out tonight? Outdoors, that is ...



e famous Campbell's Tomabacked with honest goodness. oup-making skill of Campbell

chefs has made this soup one of America's all-time favorites.

Here's another thing to do with Tomato Soup. Make a new soup by combining Tomato Soup with Green Peathat's Purée Mongole. Or blend Tomato and Mushroom. Use your imagination - let Campbell's do the work!

You could be famous for it!

Campbells TOMATO Soup



M'm! M'm! Good Hot Soul

SOUPS SUPPLY BASIC NUTRITIONAL NEEDS VITAMINS, MINERALS and LIQUIDS -for general well-being PROTEINS-for upkeep and growth CARBOHYDRATES-for energy

Once a day ... every day ... SOUP!



### **Entertaining ideas**

Normal .

15200



Now in Canada, too!

Coconut Cake. The high, light cake is made in minutes with Betty Crocker Yellow Cake Mix. Fill with lemon pudding. Use Betty Crocker Angel Fluff Frosting Mix. Sprinkle with grated coconut.

### "I guarantee a <u>perfect</u> cake every time you bake

cake...after cake...after cake!"

says Betty Crocker of General Mills

## or August

## by Betty Crocker



My, but it's hot! Nice and hot, if you're about to take the children swimming. Or if you're off on a family picnic. Or if you're simply, soothingly lazing in the shade. Those are things you should do more of, these bright sunny days! And our Betty Crocker Cake Mixes are made to order to help you, they're so easy.

Feel like asking friends for dinner? Do! Serve it on the porch. Keep it simple. Then do yourself proud with a cake that *looks* like trouble, but isn't. A great big wonderful coconut cake, for instance.


Hail the conquering hero home from camp – this calls for celebration! Toast his triumphs with frosty lemonade, surprise him with Trix Cupcakes. They're gay as a circus and just his style.

Any day you're in the mood for cake – bake one! It's no trouble. The best ingredients—Softasilk Cake Flour, pure vegetable shortening, fine flavorings – are all blended for you in our Betty Crocker Cake Mixes. You just add two fresh eggs, so your cake will taste homemade-fresh and melt-in-your-mouth-tender. Feeling just a little hungry? Bake up any of the good ideas on these pages, why don't you, for a happy surprise tonight!

Betty Crocker

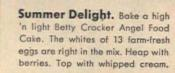
Yes, all our Betty Crocker mixes-Cake, Frosting, Brownies, Date Bars, Pie Crust, Answer Cake-are guaranteed to come out perfect, or send the box top to Betty Crocker, Box 200, Minneapolis, Minn., and General Mills will send your money back.

Trix Cakes. Frost your cupcakes with new Betty Crocker Angel Fluff Frosting Mix, trim with Trix – the gay fruit-colored cereal. For cupcake recipe, see White Cake Mix package.



**Peanut Cream Loaf.** Bake Betty Crocker Peanut Delight Cake Mix in 2 loaf pans, 8½ x 4½ x 2½", for 35 to 40 min. at 350°. Split 1 loaf in 3 layers. Fill and frost with whipped cream, chill.







Answer Cake. New-from Betty Crocker! All in one package: Yellow Cake Mix, Chocolate Fudge Frosting Mix, even the baking pan! Trim with gay peppermint sticks and candles.





Marble Fudge Sundae. Top our Marble Cake with ice cream. Make sauce with Betty Crocker Instant Chocolate Fudge Frosting Mix.



New! Gay Party Cake! Betty Crocker Confetti Angel Food Mix has colorful bits of sweetness

right in the mix. Needs no frosting!

# Concentrate on one glamorous dish, make Good Victuals

A tray of unusual hors d'oeuvres, hot and cold, with soup or salad make a perfect summer luncheon

#### JEAN AUSTIN

A luncheon or a party scheduled and too hot to even think, much less co just before the guests arrive? Herewi the formula and four suggestions to ma it work for you.

The formula? Concentrate on one e filling, glamorous dish, something that o be done in the cool of the evening bef or the cool of the morning thereof—fill the menu with the things you do easies and you'll have a success on your har It's as easy as that!

Perfect little dinner ... a canned, cooked ham, frosted with chaudfroid sauce and glazed ... a green salad, fruit and coff he rest of the meal very simple and you'll enjoy your own party!

> Luncheon à la Paris —Eggs in Aspic

> > Doris Cunningham's Liver Pâté—done high style to serve as first course for sit-down dinner, ring-mold style for self-service passing

For details about table appointments, see "Where Credit Is Due," page 120

A favorite drink, lends new excitement when used as an ingredient in these six recipes black or creamy,

MOCHA COOLER

CONVERSATION PEAR SALAD

For details about table appointments, see "Where Credit Is Due," page 120

## Take a Jar of INSTANT



CAFE BAVAROIS

JUNE TOWNE

COFFEE CRÈME ECLAIRS

COFFEE-GLAZED HAM

77



We openers? Sure they are. And tantalizing coffee flavor adds the extra *umph* that turns simple recipes into something pretty special. What could be more delectable than coffee CRÈME ECLAIRS filled with coffee custard and topped with a coffee glaze—unless it's our CAFÉ BAVAROIS. We poured the bavarian into a St. Honoré Crown but it makes a pretty mold by itself. Want a tall, cool, satisfying drink? The MOCHA COOLER combines three "instants" to please your palate. The CONVERSATION PEAR SALAD and the COFFEE-GLAZED HAM defy any description but UMM, MORE! Coffee and coffee cake always go together, but here they're wedded in COFFEE COFFEE CAKE with its coffee-crumb topping perfect for afternoon snacks.

ANOTHER FINE PRODUCT OF STANDARD BRANDS INC.

## This coffee <u>tells</u> you it's fresher

It greets you with a louder whoosh and the livelier aroma that forecasts fresher, fuller-flavored coffee in each satisfying cup. Why? Because Chase & Sanborn Coffee is the only leading brand that's pressure packed. And


pressure packing preserves coffee freshness and flavor better than any vacuum can or bag.

Chase & Sanborn Coffees are served by more fine hotels and restaurants throughout America than any other brand.

### Chase & Sanborn Fresher because it's pressure packed



Yes, you can now enjoy Chase & Sanborn's famous flavor in this brand-new full-bodied instant!





## "CAMP" COOKING'S FUN AT HOME

#### **HELEN MANLEY KENLEY**

By this part of summer, your youngsters are either beet red three shades browner, whether they've been at camp or play ing around the neighborhood. They're bubbling over with ide on everything from building outdoor shelters to cooking over glowing campfire.

Your kids can have the fun of camp right at home if Mom a Dad'll join in for some cook-outs and a little camp-song singi around the fire. (The very youngest members of the family w love this too!) "Camp out" in your own yard or a nearby par

Your children will enjoy planning different events. Let the do it, with a little deft help. If they're old enough, they can ev decide on the menu and help do the shopping.

Dad, you'll need to supervise the fire. You can teach your b how to build it, but he may need to be told *where* to build it. you have a barbecue pit or a portable barbecue, the set-up easy. If you don't, perhaps your kid would like to build his o barbecue. You can help him. The barbecue doesn't need to elaborate to do the job. A simple one can be fun, too.

Mom, your part comes in supervising the food, and the rec choice for camp food should be simple but good. The great fun of it is that everyone helps with the cooking. Take KABC for instance. Cubes of round steak PLEASE TURN THE P

## resh idea for breakfast! ...this fresh cream cheese on toast

ots of folks love the cool creamss of Philadelphia Brand Cream eese on breakfast toast . . . or rolls nuffins . . . with or without jam. s fresh flavor perks up a sleepy etite. And this famous cream cheese wholesome . . . supplies vitamin nd other fine dairy food values. Try it for a change tomorrow morning. Just be sure to get genuine Philadelphia Brand Cream Cheese ... marked with the famous red Kraft K. The cream cheese that tastes richer, fresher, better than all the rest ... with the special goodness nobody has ever PHILADELPHIA BHILADELPHIA CASTEUR CHEESE CREAM CONTON been able to copy. Made only by Kraft.

## y Special

genuine Philadelphia Cheese with a little p it up fluffy with a on waffles with straws. That fresh, creamy ing into the hot waffles ms!



SEE KRAFT TV THEATRE Wed. nights NBC TV's most famous dramatic series

# VINYL-PLASTIC TILE FLOORING So easy to live with

Today's the day to toss away your scrub brush. You'll live free and easy on this new modern floor because ARISTOFLEX Vinyl-Plastic Tile shrugs off scuffs, stains and grime... resists grease, acids and alkalis. Lustrous MATICO ARISTOFLEX is easy to keep sparkling clean.

MATICO ARISTOFLEX is styled with classic simplicity in 15 marbleized colors that look well in every type of home. Use "feature strip" (shown here) for interesting new floor patterns. Ordinary scissors cut the tile . . . makes it simple to install wall-to-wall yourself. See this grand low-cost floor tile at the MATICO dealer listed in your classified phone book.

SC 331

## Camp Food

(Begins on page 78)

and pieces of bacon are alternated on green sticks. Each person sears his meat quickly in the hot fire and then roasts it slowly over coals. Then pop it into a hamburger roll. Um-m, good!


A good vegetable for the young outdoor cook is **ROASTED CORN.** Have him soak the corn, husk and all, in water for several hours. Slowly roast it in the husks until the leaves are slightly charred. Butter it, and you have a delicacy you never tasted indoors.

ROASTED POTATOES are fun, too. They're best wrapped in foil and then tossed to the back of the fire for about an hour.

Have you ever eaten ANGELS ON HORSEBACK? Wrap chunks of

cheese in bacon and heat on the end of a stick. Crackers or buns are good with these.

As your family becomes more adept at this camp cooking, try "scout-made" HAM-BURGER PATTIES, grilled over the open fire. Mix prepared mustard, pickle relish, and catsup right in with the meat. The spices and smoke combine to give the patties a superb flavor.



For dessert, make **CRAHAM CRACKER DELIGHT.** Toast a marshmallow slowly over the coals, then put marshmallow and four squares of thin milk chocolate between two graham crackers. It's a wonderfully gooey dessert, so have paper napkins handy.

**COLDEN CLOW** is another favorite. Make two long slits, about half an inch apart, in a banana, leaving the peel on. Stuff marshmallows and chocolate in the slits. Wrap all in aluminum foil, and toast in coals for a few minutes. Your feast is ready!

And when you're all full of good food, remember that K.P. is part of your "camp" routine. Everyone helps with the cleanup! Even the littlest ones. The fire will solve most trash problems. But there will be a few things to rinse off to take home or carry back to the kitchen. Young folks do that well.

And now while the embers glow and everyone joins in a few songs, this old world seems just about perfect. THE END



MASTIC TILE CORPORATION OF AMERICA Houston, Tex. • Joliet, III. • Long Beach, Calif. • Newburgh, N. Y. Aristoflex • Confetti • Parquetry • Maticork • Asphalt Tile • Rubber Tile • Vinyl Tile • Cork Tile • Plastic Wall Tile

QUALITY CONTROLLED

## Tomatoes, lettuce, Miracle Whip ... America's national salad!


Tomatoes and lettuce—grown in every state and available in stores all year 'round. Miracle Whip—liked by more people than any brand of salad dressing ever made. All you need for a wonderful salad any time, anywhere. Surely if America has a national salad, this is it!

Miracle Whip tastes different because it *is* different. Kraft's secret recipe and exclusive beating process make it a unique *type* of dressing, combining the best qualities of good old-fashioned boiled dressing and fine mayonnaise. MIRACLE W Salad Dres

KRAFT FOODS COMPANY

CHICAGO. ILLINOIS

Actually, there's nothing else anywhere like the one and only Miracle Whip. Try it. You'll see why year after year it outsells the next twenty brands of salad dressing *combined*.



about 8¢ a quart

## So good! STARLAC° the heart of milk



So pure ... so wholesome ... such a money saver on your table !

Since plenty of milk on the table is so important to your family's health you should know this!


Starlac, Borden's nonfat dry milk, gives you the heart of milk... all the proteins, B vitamins and minerals of the finest pasteurized milk ... for about  $8\phi$  a quart. Only the water and fat are removed.

Get Borden's Starlac. Drink it. Use it in all your "made-with-milk" recipes. Tastes simply delicious. It mixes instantly, dissolves completely, even in ice water.

Economy 5-qt. package . . . Convenience package with 3 pre-measured 1-qt. envelopes . . . Family 12-qt. package.



© 1956, The Borden Company



See "Where Credit Is Due," page 120

A long, tall drink in a frosty glass will perk up your spirits on any hot day. Won't you join us?

· Banana Orange Frost combines two favorite flavors. Mix orange juice and banana in a blender. Pour into glasses and garnish with cherry ice cubes.

· Choc-peppermint Shake of the soda fountain variety calls for a package of chocolate milk-shake mix, milk, and peppermint ice cream. Shake or whip vigorously,

· Lime Crush is a colorful, long drink. Make it of orange-, lemon-,

or limeade and crushed ice. Top with a scoop of lime sherbet.

· Fruited Tea Punch makes a refreshing cooler on a summer day. Use equal parts of orange juice, pineapple juice, strong tea, and water. Add grapefruit juice, lemon juice, and sugar to taste. · Strawberry Cooler is a quickie. Add a strawberry-flavored drink concentrate to milk and sweeten it with sugar.

· Raspberry Froth will tempt all lovers of fresh fruit. Use frozen raspberries, milk, and sugar whipped together. Or frozen peaches and strawberries would work as well.

· Honey Mint Soda, for the "eat and drink" soda fans, is made with honey dissolved in a little hot water, a few drops of mint extract, and carbonated water. Add a scoop of ice cream-vanilla, chocolate, or peppermint.

· Creamy Apple Juice is a dieter's treat. Whip up 2 cups of apple juice and water with 3 tablespoons of instant dry milk.

#### . . . . . . . . . . .

#### ELEGANTLY SIMPI E FOR SUMMER



s elegant dessert is a joy to make. The hard meringues are baked on a tie sheet covered with brown paper so meringues are easy to remove. en filled with luscious, fresh fruit and a syrup glaze, they're a mouthering treat. If you like to "gild the lily," top them with whipped cream.







## **BUILDING? REMODELING?**

Two full-color booklets give you lots of practical suggestions

Two stunning new booklets, handsomely illustrated with color photos, show you how America's top interior designers use American-Olean Tile in many types of rooms. New, practical uses-new decorative treatments-and you can adapt them to your own floor plans and needs, easily!

Why not clip the coupon right now? These tile ideas will save you work, worry, and upkeep costs, because A-O ceramic tile stays beautiful.

Am	erican-Olean Tile Co
1211 Cannon A	venue, Lansdale, Pennsylvania
Gentlemen:	
Enclosed is and Laundr	lOc in coin. Please send me your booklets, "Ideas for Your Kitchen y," and "New Ideas in Tile."
Please send	me the name of my local American-Olean contractor.
	(PLEASE PRINT)
My Name	
Address	
City	ZoneState

83

# It's too

Why simmer? Slip into sensible cook

# HOT to cook!

JEANNIE WILLIS

abits for these hot days. You can serve this meal and be ready to enjoy it yourself-cool and poised. Surprise your family!

Family Food

- ZIPPY TOMATO STARTER
- · BUFFET SALAD
- HONEY FRIED CHICKEN
- MELON BALL COMPOTE

Qure it's too hot to cook . . . if you choose recipes that demand hours at a hot range and wait until the heat of day to start cooking. But why get in such a lather? Choose recipes you can prepare in the morning while it's still cool.

Start with an appetizer, like our ZIPPY TOMATO STARTER. Then there's cold chicken. I've yet to taste the likes of our cold HONEY FRIED CHICKEN. And I can fairly shout about how good this chicken is with bread-and-butter sandwiches! Or try our easy-to-

prepare BUFFET SALAD. It'll do you proud! And what about dessert? You certainly can never bungle with

MELON BALL COMPOTE and its very special mint and anise sauce. Make a cake from a packaged mix to serve with this, and the stage is set. Here's to a free, cool, relaxing August for you!

RECIPES ON PAGES 90, 94

For details about table appointments, see "Where Credit Is Due," page 120



## You can't stay awake (even to count sheep) when your pillows are filled with 100% DACRON

OUR

**Counting sheep** is as outdated as your old-fashioned pillows! Today, millions of people enjoy more comfort—more restful sleep on *new* pillows filled with 100% "Dacron"\* polyester fiberfill.

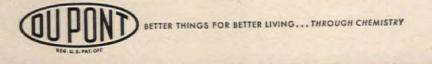
See how much extra comfort you'll find in pillows filled with "Dacron". They're soft, resilient for night-long fluffiness . . . peaceful slumber. Many of these pillows are hand-washable. And they keep these important qualities through the years.

Now, during August White Sales, bring new comfort and fashion into your home. Pillows filled with 100% "Dacron" and made by leading manufacturers are specially priced during White Sales. As an extra assurance of the finest of the stuffing materials, look for the new Du Pont label before you buy.

P.S. When you shop, see comforters filled with "Dacron", also. And if you make quilts and comforters use batting of "Dacron".

\*"Dacron" is Du Pont's registered trademark for its polyester fiber. Du Pont makes fibers, does not make the fabrics or pillows shown here.

FIBERS



OPEN



Look for this tag on the pillows you buy. It's furnished by E. I. du Pont de Nemours & Co. (Inc.), to identify products filled only with 100% "Daeron" polyester fiberfill in the amount specified by Du Pont.

MODERN

TO

HOME

LIVING

PONT

## American Home Recipes (Take a Jar of Instant Coffee, pictured in color on page 76)

AMERICAN HOME Magazine offers cellophane envelopes for protecting recipes in your card file. They come in a standard 3 x 5 inch size and are open at both ends so that recipes may be easily inserted. You can order them in lots of 100 for \$1 from:

THE AMERICAN HOME, Dept. J-55 American Home Building, Forest Hills, N. Y.



## American Home Recipes (Take a Jar of Instant Coffee, pictured in color on page 76)

Preparation time: 5 min.	an pears bint fresh raspberries Chicory recipe Coffee Dressing Arrange pears on greens. Top with dressing and garnish with raspberries.	<ul> <li>1½ tsp. instant coffee</li> <li>2 tbs. mayonnaise</li> <li>ing sugar and coffee. Fold in mayonnaise.</li> <li>215 cal. per serving Source of Vitamin A</li> </ul>	THE AM	Preparation time: 20 min. Baking time: 40-45 min.	r cup flour 4 eggs nd salt to boiling point. Add flour all at once,	stirring until mixture leaves sides of pan. Remove from heat. Stir in unbeaten eggs one at a time. After each addition, heat until smooth. Using a cookie press, pastry tube, or spoon, form into finger shapes on a cold greased baking sheet. Bake in a $450^{\circ}F$ , oven for $15^{\circ}$ co min., then lower temperature to $350^{\circ}F$ , bake $20^{\circ}25$ min. longer. Split eclairs as coon as removed from oven. Cool. Fill and frost.	r pkg. vanilla pudding mix 2 ths. instant coffee ½ cup heavy cream, whipped • Prepare pudding as directed on the package, cool. Fold in coffee and whipped cream.	sugar 2½ ths. hot water i ths. butter or margarine, melted 1 blend. 125 cal. per eclair Source of Vitamins A, B Tested in THE AMERICAN HOME KITCHENS	Preparation time: 10 min. Baking time: 25-30 min.	Vs tsp. nutmeg 2 tbs. melted butter or margarine 1 recipe of favorite coffee cake V4 cup raisins	• Combine all ingredients of the topping and blend well. Prepare coffee cake as directed in recipe or on package of mix. Add raisins. Pour into 10" ring mold. Sprinkle with topping. Bake in 400°F. oven for 25-30 min., or as directed on the package.	185 cal. per serving Source of Vitamin A Tested in THE AMERICAN HOME KITCHENS
<ul> <li>conversation pear salad</li> </ul>	<ol> <li>can pears</li> <li>pint fresh raspberries</li> <li>recipe Coffee Dressing</li> <li>Arrange pears on greens. Top with c</li> </ol>	COFFEE DRESSING       1½ tsp. instant coffee         ½ cup heavy cream       1½ tsp. instant coffee         2 tbs. sugar       2 tbs. mayonnaise         • Whip cream, gradually adding sugar and coffee. Fold in mayonnaise.       Yield: 4 servings         Steld: 4 servings       215 cdl. per serving       Source		<ul> <li>coffee crème eclairs</li> </ul>	t cup water ½ cup butter or margarine ¼ tsp. salt • Brine water, butter or margarine, a	stirring until mixture leaves sides of par at a time. After each addition, beat unt spoon, form into finger shapes on a co for 15-20 min., then lower temperature as soon as removed from oven. Cool.	FILLING I pkg. vanilla pudding mix 2 tbs. ii • Prepare pudding as directed on the p	<ul> <li>GLAZE</li> <li>GLAZE</li> <li>I <sup>1</sup>/<sub>5</sub> cups sifted confectioners' sugar</li> <li>Dash of salt</li> <li>Dash of salt</li> <li>2 tsp. instant coffee</li> <li>2 tsp. instant coffee</li> <li>Combine all ingredients and blend.</li> <li>Teld: 25-30 eclairs</li> <li>125 cal.</li> </ul>	<ul> <li>coffee coffee cake</li> </ul>	r ths. instant coffee 34 cup sifted confectioners' sugar 35 tsp. cinnamon 36 tsp. ground cloves	• Combine all ingredients of the tol directed in recipe or on package of mix with topping. Bake in 400°F. oven for	Serves: 9-12 185 cal. p
Preparation time: 5 min. Pan-broiling time: 20-30 min.	1 ths. instant coffee 14 tsp. dry mustard 1 11/2-Ib. ham steak	d blend. Pan-broil steak slowly for 10-15 min. glaze. erring Source of Vitamin B	Tested in THE AMERICAN HOME KITCHENS	Preparation time: 5 min.	2 fsn. sugar	t tape august I scoop pecan ice cream Carbonated water		cal. Source of Vitamin A Originated in THE AMERICAN HOME KITCHENS	Preparation time: 15 min. Chilling time: 2 hrs.	<ul> <li>½ tsp. cinnamon</li> <li>½ tsp. salt</li> <li>3 tbs. sugar</li> <li>3 egg whites</li> <li>3 tbs. sugar</li> <li>3 tbs. sugar</li> <li>1 tbs. sugar</li> </ul>	manon, salt, and 3 ths. sugar in a double boiler. Cook over boiling water until namon, salt, and 3 ths. sugar in a double boiler. Cook over boiling water until coats a silver spoon. Remove from heat. Pour hot egg mixture over gelatin, rring until dissolved. Chill until slightly thickened. Beat egg whites until foamy, adually add 3 ths. sugar and beat until stiff peaks form. Fold into the gelatin xture. Pour into 1-quart mold or St. Honore Crown. Chill until firm.	<ul> <li>Serves 6-8 145 cal. per serving of bavarian Source of Vitamins A, B</li> <li>ST. HONORÉ CNOWN</li> <li>ST. HONORÉ CNOWN</li> <li>Crown can be purchased or made using the eclair recipe. Bake a thin 8" circle of eclair dough and 12 very small puffs on a pastry sheet at 375°F. for about 30 min. Hold baked puffs together with a sugar syrup cooked to the brittle stage. Garnish crown with cherries and orange segments dipped in the sugar solution.</li> </ul>
<ul> <li>coffee-glazed ham</li> </ul>	1 cup brown sugar 14 cup vinegar	<ul> <li>Combine all ingredients of the glaze and blend. Pan-broil steak slowly on each side, brushing frequently with glaze.</li> <li>Serves: 4 650 cal. per serving Source of So</li></ul>		• mocha cooler		<ul> <li>2 tsp. instant conce</li> <li>2 tsp. instant cocoa</li> <li>1 tsp. instant non-fat dry milk</li> <li>Carbonated water</li> </ul>	until dry mixture is dissolved. Add ice Stir to blend.	Yield: 1 soda 165 cal. Oriș	• café bavarois	<ul> <li>2 tbs. gelatin</li> <li>24 cup cold water</li> <li>3 egg yolks, slightly beaten</li> <li>134 cups milk</li> <li>2 tbs. instant coffee</li> <li>2 Softon gelatin with cold water in me</li> </ul>	cinnamon, salt, and 3 ths ugar in a double boiler. Cook over boiling watt cinnamon, salt, and 3 ths usgar in a double boiler. Cook over boiling watt it coats a silver spoon. Remove from heat. Pour hot egg mixture over stirring until dissolved. Chill until slightly thickened. Beat egg whites until gradually add 3 ths. sugar and beat until stiff peaks form. Fold into the mixture. Pour into 1-quart mold or St. Honoré Crown. Chill until firm.	<ul> <li>Serves 6-8 145 cal. per serving of bararian Source of sr. HONORÉ CHOWN</li> <li>F. HONORÉ CHOWN</li> <li>Crown can be purchased or made using the eclair recipe. Bake of eclair dough and 12 very small puffs on a pastry sheet at 375°F. I Hold baked puffs together with a sugar syrup cooked to the britt crown with cherries and orange segments dipped in the sugar solu</li> </ul>

88

## **American Home Recipes**

(Good Victuals, pictured in color on page 74) (Family Food, pictured in color on page 84) AMERICAN HOME Magazine offers cellophane envelopes for protecting recipes in your card file. They come in a standard 3 x 5 inch size and are open at both ends so that recipes may be easily inserted. You can order them in lots of 100 for 1 from:

THE AMERICAN HOME, Dept. J-55 American Home Building, Forest Hills, N. Y.



## American Home Recipes (Good Victuals, pictured in color on page 74) (Family Food, pictured in color on page 84)

		repare s and n as a <i>uin B</i>			. Add om of very mold gham, ridge,		> sour n roll pread arsley s like e hot.	1 slice more on a
Preparation time: 15 min. Marinating time: 3-8 hours	Sliced ham Tomato wedges Black olives Lettuce Water cress	I French dressing tor 3 to 8 hours. Prepare and onions. Pour into individual molds and neat, and garnishes on greens. Roll ham as a picks.           of macaroni         Source of Vitamin B		<ul> <li>4 cup sherry</li> <li>4 cup brandy</li> <li>4 cup brandy</li> <li>1 tsp. Worcestershire</li> <li>2 tbs. chopped parsley</li> <li>Salt and pepper</li> </ul>	eces celery, onion, and parsley. Strain r. Add sherry and brandy. Cover bott until fairly well set. Boil livers. Chop o this. Mix well. Fill ring and chill. U recipe from my friend, Mrs. Cumin recipe from a friend who lives in Camb		of $Y_2$ cup butter or margarine, $Y_2$ cup sour stry-like mixture. Chill overnight, then roll board. Cut into 2-inch rounds and spread nchovies, chopped fine 2 tbs. chopped parsley little oil from anchovies. Fold rounds like k. Bake about 12 min. at 450°F. Serve hol. RECIPE FROM HELEN BOLLEAU	<ol> <li>*Next party day, stuff black pitted olives with mashed blue cheese.</li> <li>*Salty Rye Party Bread:</li> <li>t cup mayonnaise 3 ths. grated Parmesan cheese         <ul> <li>Combine ingredients. Spread mixture on tye bread very thin. Then put a thin slice of red onion on this. Heap more of mixture on top of onion and sprinkle on more cheese.</li> <li>Bake in 450°F. oven for 10 minutes. Can be fixed in the morning and put on a cookie sheet ready to go into the oven.</li> </ul> </li> </ol>
• buffet salad	<ul> <li>½ lb. Rotini or shell macaroni</li> <li>1 cup French dressing</li> <li>1 pkg. lemon-flavored gelatin</li> <li>½ cup sliced radishes</li> <li>½ cup grated carrots</li> <li>¼ cup sliced green onions</li> </ul>	<ul> <li>Cook macaroni and then marinate in French dressing for 3 to 8 hours. Frepare lemon gelatin, add radishes, carrots, and onions. Pour into individual molds and allow to set. Arrange macaroni, molds, meat, and garnishes on greens. Roll ham as a cornucopia and hold in place with toothpicks.</li> <li>Serves 4 320 cal, per serving of macaroni Source of Vitamin B</li> </ul>	ectre et mes. carmen r. wald • doris cunningham's	<ul> <li>1 lb. chicken livers</li> <li>1 can consommé</li> <li>1 can water</li> <li>2 pkgs. gelatin</li> <li>2 pkgs. cream chese</li> </ul>	<ul> <li>Boil soup and water with several pieces celery, onion, and parsley. Strain. Add gelatin which has been dissolved in water. Add sherry and brandy. Cover bottom of ring mold with half of this liquid. Cool until fairly well set. Boil livers. Chop very five or sieve. Add all other ingredients to this. Mix well. Fill ring and chill. Unmold and serve with melba toast.</li> <li>(I got this delicious, inexpensive paté recipe from my friend, Mrs. Cunningham, who lives in Newtonville, Mass, who got it from a friend who lives in Cambridge, who got it from a friend who lives in Cambridge.</li> </ul>	<ul> <li>hors d'oeuvres varieté</li> </ul>	<ol> <li>Add sufficient flour to a combination of ½ cup butter or margarine, ½ cup sour cream, and 1 beaten egg to form a pastry-like mixture. Chill overnight, then roll out as thinly as possible on a floured board. Cut into 2-inch rounds and spread with mixture below:         <ul> <li>that does not a floured board. Cut into 2-inch rounds and spread with mixture below:</li> <li>that does not a floured board. Cut into 2-inch rounds and spread with mixture below:</li> <li>that does not be a floured board. Cut into 2-inch rounds and spread that cooked eggs, thopped fine 1 can anchovies, chopped fine 2 ths. chopped parsley turnovers, scaling edges with tines of fork. Bake about 12 min. at 450°F. Serve hot.</li> </ul> </li> </ol>	<ul> <li>2. *Next party day, stuff black pitted olives with mashed blue cheese.</li> <li>3. *Salty Rye Party Bread: <ol> <li>cup mayonnaise 3 tbs. grated Parmesan cheese</li> <li>combine ingredients. Spread mixture on rye bread very thin. Then put a thin slice of red onion on this. Heap more of mixture on top of onion and sprinkle on more cheese.</li> </ol> Bake in 450°F. oven for 10 minutes. Can be fixed in the morning and put on a cookie sheet ready to go into the oven.</li></ul>
Preparation time: 15 min. Marinating time: 45 min. Cooking time: 40 min.	<ul> <li>1 2½-lb. fryer, cut in pieces</li> <li>1% cups sherry wine (optional)</li> <li>1% cups flour</li> <li>1% cups flour</li> <li>1% cups bread crumbs</li> <li>1% cup bread</li> <li>1% cup shered</li> <li>1% cup action frying</li> <li>1 desired, marinate chicken in wine for 45 min. Mix seasonings in bread crumbs.</li> <li>1 desired, marinate chicken in wine for 45 min. Mix seasonings in bread crumbs.</li> <li>1 desired, marinate with honey, then bake in 350° F. oven for 30 min.</li> </ul>	longer. Serve hot or cold. Serves 4 650 cal. per serving Source of Vitamins A, B RECIPE BY EVEREST PRIETO Tested in THE AMERICAN HOME KITCHENS Note: Chicken is an added treat when served with almond rice. This chicken can be		• Fill a heavy frying pan 3/3 full of water, add 1 tsp. salt and 1 tsp. vinegar, let come to a boil. Reduce heat. Break each egg separately into a saucer and slip carefully into the water, using an egg poacher to keep the eggs in even rounds, or trim the eggs dater poaching. The white should be firm and the yolk creamy soft. Remove carefully the addition is			<b>CHAUDFROID SAUCE</b> • Melt $V_i$ lb. butter in a double boiler, add 6 ths. flour and blend. Add $1V_i$ cups chicken stock, stirring constantly until mixture boils. Soften 2 ths. gelatin in $Y_i$ cup water and add to hot sauce. Cool. Spoon over cold canned ham and repeat until ham is covered. Chill. Decorate with cooked carrots, black olives, green pepper, and a stem of parsley. Glaze with a clear glace.	<b>MEAT GLACE</b> • Soften 1 ths. gelatin in $\sqrt{4}$ cup water, dissolve in 1 cup boiling water off flame. Do not let liquid boil. Add a pinch of salt and 1 ths. white vinegar. Cool. Gradually pour over ham. If meat drippings or stock is used instead of water, cool and skim off all fat. Strain through fine strainer or cheesecloth. (This makes a better flavored but darker glace.)
• noney tried chicken	<ul> <li>1 2½-lb. fryer, cut in pieces</li> <li>1½ cups sherry wine (optional)</li> <li>1½ cups flour</li> <li>1½ cups bread crumbs</li> <li>½ tsp. salt</li> <li>If desired, marinate chicken in wine fo</li> <li>Dredge chicken in flour, dip into eggs, th</li> <li>at 300° F. until brown. Brush with hone</li> </ul>	longer. Serve hot or cold. Serves 4 650 cal. per serving RECIPE BY EVEREST PRIETO Te Note: Chicken is an added treat when server	• eggs in aspic	<ul> <li>Fill a heavy frying pan ¾ full of water, add 1 tsp. salt and 1 come to a boil. Reduce heat. Break each egg separately into a saucer into the water, using an egg poacher to keep the eggs in even rounds, after poaching. The white should be firm and the yolk creamy soft.</li> </ul>	from water with a buttered saminate, of $\frac{2}{3}$ cups of cold water. Heat $1\frac{1}{3}$ cups con and 1, ths. lemon juice. Pour part of as firm, place egg carefully on aspic and gat the eggs with the rest of the cooled aspic the eggs in rounds and chop leftover enough for 4 poached eggs.	<ul> <li>chaudfroid sauce</li> <li>meat glace</li> </ul>	<b>CHAUDFROID SAUCE</b> • Melt $\mathcal{V}_{A}$ lb. butter in a double boiler, add chicken stock, stirring constantly until mixtu water and add to hot sauce. Cool. Spoon o ham is covered. Chill. Decorate with cooked a stem of parsley. Glaze with a clear glace.	MEAT GLACE • Soften r tbs. gelatin in ¼ cup water, dissolve in r cup boiling Do not let liquid boil. Add a pinch of salt and r tbs. white vinegar, pour over ham. If meat drippings or stock is used instead of water, c all fat. Strain through fine strainer or cheesecloth. (This makes a but darker glace.)

1 . 1

.

# he pie crust you stir and roll

No cutting in shortening <u>Pour</u> delicate Wesson Oil for flaky, tender pie crust <u>every</u> <u>time</u>





art for modern Stir-N-Roll pie crust: sson Oil and cold milk into measuring pour all at once into flour. There's ng out shortening, no packing to DelicateWesson Oil *pours* to measure y. It is *instant* shortening with all hless delicacy of finest salad oil.



No cutting in shortening—just stir to mix. Wesson is sparkling clear shortening in its purest liquid form. It blends instantly and evenly. Wesson, remember, is the only shortening so sparkling pure and mild, it is America's favorite salad oil. Your assurance of delicate flavor and lightness in all you bake and fry.



Wesson Oil keeps pure and delicate at higher baking temperature than any other leading shortening. So your pastry is certain to be delicate in taste and texture. Even beginners bake Stir-N-Roll pie crust deliciously flaky and tender. And it keeps its tender crispness even with fillings you store in the refrigerator.

#### STIR-N-ROLL PIE CRUST 11/3 cups sifted all-purpose flour, such as Gold Medal

- \*1 teaspoon salt
- 1/3 cup Wesson Oil
- 3 tablespoons cold milk

Heat oven to 475° F. (very hot). Mix flour and salt. Measure Wesson Oil and milk into same cup (but don't stir). Pour all at once into flour. Stir until mixed. Press into ball. Flatten slightly. Place between 2 sheets of waxed paper, 12" square. Roll out gently to edges of paper. Dampen table top to prevent slipping. Peel off top paper. If dough tears, mend without moistening. Lift paper and pastry by top corners. Place paper-side-up in 8- or 9-inch pie pan. Peel off paper. Ease into pan. Flute edge. Prick pastry thoroughly with fork. Bake 8 to 10 minutes.

#### CHOCOLATE WHIPPED CREAM PIE

Fill baked pastry shell with your favorite chocolate filling. Chill in refrigerator. Top with whipped cream. Sprinkle with crushed peppermint stick candy. Chill in refrigerator until ready to serve.

For double crust, use 2 cups sifted flour, 1½ teaspoons salt,\* ½ cup Wesson Oil, and ¼ cup milk. Mix and roll as for single crust. Bake as directed in filling recipe.

\*When using Gold Medal Self-Rising Flour, omit salt. Reduce baking temperature 50°.





## Elegant eating

... this new hash made from oven-roasted beef


The way you'd fix a company dish . . . is the way Mary Kitchen makes this hash. Choice fresh beef is oven-roasted to a crusty brown. This roasted beef, with its savory pan juices, is blended with firm white potatoes, subtle seasonings. It's company-good! Mary Kitchen Roast Beef Hash

Suggestion: heap Mary Kitchen Roast Beef Hash in hollowed firm tomatoes. Bake about 20 minutes at 375°.



### **American Home Recipes**

(Family Food, pictured in color on page 84)





### How to find time for your mate by KitchenAid

Actually you're still the same person you were when you married... you still like to go places together...do the things you used to do...or maybe ask somebody over. *But* what about those everlasting stacks of dirty dishes?

Simple! Let KitchenAid take over... automatically, to give you the time to do all those things, together! But, why a KitchenAid? Aren't dishwashers pretty much the same?

You might ask your friends who own a KitchenAid...or a dealer... why a KitchenAid is different! They'll show you how it *washes* and *rinses*—with the big, exclusive Hobart revolving wash arm that works so thoroughly...the only dishwasher that washes odd shaped pieces like gravy boats, salt and pepper shakers or crystal chandelier parts. It dries—with a separate power-blower that leaves no cloudy areas. No other dishwasher has these exclusive features.

'Nuff said. Except, of course, that your new KitchenAid comes in any style you wish. So you can be sure it will fit your kitchen as it fits your way of life—beautifully!

For information, write Dept. KA, KitchenAid Home Dishwasher Division, The Hobart Manufacturing Co., Troy, Ohio. Canada: 175 George St., Toronto 2.



The World's Largest Manufacturer of Food, Kitchen and Dishwashing Machines HAKO TILE FLOORING



HAKO Coralite VM-89 and Veined Ebony VM-75 Vinylflex Floor Tile.

Veekend remode

### You, too, can install this inexpensive luxury

... and you can be your own decorator with the many fashionable colors of Hako Vinylflex Floor Tile. It's flexible, resilient, vinyl plastic tile that resists the wear of busy households. Dirt will not "wear-in" and the everlasting colors will not "wear-off". Lustrous, durable VINYLFLEX lends a friendly, cheerful atmosphere to every day living ... it is the ideal floor covering for every room in your home. Let us help you plan a Hako floor and show you how to install it yourself. Write to Box A. H. 856, Newburgh, N. Y.

### HAKO BUILDING PRODUCTS

TSION OF MASTIC TILE CORP. OF AME

Houston, Texas, Long Beach, Calif., Joliet, Ill., Newburgh, N.Y.

◇ FLOOR TILE in Vinylflex, Poly-Krome, Parquetry, CorkAtile, ( Asphalt, Rubber, Vinyl, Cork ◇ CORONET PLASTIC WALL TILE

### **American Home Recipes**

(Family Food, pictured in color on page 84)

202	14 tsp. salt Cantaloupe balls 3 sprigs fresh mint or 1/4 tsp. dried mint Honeydew melon balls	<ul> <li>Combine all ingredients except melon balls in sauce pan and boil for 15 min. or until temperature of syrup reaches 220° F. Pour over melon balls. Chill for several hours.</li> </ul>	Yield of sauce: about 1 cup 775 cal. per recipe Traces of Vitamins A, C	Tested in THE AMERICAN HOME KITCHENS	Note: Sauce especially good on watermelon, cantaloupe, honeydew melons, and fresh pineapple.	
• zippy tomato starter Preparation time: 5 min.	2½cups (1 No. 2 can) tomato juice¼ tsp. prepared horseradish½tsp. pepper½¼tsp. ground caraway seeds (optional)¼tsp. salt¼tsp. salt	osodium glutamate 1 juice	• Combine all ingredients, chill well, and serve. (Caraway and celery seeds can be ground in a pepper mill.)	Yield: 2½ cups 130 cal. per yield Source of Vitamins A, C	Originated in THE AMERICAN HOME KITCHENS	

94

## FOR MEN ONLY! (ing-Size Cook-Out Set

### New Flavor Ideas for BACKYARD BANQUETS

DURKEE'S SEASONING SALTS



VIRGINIA COATES.

#### **Garlic or Onion Bread**

Cream ¼ lb. Durkee's Margarine and 1 tsp. Durkee's Garlic or Onion Salt. Slice French Bread diagonally, without cutting through bottom. Spread seasoned Margarine between slices. Wrap in foil. Heat 20 min. in 350° oven, or warm on edge of grill. For variety mix Durkee's Margarine with one of the following:

1 tsp. Durkee's Celery Salt ½ tsp. Durkee's Ground Sage 1 tsp. Durkee's Chill Powder and 1 tsp. Durkee's Garlic Salt ½ tsp. Durkee's Ground Thyme

DURKEE'S SPICES



#### **Deviled Hamburgers**

- 1 lb. ground beef
- 1/4 cup catsup
- 1/2 tsp. Durkee's Chili Powder
- 2 tsp. Durkee's Famous Sauce 1 tsp. grated horseradish
- Dash of Durkee's Black Pepper 1 slice bread, moistened with milk

1/2 tsp. Durkee's Onion Salt

1/2 tsp. Durkee's Flavor Salt

I Sice bread, muistened with milk

2 tsp. Durkee's Worcestershire Sauce

Combine ingredients, mix lightly with fork until blended. Form six patties, handling lightly. Broil on outdoor grill for about 5 minutes on each side. Serve on warm hamburger buns.

### DURKEE'S MARGARINE



#### Foil-roasted Corn

Remove husks from corn. Brush each ear of corn generously with melted Durkee's Margarine and sprinkle with salt and Durkee's Black Pepper. Wrap each ear in freezer-weight aluminum foil and roast 15 to 25 minutes over hot coals. Turn frequently.

DURKEE'S FAMOUS SAUCE



Quick Deviled Eggs 6 hard-cooked eggs 4 Tbsp. Durkee's Famous Sauce

Slice hard-cooked eggs in half lengthwise. Remove yolks. Add 4 Tbsp. Durkee's Famous Sauce to each six yolks. Mash until smooth. Refill whites. Chill, garnish with Durkee's Paprika.

DURKEE'S SALAD DRESSINGS



#### **Potato Salad Supreme**

Combine 4 cups cubed boiled potatoes, <sup>1</sup>/<sub>3</sub> cup chopped green pepper, 2 chopped hard boiled eggs. Add <sup>1</sup>/<sub>4</sub> cup Durkee's Famous Sauce, <sup>3</sup>/<sub>4</sub> cup Durkee's Mayonnaise or Whipped Salad Dressing, 2 tsp. Durkee's Onion Salt, <sup>1</sup>/<sub>4</sub> tsp. Durkee's Paprika, 1 tsp. Durkee's Celery Seed. Mix lightly, garnish with Paprika.

Copyright: The Glidden Company, 1956





2 labels from prkee products Bound to please the expert or the "first time" backyard chef, this deluxe Cook-Out Set consists of king-size, 16" long, carving knife, two-tine fork and wide-blade offset spatula. All are made of heavy-gauge, highly polished stainless steel with extra-long brassriveted rosewood handles. To keep it handy, set comes with genuine leather "hang-up" thongs.

SHOWN

5/8 ACTUAL SIZE

Keep Durkee flavor favorites handy, too! The secret of any successful Backyard Banquet is skillful seasoning . . . so stock up now on Durkee's Spices, Seasoning Salts, Famous Sauce, Margarine and Salad Dressings. You'll find Durkee's seasonings and ingredients "perfect companions" for your outdoor foods.


#### To get your Cook-Out Set...

Send only \$2.50 in check or money order with 2 labels from any Durkee product to:

Durkee Cook-Out Set, Dept. A, Box 17D, Springville, N. Y. Offer void wherever prohibited, taxed or otherwise restricted. Allow 3 weeks for delivery. Offer expires December 31, 1956.







### Create a "living-room" kitchen with Hotpoint Customline Built-ins

Bring all the warmth and charm of your living room into your kitchen with Hotpoint Customline Appliances. Yesterday's drab, workaday kitchen can now be a colorful, comfortable center for family fun and entertainment. The cost is far less than you'd imagine. And on every hand you'll enjoy work-saving Hotpoint electric appliances – the finest obtainable.



surface cooking sections with lighted pushbuttons, or a single top with 4 Calrod<sup>®</sup> units. Automatic griddle and french fryer also available.

Choose a pair of Hotpoint 2-unit

Build-in your Hotpoint Super Ovén-or the new BI-LEVEL double oven-at your height of convenience. Both have eye-level automatic controls, and are available with a window and the Rota-Grill for indoor barbecues.

Hotpoin


Every day's a holiday with



If you're building your dream home, or buying a new home, insist on having a Hotpoint "livingroom" kitchen included in your mortgage. If you're remodeling, terms to suit your needs can easily be arranged. Talk it over with your builder, architect, or Hotpoint Customline Dealer soon.



Customline • Ranges • Refrigerators • Automatic Washers • Clothes Dryers • Dishwashers Disposalls® • Water Heaters • Food Freezers • Air Conditioners Hotpoint Co. (A Division of General Electric Company), Chicago 44



Even your Hotpoint refrigerator

can be built-in, out of the way and

convenient. Both one- and two-

door models, in varying capacities,

boast every modern convenience

feature. And they cost less to buy and install than other built-ins. With your Hotpoint built-in

dishwasher, the touch of a button

puts a full day's dishes behind you.

And everything-dishes, glass, sil-

ver, pans-comes out Spot-Less.

## **CHECK LIST FOR REMODELERS!**

When you come right down to it, remodeling is a *personal* problem. No two cases are exactly alike. Of course you can get plenty of sound advice—from reading, from bankers, builders, decorators, architects, and realtors. And it's wise to consult as many of these sources as you need to.

But the ultimate decision must be made by you in the light of what you know about yourself, your home, and your neighborhood.

Before you decide whether remodeling is for you, you'll undoubtedly ask yourself many questions. You owe it to yourself to get the answers straight.

#### Is remodeling worthwhile?

The answer to this question could be yes, or it could be no. Let's see which answer applies under various conditions:

Remodeling is worthwhile if . . .

• You're happy with your house and site, and your neighborhood has the beauty, convenience, and facilities that make it a good place to live. Remodeling should pay off in even greater happiness.

• It would cost too much to build or buy another house. Perhaps you want to change houses, but upon investigation you find that everything else is too expensive. If there are no really compelling reasons for moving, you can probably achieve the kind of home you want by remodeling.

• Your aim is to remodel and sell at a profit. Let's suppose you're going to have to move. Obviously you want to sell fast and to get as much money for your old house as you can. If remodeling

#### STANLEY SCHULER

can help you dispose of your property quickly, and even net you several hundred dollars above the cost of remodeling, then of course it's worthwhile.

On the other hand, remodeling is not worthwhile if . . .

• Your house is not basically sound. Naturally, it's possible to rebuild *anything*. But the question you should ask is: "Is it economically feasible?" Certainly, if the structure is so hopelessly weakened that a new building is called for, the job is hardly worth tackling.

• You're contemplating selling an out-of-date ordinary house. There are a lot of "if's" to consider on this score, but if the house is completely nondescript in style, it is not likely that you will get your money back out of remodeling. Because in the eyes of a prospective purchaser, an old house is usually an old house, no matter what.

• You're going to sell, and the new-house market is glutted. In competing for buyers, an old house doesn't have much of a chance against a new one. Of course, it's a good idea to fix up the obvious bad points of the old place, but major remodeling is not recommended.

• The neighborhood has deteriorated beyond redemption. But don't forget this: if you and your neighbors are willing to make the effort, you can revitalize almost any neighborhood. It's been done. And this year and in the years ahead, it will be done many times more. Powerful forces banded together under the imposing title of American Council To Improve Our Neighborhoods CONTINUED ON PAGE 115

The prettiest street in town

家家

ain the same striking beauty for your home that so many architects prefer in creating smart *new* neighborhoods. It's easy when you remodel with genuine red cedar shingles and shakes. Surprisingly economical, too, because these versatile modernizing materials go on right *over* your present roof and walls. With a thick new roof and colorful walls of cedar, your home will look younger . . . provide generations of carefree service . . . insulate against sun and storm . . . and have the refreshing appearance that means *quality*. With all this, cedar shingles and shakes remain *the lowest cost luxury building material on the market*. Your home-clad in cedar - can take on all the contemporary good looks of "the prettiest street in town." Plan, *now*, to combine the natural, textured beauty of a cedar shingle roof with luxurious walls of cedar shakes.

FOR THREE INFORMATIVE PLANNING BOOKS, ADDRESS

... shows how

dramatically you can modernize your home with cedar shingles and shakes



### is the secret formula for Frit<sup>®</sup> that makes Rheemglas a better glass-lined water heater

The quality of any cake begins with the batter. And so it is with Rheemglas—only much more so. For no kitchen measuring spoon could ever weigh ingredients down to eight hundredths of a single percent—as Rheem engineers do. And no kitchen mixer could ever blend silicates, sand and other chemicals with water so thoroughly, grind them to such a silken-smooth and syrupy batter, as our pure porcelain grinding ball mills do. Then, so that only the finest Frit will bear the name of Rheemglas, every small batch of batter undergoes exhaustive laboratory tests before it's finally approved for the inner walls of water heater tanks.

Too much care? Not when the corrosive, tough water chemicals found in every tankful of hot water in *any* home are watching and waiting for a sign of weakness—for a chance to slip by the lining and start to work on the steel tank itself. Rheem takes this extra care to build extra life into its water heaters for you so you can have all the hot water you want, and need, for a long, long time.

\*Frit—a mixture of silicates and other chemicals which, when applied to inside of water heater tanks and fired, forms a porcelainlike coating.

#### A COLORFUL NEW LINE ...


including the Rheem Coppermatic, the finest water heater money can buy, with pure copper inner tank for long life in any area. Also galvanized models at medium prices, suitable for most water areas. Color-styled water heaters you'll be proud to put anywhere in your home available in 20- to 100-gallon capacities that operate economically on natural, mixed, manufactured, or L-P (Butane Propane) Gases. Electric models, too. Your Rheem plumber-dealer listed under "Water Heaters" in the yellow pages of your phone directory, has the full pennies-per-day story for you.



Rheemglas Coppermatic Galvar

SWITCH IN TIME, SWITCH TO RHEEM

YOU CAN RELY ON RHEEM . . . LEADING PRODUCERS OF AUTOMATIC STORAGE WATER HE Seattle, South Gate, Calif., Houston, Chicago, Sparrows Point, Md. Also AVAILABLE IN CANADA, ALASKA AND HAWAIL



#### o bring new comfort and convenience to your home

Look at these Rheem products before you buy...

Nº F	-	2
-	And and the owned	
E		1000
-		- tours
24		TEIT
	Constanting of the second	LINEL

Summer Air Conditioning -revolutionary new Rheemaire uts the operating cost of cooling our home almost in *half;* "Year Rounder" combination furnace and ir conditioner; plus a complete line f water- and air-cooled add-on ponditioners and window units.

Furnaces complete ne, gas- or l-fired, high-



bunterflow models, plus space eaters of the floor, wall or small pace type. You can get Rheem eat to fill any need—fit any space.



new, dramat-ally styled ranges with 3-way elect-A-Broiler. Enjoy true "cus-m" cooking in a broiling com-rtment that quickly becomes a tisserie with two spits, a regular ill broiler, or a deep pan broiler r barbecung.

**Built-in** as oven nd surce units,



th automatic controls, available four decorator colors. Surface its designed for any type gas-into top of any standard 24" binet of steel or wood. Oven can installed in brick, wood or aster wall.

#### Rheem

edgewood Clothes Dryers sorelectric),


the most delicate fabrics even lons, orlons. The Wedgewood rs up to 20 lbs. of regular clothes the same time it is drying your icate fabrics.



Water Softeners with fifteen models

et anything from a semi-omatic tank to a Rheem softener t does everything . . . so com-tely automatic you don't even t opush a button!





Remember the last expansion-attic bathroom you saw? Was it small and dingy? Well, that's not always the case. Just look at this expansion attic. It holds a master bedroom, but sufficient space was set aside for a comfortable bath. There's plenty of light in the bathtub area because glass panels have been set in between roof rafters. Double wash basins and sliding doors between bath area and dressing room make it most practical. See "Where Credit Is Due," page 120



PLEASE TURN THE PAGE

to impt







Floor is a random mixture of Light, Medium and Dark. Light shades on wall.†

### Now everyone can afford the practical luxury of New Kencork

Decorators are giving a new, light touch to luxurious floors and walls today. They're doing it with New Kencork ... the natural cork flooring in lighter shades. It's so lovely to look at; so practical to care for, with a new plastic-fortified factory finish. It's flexible, ideal for remodelling; especially over old wood floors. New Kencork brings you step-softening, slip-resistant luxury underfoot plus a famous reputation for long years of carefree wear. See New Kencork now at your Kentile, Inc. Dealer's. He's listed under FLOORS in your Classified Telephone Directory.



Couple at left are installing New Kencork's economical 1/8" gauge in 6"x12" tiles. An average 8'x10' floor, easily self-installed, costs approximately \$43.60.

TKENCORK TILE SIZES: 6"X12", 9"X 9", 12"X12", 12"X24" THICKNESSES: 1/8", 3/16", 5/16

\$1956 KENTILE, INC., B'KLYN 15, N.Y. \* KENTILE \* KEN-CORK \* KENRUBBER \* KENFLEX \* KENFLOR \* KENROYAL

**KENTILE FLOORS** 

\*REG. U S. PAT. OFF

by the makers of



BATHROOMS



The sink in this old bathroom looked like a bird bath, and other weren't much better. Tiling did conceal clawfoot tub, but it was a "ma arrangement. Now compact modern fixtures make room seem larger. more space to hang towels . . . better lights . . . plastic-finished har walls. Sliding glass panel enclosing tub and shower adds a glamou







## Fir Plywood compliments your good taste .... fits your plans and your budget

Imagine this smart fir plywood Storage Unit\* in your home. It only looks expensive. That's the nice thing about fir plywood. It offers so much for so little.

Want custom-quality Occasional Furniture\* like this at low cost? It's easy to make your own with fir plywood and inexpensive ready-made legs you can get at your lumber dealers. He has plans\* too. Live alone when you like it - in estate comfort behind the privacy of an Exterior fir plywood patio fence. Sturdy fir plywood Landscape Fences and Windscreens\* are a decorative asset to your garden.



## Make home improvements family-fun jobs! Do-it-together with easy-to-use Fir Plywood

Fir plywood's made to order for modern young-at-heart families who plan and work together. Helps take the work out of woodworking, makes experts of amateurs Here's something new in leisure living. Exterior fir plywood *Sun Sleds*<sup>\*</sup> that let you loaf in style. Strong, rugged, designed to last for years. Make a set this weekend; your lumber dealer has plans.

Fir plywood is real wood in large, light, easy-tohandle panels. Sizes and grades for every job – inside and out-plus smart textured panels. Always look for the DFPA-Industry quality grademark.

on NBC-TV HOME Arlene Francis and Hugh Downs show why

You can Afford Expensive Ideas with Fir wood



SEE YOUR LUMBER DEALER or mail coupon for FREE FIR PLYWOOD "Do-it-together" PLANS

IDEAS FOR YOUR HOME ROM NBC-TV

\* Every lumber dealer now has these three new illustrated plans folders. Complete plans, easy step-by-step instruction for making all items shown above - plus scores of other building and remodeling plans and ideas. All are architect-designed and planned for easy building with inexpensive fir plywood.

	IR PLYWOOD ASSOCIATION ma 2, Washington, (Good USA Only)
Please send me Plans Folders chi	FREE Fir Plywood "Do-It-Together"
Ideas for Built-Ins	Ideas for Furniture Ideas for Outdoor Livin
Name	
Address	

### Ask the man who knows ...



## "How do you pick a durable paintbrush that'll do an easy, streak-free job?"

LEO B. SMITH, Smith Decorating Co., Hammond, Ind.



"When customers ask my help in choosing paintbrushes, I point out that you judge a brush by its bristles," says Mr. Smith.

"I show my customers that really fine brushes have bristles with long, tapered tips and flagged or split ends. Furthermore, the bristles are of different lengths and are formed to a full head. To demonstrate, I show them a well-made brush with Du Pont TYNEX nylon bristles. "Brushes with TYNEX nylon bristles come in all sizes including the handy, narrow widths. What's more, your brush is easy to clean, when it's made with TYNEX, which means you'll be able to use it and re-use it and always get top results.

"When you see the trademark TYNEX on the handle," I tell my customers, "you're sure you're getting the best. So, next time you buy a paintbrush, ask for a quality brush bristled with Du Pont TYNEX nylon. You'll be glad you did."



BETTER THINGS FOR BETTER LIVING

## Here's why brushes with Type Ex nylon bristles do a better job



1. PICK UP MORE PAINT! Actual photograph shows how smooth-flow, tapered TYNEX nylon bristles are tipped and flagged for better paint pickup—pickup unsurpassed by any bristles.



2. FLOW IT ON SMOOTH AND EVEN! You can do streak-free work with any paint, varnish or lacquer...on any surface. And TYNEX bristles last 3 to 5 times longer than natural bristles.



3. CLEAN IN ANY SOLVENTI When you're finished, just dip the brush in cleaner recommended by the paint manufacturer. Paint loosens readily, can be thoroughly rinsed out.

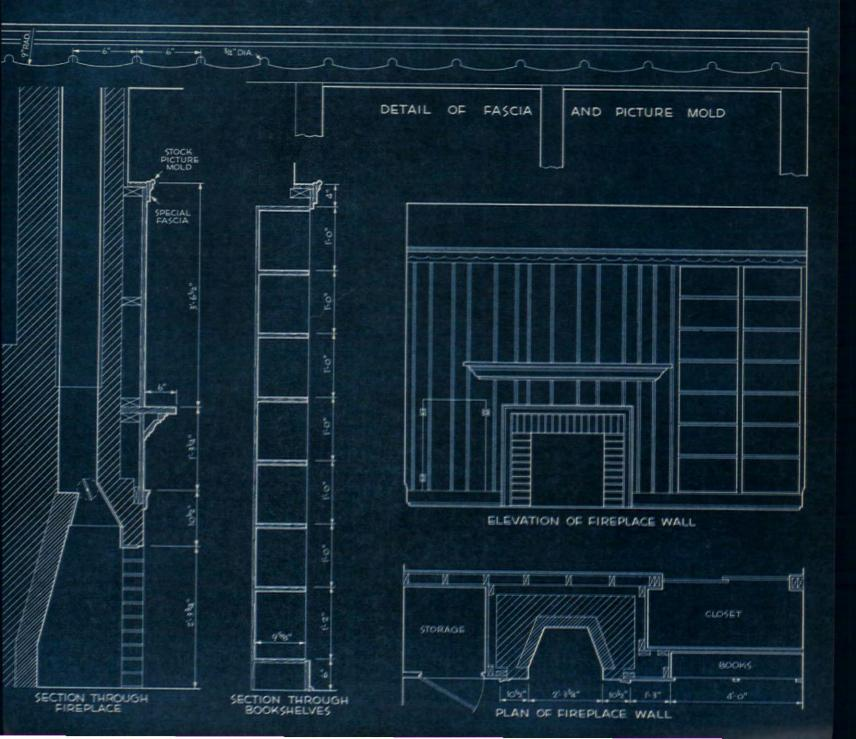


4. LOOK FOR "TYNEX" ON THE HAN Leading manufacturers use TYNEX n bristles in their finest brushes. . remember, TYNEX bristles carry Good Housekeeping Scal!



## FIREPLACES

food, bad or indifferent, a fireplace in your living room is most likely the room's focal I point. If your fireplace is bad or indifferent, chances are you can improve it without too much trouble. On these pages we show several fireplaces that have gone through successful remodelings. This fireplace in the David A. Brown home in Cincinnati, Ohio, needed repairs, and at the same time its opening was enlarged. Then Colonial paneling was installed. Bookshelves at right of fireplace cover old front entrance hall door. The space behind the paneling at left of the fireplace is now a storage area. But in most cases, the basic fireplace structure needn't be touched. The remodeling consists simply of a new mantel and frame around the opening.



Two-Sided Broadloom for Double Wear

> Monthly Payments If You Wish

## How OLSON Carpet Magic Saves You up to 1/2

Write Now and we'll send you a Special GIFT OFFER (an \$8 to \$24 Extra Value) together with the big, beautiful, Free Olson Rug and Carpet Color Catalog that tells how the ...


Valuable Materials in your Old Rugs, Carpets, Clothing, etc., are scientifically reclaimed like new, sterilized, shredded, merged, pickered, bleached, blended with choice NEW CARPET WOOLS, then redyed, respun into yarn, and, in 3 days, woven into luxurious, new, deep-textured Reversible Broadloom Rugs or wall-to-wall Carpeting, lovely enough for even the finest homes. (9 x 12 ft. Olson Rug weighs 46 lbs., not 32 lbs.)

Choice of 44 New Colors, Patterns, regardless of colors in your material; any size, seamless up to 18 feet wide, any length: Solid Colors Embossed Effects Leaf, Scroll Florals Tweed Blends Early American Oriental Ovals

> Factory to You. Send your material at our expense. We Guarantee to please or pay for your materials. Over 3 million customers. Our 82nd Year.


**FREE** America's Greatest Money-Saving Rug and Carpet Style Catalog and Free Wool Offer OLSON RUG CO. K-4, — Chicago 41, III. — or 15 W. 34th, N.Y. City or 209 Post St., San Francisco Mail beautiful color Catalog and Gift Offer, free to:

Town.....State.....





WHAT'S WRONG WITH THIS ROOM? Not a thing, except that owners, the David A. Wallaces of Orinda, California, wanted a ern room. So they completely restyled the room. The biggest che was made in the fireplace. Originally Colonial, it was built of h with a wood mantel and scalloped metal canopy. It seemed balance, though centered on wall, because of windows at



THE WALLACE LIVING ROOM REVISITED looks as if it is in ferent home. But it isn't. The most fundamental change is extended, modernized fireplace that reaches into one corner to the room seem wider. Fireplace is faced with strips of ble cork. Frame around fireplace opening is copper, and hearth is ished brick. Rest of room furnishings are modern in style. harmonize with this new fireplace. Now the Wallaces *enjo* room that Pearl Bank Steward, a Klaus Pfeffer associate, desi PLEASE TURN THE

104



**Free to Your Friends** 

Just write their name and address in margin or on postcard and we will mail Money-Saving Rug Book and liberal New Wool Gift Offer, FREE.

## Vouldn't you rather emodel with Crane? (costs no more)

nost any bathroom will look bright and new the first few months. The important question

-how will it look years from now? If you remodel with Crane, you know the wer. Crane fixtures are styled by famed deher Henry Dreyfuss to look fresh and modern rs longer. (They'll operate like new years ger, too.)

and don't overlook this fact. When you equip ir home with Crane, you increase its value far re than the amount you invēst. Ask your nds in the real estate business.

'he best part is—you pay no more for Crane lity. Any wonder more people prefer Crane? n't you?


#### ANE CO.

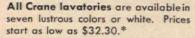
South Michigan Avenue, Chicago 5, Illinois ES • FITTINGS • PIPE • KITCHENS • PLUMBING • HEATING



August is Plumbing-Heating-Cooling month. Ask your Crane Dealer about the special home improvement services he is offering.







**1** Drexel Bathroom Suite. Here's an exciting bathroom that gives you luxury at moderate price. The beautiful Drexel lavatory and water closet with Criterion tub in Pale Jade.

**2** Criterian. Most luxurious lavatory made. Winner of Gold Medal Award from Architectural League of New York.  $21\frac{1}{2}$ " x  $17\frac{3}{4}$ " size. Shown in Sky Blue. Prices in white start at \$120.50.\*

**3** Oxford. Here's a lavatory in the most popular of all Crane Colors— Shell Pink. Rectangular basin, recessed control panel. Prices in white start at \$51.80.\*


\*Suggested consumer prices, ready to install. All lavatories are lustrous vitreous china, tub is porcelain enameled cast iron. Controls feature Crane's exclusive Dial-ese faucets-close with water pressure, not against it.



ENJOY LIFE MORE

ON FLOORS!

FIREPLACES



The style of this white marble fireplace didn't suit the Jonathan Aleys, and they didn't want their fireplace to jut out so far into the room. So they remove the marble, then brought the wall farther out with fur ring strips, insulating material, and #2 pine paneling

The Aleys' new mantel and facing around new bricks fireplace opening are of clear pine. This was put after the new wall had been stained to the desired col and covered with a coat of clear, slow-drying lacquer. A joints of the shelf, facing, and molding are glued. Wi suitable adornment, fireplace became room's focal point


Vina-Lux floors express the modern way of family living with beautiful simplicity. They're warm and casual..easy to live with, yet so elegant in styling and color you know they're always fashion right.

And whether you're relaxing in the family room, or entertaining in the den, don't worry about spilled foods or liquids. They can't hurt this durable vinyl-asbestos floor. Vina-Lux stays "ready for company" with little cleaning . . no waxing. See how little it costs to own this wonderful, resilient tile floor.

> Floar shown: Coronado — just one of 21 superb Vina-Lux colors. See them at your local dealer or write us for descriptive color folders.

AZROCK PRODUCTS DIVISION

UVALDE ROCK ASPHALT COMPANY 511C Frost Bank Building • San Antonio, Texas



Outdoor chairs and tables too He builds with WELDWOOD WATERPROOF GLUE

100% waterproof-that's new Weldwood Waterproof Glue. Completely unaffected by mold, cold, heat, etc. Rely on it for all gluing jobs on boats, in basements; mending fishing rods, etc., making outdoor furniture. ¼ pts., \$1.00. Also in pts., pts., gals.

or household patch-ups, Mother's pet s fast, convenient PRESTO-SET®!

he ready-to-use, all-around ousehold glue. This non-stain white glue sets fast. Bonds ke magic, any combination f wood, leather, paper, loth. Clean to work with. n new, easy-to-use plas-c dispensers, 19¢, 29¢, 9¢ and larger.

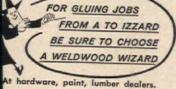
#### ASTIC RESIN GLUE helps Joe irn out shopwork like a pro!

referred by "pros", it's merica's most popular ood glue. Makes glued ints that are actually onger than the wood it-if. Easy-to-use powder Easy-to-use powder. ghly water-resistant, in-proof, rot-proof. 15¢, ¢, 65¢ and larger.

old Everything! You bet I do h CONTACT CEMENT," says Sister Sue

WELDW

1 home uses! Revoluhary new nail-less way to tall wood wall panels. w improved way to in-l Micarta-type surfacing hout clamps or presses. 40¢, 70¢, up. Ask for dwood Contact Cement.



### REE! HELPFUL LEAFLETS

ITED STATES PLYWOOD CORPORATION x 525, New York 46, N. Y. x 525, New York 50, 11 AH8-6G nd me leaflets on: AH8-6G Weldwood Waterproof Resorcinol Glue Weldwood Presto-Set Glue Weldwood Plastic Resin Glue Weldwood Contact Cement Zone\_\_\_State. 

## **Gyps at Work**

(Begins on page 16)

plumber, or fix the holes yourself. Get a building permit. In most towns a permit is required for any work involving structural changes. If you don't get one and your activity comes to the attention of the building inspector, you may expect to be penalized. You may even be forced to tear out all the new work.

Observe local building and zoning codes. Building codes may sometimes seem unreasonable, but if you violate them you're in for trouble. The same goes for zoning codes.

heck local union rules. It's not likely to happen, but if you act as your own contractor, you might have problems if you employ union and non-union labor together. Or in some strong labor areas, you might find yourself caught in the middle of a jurisdictional fight between unions.

Don't sign a "completion certificate" until the job satisfies you.

Beware of the door-to-door salesman with a fancy deal. One of the favorite rackets is an offer to supply a new roof, or new siding at less than cost if you let your house be used for demonstration purposes. Some unscrupulous promoters even offer to pay you a commission on each job they get as a result of showing your "display house" to others. You almost always wind up with an inferior job at high cost. Your house is probably never used for display, so you get no commissions. And you find that your neighbors were offered the same deal.

Be wary of fantastic bargains. It's true that reputable dealers and manufacturers occasionally offer fantastic bargains. These are perfectly legitimate. But if the bargain is offered by an unknown, go slow. If you are lured into a store, you may find that you can't buy the advertised bargain, or that there is something definitely wrong with it. The Better Business Bureau says: "No homeowner should enter into any transaction with a firm that refuses to sell the merchandise it has offered, and which attempts instead to high-pressure him into switching to a higher-priced item."

Check up on surprising product claims. If an unknown firm claims that its product will do things that have never been done before, consult a reliable dealer, or a friend who has used the product.

Deal with an installing dealer if possible. Suppose you buy materials from one firm and the installation from another, and something goes wrong with the installation. The dealer may blame it on the installer while the installer blames it on the dealer's product. You can usually avoid this problem if the product is sold and installed by one firm. If you must deal with two firms, be sure they are familiar with each other and be sure that both are reliable. THE END

## **New Myers "HK" Ejecto Water System**

Big news for everyone beyond city water mains

1/3 and 1/2 horsepower Capacities to 720 gallons per hour Both deepand shallowwell models available



NEW MYERS "HK" EJECTO PUMP, with exciting new advanced design features, delivers the most from your well at the least cost.

An abundance of water ... plenty of pressure always at your fingertips in the house or out of doors



#### MYERS NEW "HK" WATER SYSTEM OFFERS YOU ...

WHISPER QUIET! The dynamically balanced, all-bronze im-peller and nylon venturi are the only moving parts, assuring vibration-free, quiet performance.

HIGH PRESSURES ! Set it for peak pressures without fear of oper-ating difficulties. Plenty of pressure for satisfactory operation of modern home appliances.

TROUBLE-FREE PERFORMANCE! All parts exposed to water are made of corrosion-resistant nylon, stainless steel, plastic or bronze.


EASY TO SERVICE! Dismantles completely in five minutes. Easy access to all vital parts for inspection. No lubrication required.

COMPACT, EASY TO INSTALL! Requires a minimum of floor space. Deep-well model may be installed either horizontally or vertically. Available with 11-, 21- or 42-gallon tank.

FASTEST AUTOMATIC PRIMING! Minutes faster even where there's a long horizontal offset suction line.

Designed and built by Myers... famous for quality products since 1870. The Myers complete line includes: Ejecto, Submersible and Plunger Pumps . Water Softeners and Filters • Garden Sprayers • Agricultural Sprayers • Irrigation Pumps

S




the state and and and and the state that the state and the state and
FREE! Write today for a folder explaining all the details of the exciting new "HK" Ejecto Pump, the latest addition to the Myers high quality line. Write to: The F. E. Myers & Bro. Co., 1008 Orange Street, Ashland, Ohio. In Canada: Kitchener, Ontario.
N

ity	State
reet	and the second second
	the second s
HALL C	




## STORAGE

See "Where Credit Is Due," page 12



Before the Sid Averys of Sherman Oaks, California, decided to add storage space to their bedroom, the room dark-stained redwood paneling (top). But then the Averys added a wardrobe with built-in dresser and shirt bar, painted the wood a delicate color that shows the French Provincial furnishings to best advantage. Wardrobe do are folding shutter type. Snowflaked wallpaper blends with woodwork. Paper is modern in design, yet suits the ro



There's storage space clear to the ceiling with this built-in closet in the J. R. Davidson home. Dresser doors open to show mirror, tie racks, and shelf for combs.


Shutters that you can buy in stock sizes and paint as you like make handsome doors for many built-in storage areas. Here shutter doors hide spacious linen closets surrounding sinks in bathroom, and serve to conceal plumbing, too.



h the Patrick Portland ome, dark shutter doors ake big closet striking art of this room. And orage space below breakont is spacious, yet unotrusive because doors atch the other woodork. Just one more good ay to add storage space.

PLEASE TURN THE PAGE







Courtesy of Parents' Magazine

### **MORE SPACE!**

#### economically-with built-ins of Western Pines

Make your kitchen more useful, more beautiful with handsome, low-cost Western Pine cabinets.

Your joy for the extra space will be heightened by the exquisite grain, texture, and color of well-seasoned. workable woods of the Western Pine region. Easy to maintain, they respond richly to paint, stain or varnish. Or they can be waxed, then rubbed to a silken glow.

Whether you do it yourself or have it done, you'll find these carefully selected woods remarkably wellsuited for any building or remodeling project. See your lumber dealer for details.



Bright new ideas in FREE booklet "FRIENDLY HOME IDEAS IN WESTERN PINE." 86 photographs, many in color, show you building, decorating and remodeling ideas featuring the cheerful Western Pines. Write to WESTERN PINE Association, Dept. 512-F, Yeon Bldg., Portland 4, Oregon.


**The Western Pines Idaho White Pine** and these woods from the Western Pine mills WHITE FIR . INCENSE CEDAR **Ponderosa Pine** RED CEDAR . DOUGLAS FIR

Sugar Pine

ENGELMANN SPRUCE LODGEPOLE PINE . LARCH

are manufactured to high standards of seasoning, grading, measurement

TODAY'S WESTERN PINE TREE FARMING GUARANTEES LUMBER TOMORROW





### Perma-Stone ... in the popular new style for home exteriors

This is one of many variations of Perma-Stone's popular ledge stone design — a charming combination of wide-andnarrow. You'll like its flowing lines — its smart, modern look — its varied design with interesting individuality. See it now in all its dramatic beauty — in dozens of soft, blended colors — at your Perma-Stone dealer's.

Here's high style at low cost for old or new homes. Perma-Stone keeps its modern beauty — without painting or other upkeep expense. Nationally used for 27 years, widely imitated. Be sure to get genuine, full-value Perma-Stone. Ask your dealer for free estimate, easy terms.

**FREE BOOK** shows both new and modernized homes. Explains Perma-Stone's many advantages — permanence, insulation, safety from fire, weather, vermin. Ways to beautify *interiors*. Coupon will bring free book and dealer's name.





It's legitimate larceny when you can steal storage space like this. Pretty window treatment with ceiling-high bookshelves at sides, a built-in table top and cupboards below, provides plenty of where-toput-it spots. Built-ins tie area together beautifully. What's more, doors with metal grills can hide two radiators or conceal extra storage.



You can fill an entire wall with good-looking storage space. Bool shelves have attractive niches for jars, vases, or statues. Shutte doors conceal television set (be sure it's well ventilated) and cup boards that can hold linens, shoes, extra vases, or whatever yo have that needs to be kept hidden. Anne G. Phillips, AID, decorato

### Windows for happier living so easy to have from CURTIS



YOUR WINDOWS CAN COMPLIMENT YOUthey can make both the exterior and the interior of your home truly distinctive-when they are Curtis Convertible windows like these! Used here as awning sash, they



YOU'LL BE SURE OF "HAPPIER LIVING"-when you use a Curtis picture window with double-hung Silentite windows on the sides to admit fresh air. There are several sash styles-all extremely weather-tight to lower heating and air conditioning costs. Note the Curtis bow window on the far right-a happy choice both for new homes and remodeling.

add modern beauty ... controlled ventilation ... and real weather protection. Use Silentite Convertibles also as casement or "ribbon" windows. They are guaranteed ... like all Curtis ready-to-install wood window units.



A LIFE OF EASE WITH CASEMENTS-you'll love Curtis Silentite casements-so pleasant to look at and to live with, and so weather-tight that they can save up to 16% of heating and air conditioning costs! With Silentite casements, you'll never be bothered with swinging or rattling-a special patented adjuster holds them firmly in any open position.

> See your lumber and Curtis Woodwork dealer and send for new Silentite window book.



Dept. AH-8-56

# WIRING UP TO DATE?

#### Inadequate wiring not only prevents your lights and appliances

#### from working best, but is downright dangerous. Better check up!

s your wiring up to date? Probably not. The National Board of Fire Underwriters estimates that 20 million houses are inadequately wired. If your house was built before 1940, the wiring almost certainly is not capable of serving your growing electrical demands. And even if you own a postwar house, you can't be sure all's well.

How can you tell if your wiring is up to date? A good wiring system should provide (1) sufficient current to run your lights and appliances efficiently and safely, (2) enough conveniently-located outlets, and (3) switches positioned to suit your living habits.

It's easy enough to determine whether you have enough outlets and switches. If you find yourself thinking, "I wish we had an outlet (or switch) here," then your wiring system is inadequate. But whether there's enough power is sometimes a mystery.

Here are some indicators that the size or layout of your wiring system needs improving: If your main entrance switch is rated at less than 60 amps. (figure on the front). If lights dim when appliances are used. If appliances heat up slowly. If television picture is fuzzy and shrinks. If motors overheat . . . wires feel warm . . . fuses blow frequently. If fuses are too large. (To tell whether they're too large, check your fuse box. A circuit with No. 14 wire should be fused for no more than 15 amps.; a circuit with No. 12 wire, for no more than 20 amps.)

Let's suppose there seems to be something wrong with your wiring. What's the next step? The easiest thing is simply to call in an electrical contractor and tell him to remodel the system so it will serve you now-and ten years from now.

Suppose, however, that nothing's wrong with your wiring today. Don't take it for granted that you can go right on adding new lights and appliances. Make a survey of your system first.

Remove the fuses, one by one, and make for each a separate list of the lights and outlets that it controls. (A fuse controls the outlets that don't work when the fuse is removed.)

Add up the wattages of the lights and appliances that are used on each circuit, and compare result with the maximum load allowed for each circuit.

The maximum load that can be safely carried at one time on a 15-amp. No. 14 wire circuit is 1,800 watts; on a 20-amp. No. 12 wire circuit, 2,400 watts. (If there's a motor-driven appliance plugged into a 15-amp. circuit, maximum circuit load is 1,400 watts.)

If the total wattages for your circuit are within these limits, you can add lights and appliances up to the maximum permissible load. But if you're up to the limit already, you'll have to install additional circuits.

If you need electrical circuits, who's to do the work? You can, if your local electrical code permits and you meet the requirements of the code. But you're better off to employ a professional, especially when a big job like a new circuit or a new service entrance is to be installed. He can do the job faster, and as you'll see in the table on page 114, the installed cost is reasonable.

### Less chance for brush marks – WHEN YOU PAINT WITH A WOOSTER "EXPLODED-TIP" BRUSH



These unretouched paint stripes show how Wooster's "Exploded-Tip" brush spreads paint smoothly, evenly avoids deep "furrows" which cause unsightly brush marks.



This stripe "smoothed" on by the thousands of extra paint spreaders in Wooster's exclusive "Exploded-Tip" brush. This stripe painted by a pure Chinese bristle brush—4 times as expensive as the Wooster brush.

#### WOOSTER'S "EXPLODED-TIP" BRUSH GIVES YOU 3 BIG ADVANTAGES

**Everything you paint has that "professional" look**—Wooster's "Exploded-Tip" brush provides a mass contact to smooth paint on. Each bristle tip, actually "burst" by a special process, gives a soft, feathery contact—no needle-sharp tips to "furrow" the paint, leaving tell-tale brush marks and causing the paint to run.

You finish every job "ahead of schedule"—With this new Wooster Brush, it's unnecessary to stroke-stroke-stroke over the same spot—because, no matter what type of paint you use, just a few strokes with Wooster's "Exploded-Tip" brush covers completely. This new Wooster Brush picks up an extra supply of paint so you cover more area between dips. And, when you're finished, cleaning this brush is much faster.

**Painted surfaces stay cleaner, colors brighter**—Ordinary brushes leave tiny "valleys" behind—dirt and dust collecting in these crevices dull colorful finishes, won't come off no matter how hard you scrub. Because this new Wooster Brush puts paint on smoother, it *dries* smoother, flatter—cleans with ease.

WOOSTER, OHIO



LOOK FOR THE DOVE-GRAY TIP





This family obtained an extra room at low cost by enclosing the carport with concrete masonry walls. The block will be given two coats of portland cement paint to match the original masonry walls of the house.



The basement which was added to this house was extended to the front and roofed over with a cast-in-place concrete slab. This became the floor of the pleasant new front porch shown in the large photo above.



This owner built a full basement for added storage and a recreation room. He enclosed part of his front porch to lengthen the living room. And then he finished the outside walls with asbestos-cement shingles a durable exterior that will require little upkeep for years of service.

56 is the year to fix

INCREASE THE BEAUTY AND COMFORT OF YOUR HOME WITH CONCrete

> Thousands of American homes are being modernized and improved this year in a nationwide cooperative effort of government and industry. Now is the time to do those large or small jobs you have been planning.

> You can add a world of comfort and livability to your home and grounds by making these improvements with concrete. A concrete patio, garden wall or fireplace will give you many hours of pleasant outdoor living. A concrete driveway or walk will be a great convenience and will keep mud from being tracked into the house. Or an extra room of firesafe concrete masonry will give you the additional space you need for your growing family.

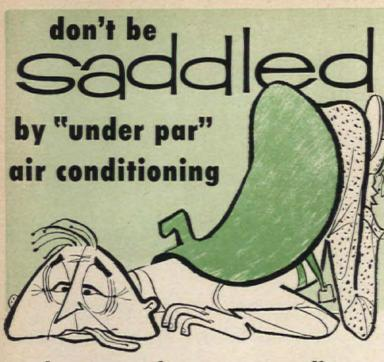
> Whatever improvements you make, you'll get the most for your money if you use concrete construction. It has great durability, requires little or no maintenance and gives you lowannual-cost service. Concrete masonry offers a wide choice of patterns and textures for beautiful walls. And in walls or floors, concrete or concrete masonry provides maximum protection from fire. Concrete can't burn!

> The photos at the left are three typical concrete improvements being made in this great Home Improvement Year. If you'd like more information about concrete improvements around the house, send for free, illustrated booklets, distributed only in U.S. and Canada.

#### PORTLAND CEMENT ASSOCIATION

Dept. 8-5, 33 W. Grand Ave., Chicago 10, III. A national organization to improve and extend the uses of portland cement and concrete . . . through scientific research and engineering field work





### be sure of summer cooling at its best with full-powered Janitrol air conditioning

Plan now to give your family a new way of living with Janitrol air conditioning. You'll feel better . . . eat better . . . entertain more. Your air conditioned home is cleaner and healthier, too. And best of all, you'll enjoy a full night of restful sleep . . . awake every morning relaxed and refreshed.

You'll obtain this livability with a space-saving Janitrol conditioner. There's a model for every type of house, every new building and modernization need. Water-cooled and air-cooled (waterless) models for teaming with your existing warm air furnace or for independent operation. Combination heating and cooling units for solid comfort the year 'round.

Of course, your Janitrol dealer is "special", too. He's a top expert on home cooling and heating, factory-trained and fully qualified to provide an economical, dependable installation you can count on for healthfully cool, filtered air even on hottest, muggiest days. Call him today. He's in the Yellow Pages.

JANITROL



(Continued from page 112)

### WHAT WILL NEW WIRING COST?

DESCRIPTION	COST*
Job is indicated when an old one wears out; or perhaps you want the added features of new types. You can replace either an outlet or switch yourself. If you hire a contractor, cut labor cost per unit by having him replace several at once.	\$5-\$8 for one; add \$1-\$2 for each additional
Make sure the addition won't con- tribute to overloading of the cir- cuit. Cost depends on complica- tions of the job, type of outlet used.	\$7-\$15
Needed wherever the control of a light can be improved. Cost depends on type of switch used.	\$10-\$25
Because of low cost of materials, you can get more switching at lower total cost. But be sure the contractor is familiar with the system, otherwise labor costs may be excessive.	\$50 for initial installation
Check whether circuit will be overloaded. You pick out the fix- ture, let contractor buy it for you; it may save money.	\$10-\$20 plus fixture
For lights, outlets, radios, small appliances used throughout house, No. 14 wire may be used; No. 12 strongly recommended.	\$20-\$30 plus outlets
Large appliances, such as freezers, garbage disposers, require individ- ual circuits. You also need one or two circuits for small kitchen and laundry appliances. No. 12 wire required.	\$20-\$40
For a range, dryer, water heater, air conditioner.	\$25-\$50
The service entrance is the sys- tem for bringing power into the house from the street. A new one is required whenever your power supply is inadequate for your needs. Work may include bringing in new wires, installing new switch and fuse panel or circuit breaker. Loo-amp. service recommended.	\$75-\$125
	<text><text><text><text><text><text><text><text></text></text></text></text></text></text></text></text>

\*NOTE: Costs of wiring work vary widely. Costs shown will give you *some* idea of what to expect. All are for the actual jobs described. In practice, one job may lead to another (for instance, installation of a new circuit might require installation of a new service entrance). Get contractor to tell you all the work that must be done. Combining several jobs can usually save you money. ON) are at work today to halt blight and raise the value of wn areas all over the United So if you love your neighbornd if you can generate the aceeded to upgrade it, remodell be advisable.

#### you remodel to sell?

bu're going to sell your house, a worth remodeling, the type of eling you do will make a big nee in the speed with which ll. Buyers generally prefer to e seller do any remodeling that sly *needs* doing. On the other remodeling designed to yield greater profit is speculative. ay be successful, you may not. case, consult your real estate before remodeling.

improvements that the buyer dily *see* help resale. Modern ms and a modern kitchen are king sales features. But they're ve and will pay for themonly if the unremodeled bath chen are a real detriment. The need not contain all the necappliances, but should defie well laid out and have modinets, counters, sink, and space ng.

odern heating plant reassures

the buyer that he can heat the house comfortably and economically for years to come.

Ugly or highly individualized rooms should be redone. Architectural features and decorative schemes that you may have fancied, but which the average person thinks are wild, are almost certain sale stoppers.

Inadequate closet space should be expanded. It doesn't cost very much to build in wardrobe walls.

A first-floor lavatory in a two-story house wins buyer approval, but extensive remodeling to make space for it is unwise. If you can add a lavatory in a large closet under stairs, or in an alcove, go ahead.

If you can turn idle space into an attractive den or family room, do so. A dilapidated porch—especially a

A dilapidated porch—especially a large one that blocks out light—can be quickly and inexpensively removed.

Rip out or prune foundation planting that hides the house and keeps out light.

Plant shrubs beside doorways and at corners. You can overcome an unkempt, unplanted yard for a hundred dollars—and make a real difference in the ease of selling.

Caution: Routine repairs, even though basic and extensive, may not influence a prospective buyer in your favor. If the repairs will not be required for two or three years, you will not gain appreciably by making them now.

Remodeling work that falls into this category includes such things as re-roofing, repainting the exterior, ripping up the floors, and replacement of plumbing. For some reason, the average buyer does not seem to place much value on this kind of remodeling unless the need for repairs is obvious and desperate.

And simple redecorating does not help materially to sell a house. Rarely does it pay for itself. True, a dirty, run-down house will repel prospects, but if the house just looks worn—if the wallpaper is faded, the paint chipped here and there—there's no need to worry about it. The same is true of linoleum floors—even those that are worn out. The buyer is not going to pay you extra because you recovered the floors. He may want a different pattern. Besides, he isn't going to worry much about the slight cost of recovering the floors himself.

Any remodeling that you do to satisfy your own special situation or taste hinders resale. Try to look at the situation as a buyer will. Adding on so many rooms that the house becomes out of scale with the neighborhood, changing the architectural style so the house is completely out of step with others nearby, putting your living room on the second floor—these are things you might do to suit yourself. But they would bring disastrous results when you put your house up for sale.

#### How can you finance remodeling?

The man you borrow the money from will have a lot to say about this. His decision will be based on your age, your income, your credit rating, the value of your house, the type of remodeling you're planning, and the neighborhood you live in. For complete up-to-date information see "Where to Get It," on page 48.

#### How do you decide who does what?

If you're a skilled worker and have the time, there isn't anything that you can't do yourself (with perhaps a neighbor's help)—provided the local building codes permit. Check this last point carefully before starting.

If you're an average handyman, you should be able to handle even moderately difficult jobs. But use materials that have been expressly designed for easy installation by nonprofessionals. PLEASE TURN THE PAGE

"It's the <u>plus</u> that sold me on **WINSULATION** —rock wool <u>plus</u> reflective aluminum"

TWINSULATION gives me the advantages of *two* nsulations, rock wool plus aluminum foil. Rock yool, with its millions of insulating air cells, works Il year round to block the passage of heat. The niny aluminum surface reflects the heat of the un's hot rays in summer and helps retain houseold heat during the winter.

"In TWINSULATION, Gold Bond wraps an aluninum covering all around thick blankets of rock ool. It's this *combination* of materials that cuts inter fuel bills up to 25% . . . lowers summer puse temperatures as much as  $15^\circ$ .

"It's easy to install TWINSULATION<sup>®</sup>. Just tuck he blankets between studs and rafters, and staple hem. Your Gold Bond<sup>®</sup> dealer can supply the

apler. In fact, he can supply all the aterials you need and tell you how ' use them. See him soon."





Gold Bond	th Tv for mi co
BUILDING PRODUCTS	No Ac Ci
NATIONAL GYPSUM COMPANY	Ca

Dept. AH 86, Buffalo 2, N. Y.	HOME
Please send me a copy of the booklet "Home Insulation,"	distant.
that tells all about Gold Bond TWINSULATIONwhat it will do	
for my home, how it will cut my fuel bills. I enclose 10¢ to cover costs.	1
N7	

ddress	
ity	Zone
ounty	State



Your Hollywood bed rolls like magic, looks like a dream, thanks to the

#### HARVARD BED FRAME

Exciting beauty! Roomier bedrooms! Beds that are movable! Get all these, and more, with Harvard Bed Frames. It's the only bed foundation that works perfectly for Hollywood Beds, Swing Beds, Bookcase Headboards, Corner Beds and Divans. Harvard Frames give you strength where it's needed most—in the legs—in the headboard attachment. Recommended for your new spring and mattress. Sold with fine bedroom furniture everywhere.



### Protects . . . Beautifies!

A lifetime Anchor Fence gives you the security of knowing that your children and pets are safely at play inside; that unwanted intruders and animals stay out.

Anchor Fence is attractive protection, too, providing a frame for your flower beds and a natural background for shrubs and vines. And Anchor needs no annual painting. Be sure to insist on Anchor—the fencing zinccoated after weaving, not before.

For a free estimate on Anchor Fence for your home, call the office nearest you or write to: ANCHOR FENCE DIVISION, 6608 Eastern Ave., Baltimore 24, Maryland.

"Permanent beauty for your home"



Plants in: Balto., Md.; Houston, Tex.; and Los Angeles, Cal. • Branches and Warehouses in all principal cities

### Check List (Begins on page 97)

If the project is extensive and calls for the skills of several trades (carpenters, plumbers, electricians) you'll need professional help. A general contractor to supervise the job will simplify your life and speed up the job.

If only one or two trades are needed to complete your project, you can hire individual subcontractors or workmen. But remember: then you will have to act as supervisor.

In any case, if you employ outside help, get bids from at least two men or firms in the same contracting field. And find out about previous jobs they've done to make sure they are reliable, qualified workers. (See "Danger! Gyps at Work" on page 16.)

An architect can be of great value to you. As a skilled, imaginative designer, he is best qualified to achieve the effect you want. He will take over for you in getting bids, hiring the contractor, and supervising the work. And he may be able to save you money through better selection of materials and methods, and through close supervision of the job as it progresses. (However, it is unlikely that he can save you the cost of his fee unless it is a really major project.) **How should you proceed, step by step?** 

i. Draw up the plans of what you want to do (with an architect's assistance if it's a good-sized job).

2. Get a cost estimate of the work. If you're going to do it yourself, all you need is the cost of the materials from your building-supply dealer. Otherwise, call in a contractor.

3. Get your building permit.

 Consult a mortgage lender about a loan. (See page 48 for types of loans.) This is a preliminary discus-

loans.) This is a preliminary discussion to find out if he will help you and to what extent. On the basis of what you're told, you may have to make changes in your plans.

 5. Re-check your original cost estimates if the plans are changed.
 6. Get your loan.

7. Hire your contractor. A signed contract—even for a small job—is definitely desirable.

If you have a house worth remodeling, go about it this way, and you'll get the most for the time, effort, and money you spend. THE END

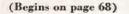


Copies that we address to your old address will not be delivered by the Post Office, unless you pay them extra postage. Avoid this unnecessary expense by notifying us five weeks in advance

THE AMERICAN HOME Subscription Dept., American Home Bldg., Forest Hills, N. Y.



Please send name of local dealer at folders on \_\_\_\_\_household water s \_\_\_\_\_\_irrigation pumps. Depth of my about \_\_\_\_\_\_feet. Name\_\_\_\_\_\_Address\_\_\_\_\_



### LIVING KITCHENS





t a change! New pink upright freezer matches the refrigerator. This sepe counter (and its cabinets) is especially for freezing supplies. Marian sing this corner to get strawberries ready for the freezer. Between times, counter is wonderful for the children's breakfast and luncheon snacks for meal-planning, recipe-filing, making lists for grocery shopping.

e's a clever piece of equipt. Special drawer under surface units holds tools ed at range. Marian lined rawer with a rubber mat event clatter and scratch-Staggered arrangement oking units makes pan ment easy. Unit controls w the same pattern.



### Every inch of Floor and Wall Space is usable




with "invisible" radiant panel heating!



Installation of radiant heating Coils for typical modern home Now you can have complete heating comfort in your new home *plus* something else you've always wanted . . . no "outlets" to interfere with modern decorating! Unbroken wall-to-wall floor covering, ceiling-to-floor draperies, freedom to change furniture arrangements at your whim . . . *all* are possible through the near-magic of *radiant panel beating*. Every inch of floor and wall space becomes *usable*. Yet the radiant heating "coils" concealed in floors or ceilings, assure a cleaner, draft-free, *vital* warmth like the Spring sunshine.

For this invisible radiant panel heating your architect or builder will confirm the fact that reliable *steel pipe* is the most economical and durable heat transmission medium. No "Johnny-come-lately", steel pipe has been *proved* in more than 60 years of conventional hot water and steam heating applications.

Want to know more about radiant panel heating? Send for the free booklet on the coupon below. There's no obligation.



AMERICAN HOME, AUGUST, 1956

### Where There's a Wall There's a Way

"Now take a look at these thumbs," said our dinner companion holding the two digits out for inspection, "Not a mark on 'em. Oh! I've learned to get them out of the way of a hammer all right."

Leaning over confidentially, he went on: "This 'do-it-yourself' idea is O.K. So many new products out now by wellknown companies make it easy for the amateur. Now take wallpapering. Always seemed too tough a job for me to want to tackle. Well no more! Just papered my daughter's room and do you know how long it took me? I started Saturday morning and was through by 5:00. Now how about that!


"I'm telling you wallpapering is a cinch. You see, I used a new wallpaper that comes already pasted, and they've done something to make this wallpaper tougher . . . something to do with wet strength, I think. Now all you have to do is cut it, dip it in the water box you get with your paper, and hang it." His mounting enthusiasm stopped all other dinner conversation. "Boy, this wallpaper project was the easiest thing I've ever done! You ought to try it. Ever done any wallpapering?" We allowed as how we had and that we made the very paper he had hung.

"Oh ....", his voice trailed off. But with a new burst of enthusiasm "Well, you sure make a great product. And you can tell everyone I said so."

And so we are.

IMPERIAL PAPER AND COLOR CORPORATION Glens Falls, New York Makers of Imperial Washable Trimmed and Pasted Wallpaper

you'll add another room to your home ... with HABITANT factory fabricated wood fence



under the smiling sky . , is yours for real family living, and entertaining, when you enclose your outdoor living area with Habitant Wood Fence. Quality Habitant fence styles range from high, tight screen fences that afford maximum privacy to low spaced lattice and picket design. All are factory fabricated to *your exact* ground plan. Shipped in "cut to fit" sections with single or double gates and all necessary hardware ready to install. Send 10¢ today for Descriptive Folder and interesting booklet, "So You're Going to Buy a Fence?": or 25¢ for complete 28 page full color Catalog giving detailed specifications and prices on Habitant Wood Fence, Habitant Lifetime Fence (wood fence on steel posts), and accessories for lawn and garden.



### LIVING KITCHENS

(Begins on page 70)



In the Proffitt kitchen, food preparation center meets every need. Mixer is on pop-up base cabinet, remains on it during use. There are pullout drawers for vegetable storage, and a locked door for silver.



Peggy, 9, and Bill, 13, help themselves to a cool drink. Refrigerator, professionally sprayed to match cabinets, is at the end of island near beverage storage. Glasses are kept in cabinet on living-room side of island. Folding doors lead to utility room. Counters, and walls touching on work areas, are covered with ceramic tile. Harley H. Johnson, architect.



### Houses: Discussed

(Begins on page 15)

They feel three bedrooms should be the minimum even in moderatelypriced houses. The size of the bedroom doesn't concern them as much as the privacy and storage space these rooms provide.

They want the emphasis on family living, on the dignity of the individual and his right to have a room of his own, on the right of those who seek quiet living to have just that, on the right of those who are more exuberant to have their noisy fun in a separated area that doesn't disturb the quiet-seekers. These homemakers want a *family room* near the kitchen, but divided from it by a room divider, a low partition, or even a wall with a door.

They ask for a dining room, or at least a dining L. And they want "mudrooms" so their children can come in a friendly back door and leave their soiled playclothes right there . . . no tracking dirt all over the house.

The women are against picture windows that don't have a view.

And that's not all. The women spoke up for a utility room, handy to the kitchen. A room for a washer and dryer, an always-set-up-and-ready-togo ironing board (not a built-in one in the wrong spot and at the wrong height). They'd like this utility room to have space for sewing, and perhaps even for Dad's workbench.

Present-day garages came in for criticism. The minimum requirements, the women say, are not enough in this day of wider cars (and many times two cars to a family). They ask for better-planned, more spacious garages.

Better watch out, Dad, because they vote to get rid of the garage, even in colder climes, if having it means sacrificing storage space inside.

The bathroom, the ladies say, is "the most outmoded room in the house." One conference group asked for a complete renovation of bathroom plans. They wanted rounded corners, so bathrooms are easier to clean. They want bathroom sinks modernized, like kitchen ones.

Why not, they even suggest, have a bathroom sink large enough for bathing the baby, but still usable later on? Because few bathrooms today have room for a bathinette. (Ed. note: If you're going to do that. Mr. Manufacturer, please make the faucets safe so baby doesn't scald himself).

The women want sprays incorporated in bathroom sinks as they are in kitchen sinks. They suggest a toilet not attached to the wall, which would be much easier to clean around.

We hope you will all urge the HHFA to repeat the Women's Congress next year. With this alert, forward-thinking group at work, we may get these homes some day! THE END

# Be sure you get EVERYTHING Yearound Air Conditioning Offers!

1. "A furnace is a nuisance . . . that's what I used to think. And cooling costs exorbitant . . . I'd rather own a mink. That was until I met a man who spoke of "CAC"\* And chased the seasons from our house, as you will quickly see."



 "He made our furnace disappear To give us extra room, And made my washday wonderful ... No more a day of doom."



 "But that's not all, with windows shut, Our cleaning bills did dive. My slaving days were ended, My leisure did arrive."



 "An even greater miracle Was ours a flight above, For now we have 12 months a year The touch of Spring we love."



 "Constant circulation Of filtered, healthful air ... It cut our costs of living, Put comfort everywhere."

6. "What did the job? Who was the man? It's EVERYTHING from one . . . The WETHERMATIC engineer Who brings you WILLIAMSON!"

'Complete Air Conditioning

ILLIAMSON

HEATING & COOLING


State

THE WILLIAMSON COMPANY 3350-D8 Madison Rd., Cincinnati 9, Ohio

Gentlemen: I'm enclosing 10¢ in coin for my copy of Williamson's "Heating and Cooling Primer."

Address

City\_\_\_\_Zone



# JOHN WOOD water heater modernizes 3 rooms

One

Kitchen Meal after meal, plentiful hot water makes dishwashing and chores easier . . . saves time and work.

Laundry With sparkling hot water on tap whenever you want it, clothes get cleaner faster . . . you save on soaps or detergents.

Bath Nothing else in the home serves so many people so well as a modern automatic GAS water heater. Nothing else helps modernize a home like a plentiful hot water supply.



Free Booklet: Write for your copy of helpful booklet "The House Without A Heart"—your guide to lowest cost per gallon hot water service

See Your Master Plumber. Gas Company or LP-Gas Dealer



Made and warranted by John Wood Company, one of the country's oldest Water Heater Manufacturers. Conshohocken, Pennsylvania and Chicago, Illinois.

GAS HEATS WATER 3 TIMES FASTER

# Where Credit Is Due -

SPEND YOUR REMODELING DOLLAR WISELY SPEND YOUR REMODELING DOLLAR WISELY Pages 26-37: Fixed and casement windows—The Andersen Corp. Asphalt shingle roofing—The Ruberoid Co. Stripped oak flooring—E. L. Bruce Co. Minyl tile flooring in kitchen, bath, and bed-rooms—"Bolta floor," Flooring Div., General Tire & Rubber Co. Exterior paints and stains—The Clidden Co. Interior paints..."Kuner Kam, Tang" Glidden Co. Interior paints—"Super Kem-Tone" in medium chartreuse, yellow and turquoise, The Sherwin-Williams Co. Lighting designed by Rose Coakley and George Matilo—General Electric Co. Lighting fixtures—John C. Virden Co. Mer-Cockley and Seorge Marko-Corelard Liethic Co. Lighting fixtures—John C. Virden Co. Mer-cury switches, wall plates and outlets—Sierra Electric & Mfg. Co. Furnace and hot water heater—Bryant Heater Div. of Carrier Corp. Thermostat—Minneapolis-Honeywell Regulator Co. Water softener—Langenau Mfg. Co. Wash-ing machine and dryer—Westinghouse Electric Corp. Electric "Pushmatic" circuit breaker and "Electrostrip" wiring—Bulldog Electric Prod. Co. Gas incinerator—Calcinator Corp. "Peg-Board" and "Panelgroove" hardboard wall panels —Masonite Corp. Sliding glass door—Alwintite Div., General Bronze Corp. Flush entrance door —Pease Woodwork Co., Inc. "Modernfold" folding coat closet door—New Castle Prod. Sliding steel closet door—New Castle Prod. Sliding steel closet door, Orens-Corning Fiberglass Corp. Attic exhaust fon—The Lau Blower Co. Corp. Attic exhaust fan—The Lau Blower Co. Stockade fence—Habitant Fence Inc. Colored Stockade fence—Habitant Fence Inc. Colored concrete block terrace and entrance walk— Geist Builders Supply Co. Exterior wrought iron —R. G. Coffman Co., Inc. Wrought iron stair rail—Daniel Fabricating Co. "Shopsmith" work-shop power tools—Magna Power Tool Corp. Laundry tub—Owens-Corning Fiberglas Corp. KITCHEN: Sink and cabinets — Youngstown Kitchens. Electric surface units and oven—Tap-ans Stow Co. Clock-door chime, trange hood And the second s Co. Countertops—The Formica Co. Breakfast table and chairs—Daystrom Furniture. Dishes— Co. Countertops—The Parmiture Co. Breakdast table and chairs—Daystrom Furmiture. Dishes— Canonsburg Pottery Co. Saucepans, tools, and cutlery—Ekco Prod. Co. Canisters—Lincoln Metal Prod. Corp. BATHROOM: Plumbing fix-tures—Eljer Co. "Tub-Master" shower enclosure —New Castle Prod. Inc. "Hydroguard" shower controls—Powers Regulator Co. Exhaust fan— NuTone Inc. Heater—Wesix Electric Heater Co. Plastic wall tile, Dow "Styron"—Ridge Plastics Co. Towal racks—designed by Archie Kaplan for Barbara Lewin. DECORATING: Avisco rayon-nylon carpets—E. T. Barwick Mills. Draperies— Waverly Fabrics. Wallpaper in bath and bed-room—Imperial Paper and Color Corp. Uphol-stered Furniture—Valentine Seaver Originals, product of Kroehler Mfg. Co. Table lamps— Phil-Mar Corp. "Dateline" furniture in dining and bedrooms—Drexel Furniture Co. Bed frames —Harvard of Cleveland. Occasional tables and bar—American of Martinsville. Furniture lent by—The London Furniture and Carpet Co. Pointings—Victor Kord. Flower Arrangements— Zuraere Elevict. Paintings—Vic Zinners Florist -Victor Kord. Flower Arrangements-

#### REMODEL THE GROUNDS

Pages 60, 61: (top) Plans and photos from "Gardens Are for People," by Thomas D. Church, Reinhold Publishing Corp., N.Y.

#### PORTLAND LIVING KITCHEN

Pages 66, 67: Oven and surface units—Therma-dor Norris Corp. Flooring—Armstrong Cork. Counter tops—Formica.

KNIGHTSTOWN, INDIANA, LIVING KITCHEN Pages 68, 69: Cabinets, refrigerator, freezer, distwasher, disposer, oven, surface units, radio —Crosley Division, Avco Manufacturing Co. Flooring and countertops—Goodyear Tire & Rubber Co. Mixer and coffee mill—Hobart Mfg. Co. Canisters—Lincoln Metal Prod. Corp. Perco-lator—National Presto Industries, Inc. Light Fixtures—Lightcraft of California. Saucepan— Ekco Prod. Co. Ice-O-Mat—Rival Mfg. Co. Wall paper—Columbus Coated Fabrics Corp. Fire screen—Bennett-Ireland. Clack—General Elec-tric Telechron. Stools—Jeff Elliott. Captain's chairs—H. T. Cushman Mfg. Co. Ceramic tile— Tile Council of America. KNIGHTSTOWN, INDIANA, LIVING KITCHEN

#### MINNEAPOLIS LIVING KITCHEN

MINNEAPOLIS LIVING KITCHEN Page 70: Cabinets—St. Charles Mfg. Co. Dish-washer—Hobart Mfg. Co. Oven and surface units—Narris Thermador Corp. Refrigerator— General Electric. Fan—Tradewind Motorfans,



Arrow Greetings, 513A Fourth Ave. S., Minneapolis, Mini

#### Shrinks Hemorrhoids New Way Without Surgery

Science Finds Healing Substance The Relieves Pain-Shrinks Hemorrhoid

For the first time science has foun a new healing substance with th astonishing ability to shrink hemor rhoids and to relieve pain - without surgery.

In case after case, while gentl relieving pain, actual reductio (shrinkage) took place.

Most amazing of all-results wer so thorough that sufferers mad astonishing statements like "Pile have ceased to be a problem!"

The secret is a new healing su stance (Bio-Dyne\*) — discovery world-famous research institute

This substance is now available suppository or ointment form under the name Preparation H.\* Ask for it at all drug counters - money bac \*Reg. U. S. Pat. 0 guarantee.







aranteed SIMONIZ Quality

UTLL MAKE THE CASH BONU GHEST PROFIT THE GREETING RD INDUSTRY E Fund raising book upon request.	s A village-ful of for an sh bonus yy effort yur part. one "package"-
ND TODAY FOR FREE TRIAL O TORE & SUGDEN, INC. ayfield Drive brt, New York Prush me my FREE Prush me my FREE OFFER including Issort ments on val, FREE samples rotes and sta- y, handsome full r 32 page W/S 0 not agree I can earn quick, easy cas will return the offer at your expense idays.	Send a contribution in any amount for "village aid" overseas!
55	

State

Zone

#### GOOD VICTUALS

Pages 74, 75: Chap block—Woodmasters of California. Straw-covered ice bucket—Ernest Sohn Creations. Metal decorated serving plat-Sonn Creations, Metal accorated serving plat-ters—Florence Thomas, "Triumph" collopsible multi-basket—Charles Lamalle, "Artcrafters" placemats and napkins with Alencon lace cor-ners—Frank A. Delaney Inc. Stainless plastic handled knives and forks—Branchell Co. "Col-lectors Crystal" 12" plate—Imperial Glass Corp. Linen napkins-Kemp & Beatley.

#### TAKE A JAR OF INSTANT COFFEE

Pages 76, 77: "Lace Brown" Majolica dinner plate—Hartman Studios. Two-cup carafette— Club Aluminum Prod. Co. Chop block—Wood-masters of California. Intaglio oversize dinner plate—Purinton Pottery Co. Three tier set plate—Purinton Louis Glass Co.

#### COOL SIPPING

Page 83: "Invitation" goblet—Cambridge Glass Co. "Svelte" tumbler, "Twist" tumbler—Impe-rial Glass Co. Waring Blendor—Waring Prod. Corp. Pyrex mixing bowl—Corning Glass Works.

#### FAMILY FOOD

FAMILY FOOD Pages 84, 85: "Spruce" dinnerware—Redwing Potteries. "Blossom Time" tablecloth and nap-kins—Woodward & Lathrop, R. H. Macy. "Swed-ish Modern" glasses—Anchor Hocking. "Lily Pond" relish tray—Southern Potteries. "Pro-file" stainless steel—Oneida Limited. Cheese board—Fisher Marks. "Satalite" pitcher— Heisey & Co. Yellow footed cake stand—Red-wing. "Torte Plate"—Fostoria Glass Co. "Radi-ance" salad bowl & dessert dish—Fostoria. Flower bowl—Continental Silver.

#### DESIGNERS, DECORATORS, BUILDERS, SCOUTS

Page 55: Information, Doris Ann Krupinski. Page Page 35: Information, Doris Ann Krupinski, Page 58: Bailie house remodeling designed and done by J. A. Blakelock, Page 62: Information, Mary Coughlin, G. C. Waggoner & Son, builder, Page 65 (right): Information, Barbara Hart, Page 99: Ving Smith, decorator. Universal-Rundle, de-signer. Page 108: Information, Eleanor Kirby.

#### PHOTOGRAPHS


PHOTOGRAPHS Cover: (top and lower right) Worren Reynolds, (lower left) Pagano. Warren Reynolds: Pages 26, 27, 28, 29, 30, 32, 34, 37, (after pictures). Pages 38, 39, 40, 41, 42, 44, 46, (after pic-tures). Pages 66, 67, 68, 69, 70, 117, 118. Kranzten Studios: Pages 6, 8, 10, 11, 12, (after pictures). Pages 56 (first picture, middle row), 57 (bottam right), 62, 63. Harris & Ewing: page 15. R. Keedy: page 16. Otto Maya: pages 18, 19, 20, 21, 22, 23. Hastings & Willinger: Pages 26, 27, 28, 29, 30, 34, 37, (before pictures). J. J. Krupinski: page 55. Eric Sanford: page 56 (sec-ond picture, middle row). Max Tatch: page 56 (third picture, middle row). Max Tatch: page 56 (third picture, middle row; first picture, bottom row). Helen Stocker: page 56 (second picture, bottom row). S. Myslis: page 56 (third picture, bottom row). W. E. Schomo: page 57 (first pic-ture, top row). E. J. Cyr: page 57 (last picture, top row). E. T. Deskiewicz: page 57 (first pic-ture, bottom row). Hugh Robertson, A.R.P.S. page 58 (lower left). Stephen Fay: Page 64 (top). Rider & Keister: page 64 (bottom). Orren Jack Turner: page 65. F. M. Demarest: pages 74, 75, 76, 77, 82, 84, 85. Pagano: page 99. Inman Co.: page 100. Barry Evans: page 104. J. Aley: page 106. Julius Shulman: page 109 (top). Charles Pearson: page 109 (bottom). DRAWINGS—Sigman-Ward: pages 60, 61 (bot-DRAWINGS-Sigman-Ward: pages 60, 61 (bot-

CARE office

IF YOU HAVE THIS ...



# YOU NEED THIS!



Now you can replace that unsightly, troublesome wood hatchway with a lifetime metal BILCO Basement Door - the door installed on tens of thousands of new homes. A few hours of pleasant work to do it yourself, or your local dealer can recommend a competent workman.

Pays for itself! Costs so little, yet never needs repair or replacement. Operates at a touch. Smooth, trim appearance adds amazing new beauty to your home.

Rush coupon TODAY for folder and "Do It Yourself" pamphlet showing step-by-step replacement of wood hatchway.



T

N

A

CI

Sold by lumber and building supply dealers everywhere.

HE BILCO Please send me	CO., DEPT. 344 NEW HAVEN, CONN. complete information and the name of my nearest dealer.
DRESS	
TY	STATE

### Spend Your Remodeling

## Which SCOTCH Brand Tape do you need today?






FOR SEALING FROZEN FOOD — "SCOTCH" FREEZER TAPE. Moisture-resistant tape sticks tight in sub-zero cold, seals saran or other films, foil or paper wrappers. Use tape as label-write right on it. Get 35¢ or 98¢ rolls in the handy cutteredge package.



MOUNTING PHOTOS-"SCOTCH" CELLOPHANE TAPE. Transparent as glass, sticks at a touch. Does hundreds of everyday sealing, mending and holding jobs. Thrifty 59¢ roll fits standard desk or kitchen dispensers. 15¢, 25¢, 39¢ sizes have utility dispenser.



FOR PAINTING FURNITURE-"SCOTCH" MASKING TAPE. Stretchy tape sticks tight, hugs curves. Strips off easily, leaves neat "professional" edge. Get 35¢, 69¢, 98¢ or \$1.69 sizes in handy cutter-edge package wherever paint is sold.



FOR MENDING, DECORATING-"SCOTCH" COLORED PLASTIC TAPE. Tough, waterproof, all-plastic tape covers smoothly, sticks tight as skin. Choose from red, green, yellow, white, blue, brown or black.  $\frac{3}{4}$ -inch width  $25\frac{1}{2}$ ,  $\frac{1}{2}$ -inch width 50¢ at your favorite store.

The term "Scotch" and the plaid design are registered trademarks of Minnesota Mining and Mfg. Co., St. Paul 6, Minn. Export Sales Office: 99 Park Ave., New York 16, N.Y. In Canada: P.O. Box 757, London, Ontario. © 1956, 3M Co.



#### ing room? The refrigerator.

THIS IS HOW WE REMODELED: Within a budget, we made this kitchen live up to its possibilities, although we did have to sacrifice a few features to hold down the costs. For instance, a dishwasher will have to be added later. But:

· We eliminated two doors to get wall space for cabinets and counters. Much more storage! And the kitchen doesn't look "broken up" now.

· Door to basement still serves as entrance from outside, and diningroom door is unchanged, although it has a better view.

· Relocated windows provide more light at strategic points, yet release one wall for cabinet space.

· Work centers are planned around a step-saving triangle. Sink is in best possible position (between refrigerator and cooking area) and there's plenty of handy counter space.

· New overhead lighting is supplemented by spot lighting under the counter and over the sink. This feature eliminates shadows and gives adequate light at point of work. And there is indirect lighting over wall cabinets.

New stack-on oven is at waist

height. It looks built in, but act is placed on a specially-provided cabinet.

· Counter surface units at lef oven help to separate cooking a ity. Two people can cook at one without getting in each other's A maple counter separates su units from oven.

• In the "what-you-can't-see" partment: A special ventilating in cabinet above copper hood eliminate cooking odors and s · Vinyl-tile flooring makes for stepping. Long hours in the kit aren't so hard on the cook's feet Plastic counter tops are attra and easy to keep in good cond · Replanned wiring system nov cludes a third wire at service trance. It provides 220 volts for tric range and automatic dryer. ( dry equipment's in basement). I provides for additional genera pose and lighting circuits. I strips around work area supply trical outlets without tearing up

Upstairs in our Cleveland were three bedrooms, the bath and a small central hall. The rooms were on the small size, h couldn't get more room for one



#### New Tap-Lite Wall Switch With Snap-On Fashion Plate

HAVE fun decorating with Tap-Lite, new kind of Ave full decorating with Tap-Lite, new kind of match any wall by inserting your own wallpaper, pery material, or one of the colored inserts prov Simple to substitute for old switches; quiet and to operate. Tap-it's on! Tap-it's off! \$1.95 complete-at leading hardware, electric department stores department stores.

### Ever see a light switch like this?



WHEN YOU CHANGE YOUR ADDRESS

end this form with address label (or facsimile copy) from this issue directly to AMERICAN HOME Subscription Department, Forest Hills (75) N.Y. Five weeks advance notice will avoid loss of an issue

Name		
New Address		-
City	Zone	State

### RECIPES IN USE NEED Cellophane Envelo

For new recipes-or your old ites-use these individual phane envelopes! They're a proof and moistureproof . . . visible both sides, 3" x 5" for filing. Will also protect oth size home-making data. So pensive, too!

100	for	\$1.00		
		250 for	\$2.00	
			400 for	

Over 40 Million Purchas American Home Readers. today-don't wait! Send ch money order:

THE AMERICAN HO American Home Bldg., Forest Hills,

### Dollar Wisely (Begins on page 26)

t taking from the others. So the ses stayed as they were.

But even within these limits, imovements were possible. And the ost interesting aspect of the secondor remodeling was that it was posole to achieve good results without ach in the way of structural changes. each of the front bedrooms we inulled a large front window. This rangement, combined with a side ndow on each of the two rooms, ovides good natural lighting and oss ventilation. These windows and ic exhaust fan will keep upstairs mfortable during hot weather.

In the case of the master bedroom, tual space was gained by the tearing wn of the chimney that formerly I down to the living-room fireplace. I down to the living-room fireplace. I down to the living-room fireplace. I down to the space in the master droom was increased by moving the e window toward the rear of the use. The bedroom walls and ceiling re papered and painted, and vinyle floors were laid.

The original bathroom in our Cleved house was not only old-fashioned, t it was also badly organized. The st step in its remodeling was to we the window from the end wall the side wall. This allowed us to place a new recessed bathtub across the end wall instead of on the longer side wall. The new layout provides more usable floor space, as well as a neater and more efficient appearance. Only minor changes had to be made in the location of the other two fixtures, which were also replaced.

On the outside wall of the bathroom we installed an electric wall heater to take the chill off the room in spring and fall when the forcedwarm-air heating system is turned off. And high up on the same wall we installed an exhaust fan to remove moisture and stale air. Then the bathroom floor was covered with the same type of vinyl-tile that was used in the upstairs hall and bedrooms. We covered the lower half of the bathroom walls with large-size plastic tile, while the remainder of the walls and the ceiling were done with waterproof wallpaper. With the exception of the installation of the plumbing fixtures and the wall heater, the other bathroom improvementswall tile, wallpaper, flooring, and exhaust fan-are projects that lend themselves readily to installation by the homeowner, thereby holding down remodeling costs. THE END





#### ... comfort starts with


Mueller Climatrol

TAKING part in the fix-up fun of Operation Home Improvement? Then remember — your home is no more comfortable than its indoor climate. And for perfect heating and cooling satisfaction — the health, comfort and pure pleasure that goes with it — call your man from Mueller Climatrol.

If your furnace is ready for retirement, he'll show you the right Mueller Climatrol automatic winter air conditioner — either gas or oil. Want summer cooling? Choose from both water-cooled and waterless types. Better yet, go all the way — install Mueller Climatrol year-round air conditioning for sweet-as-spring comfort right across the calendar.

Your classified phone book lists your nearby Mueller Climatrol dealer. When you call, be sure to ask about his convenient time payment terms.

See v



Mueller Climatrol deluxe winter air identical twin self-contained cooling unit. Buy either...buy both ...or buy heating first, add cooling later on a planned budget program.

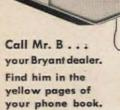
our	MUELLER CLIMATROL Dept. 186, 2011 W. Oklahoma Ave. Milwaukee, Wis.	
ler	Please send me your free color-illustrated booklet, "Making the Weather Behave," Name	
atrol	AddressZoneState	

# DON'T "do-it-yourself"



#### LET YOUR BRYANT DEALER INSTALL YOUR FURNACE CORRECTLY... SAFELY

Don't take chances on your heating comfort ... or your safety. It takes skill, engineering know-how and the common sense born of years of experience to properly install a furnace. That's why it pays to let your Bryant dealer make a heating survey of your home, recommend the correct size and type of furnace ... and install it. Then you can be certain that you will enjoy cozy comfort all winter. It's low in cost and safe. Call your Bryant dealer. Or write Bryant, 48 Monument Circle, Indianapolis 4, Indiana.





You can enjoy fully automatic, low-costof-operation Bryant heating in either gas, LP or oil. Model above is the trim, slim, beautiful No. 319 gas furnace.

### Garden Remodeling

#### (Begins on page 60)

the same: remodel. A good starting point is the foundation planting. How much of it can be left as it is? How many plants are worth keeping but need to be moved? How many are hopeless and should be thrown out?

How will you handle both the leavewhere-they-are and the worth-keepingbut-need-moving plants?

First consider plant placement. As you probably know, a complete circle of trees and shrubs around your house, hiding the entire foundation and blocking light and air from many of the windows, is as out-of-date now as the encircling porch of the early 1900's. If that's the kind of planting you have, break it up!

hat *is* present-day practice? Use high-quality, slow-growing shrubs on either side of important doors, near corners, and at breaks in the house architecture. If you have such shrubs in these spots, and they are in good condition or can be brought back into good condition, leave them where they are.

Unless your house has very high, ugly foundations, you can use modern landscape design to bring grass or groundcover plants right up to the walls of your house, except at the places just mentioned. To hide eyesore foundations, use flowering and foliage plants that grow no higher than necessary.

Transplant or discard all of your present plants that don't conform to these practices.

Which to discard? Old deciduous shrubs like spirea, forsythia, weigela, and hydrangea usually are not worth transplanting. The Siberian cypress and many of the needled evergreens so popular 20 years or so ago are now considered rather trashy material. These pines, hemlocks, cedars, junipers, and arborvitae don't respond readily to rehabilitation measures anyway. So you'll be better off th ing out such plants.

A needled evergreen that you'll worth saving is the yew (taxus) is its forms. Yews are highly popula day, easy to transplant, and, ev a bit thin from overcrowding, res amazingly to feeding and general care.

Broad-leaved evergreens are tively easy to transplant and ca of recovering from bad growing ditions. Your laurels, rhododend azaleas, and hollies are very val material—expensive even in sizes. Unless they're practically from disease or overcrowding, th definitely worth transplanting.



Other valuable assets that shouldn't destroy if you have an for them are flowering craba dogwoods, cherries, hawthorns magnolias.

Are you planning to remodel pair much of the exterior of house? Then it may pay you to even the leave-where-they-are to some other place on your proand to bring them back after the is finished. Even the most c builders are likely to damage near your house—or else to handicapped by trying to p them that their extra hours of mean money out of your pocke



you move trees and shrubs, try o so in the early fall or spring. ill probably pay, too, to spray first with one of the new plastic rials that prevent dehydration of eaves and stems. Follow instrucon package.

g a tree or shrub with as large l of earth as you can manage whatever help you can muster. the ball securely with burlap, raperies, or what-have-you, and thoroughly watered. Keep shadbo. Don't *ever* let soil ball dry efore replanting. Replant as soon pssible—and keep well-watered full year.

valuable plants that are exwhere you want them, and that t be removed for remodeling's should be protected while the ation work is going on. A temy roof over fine plants costs

less than new plants. for remodeling the grounds at ar of your house: this may be a erably bigger job than the reof the foundation planting at ront and sides. Fortunately, h, garden remodeling can be over several years without in-

niencing you. a satisfactory several-year plan, er, you'll need to work out a e program in advance. Otherpu'll find yourself unnecessarily

things two or three times. tet a pad or some graph paper tetch and re-sketch until you plan that's exactly what you Then figure out approximately ou're going to do each part of er-all job. And don't plan more for any one season than you ndle counfortably!

amount of garden remodeling at the rear of your house will, se, depend on the condition of ce right now and on how you b use the garden in future.

y overcrowded plantings need g out. Here again you should urplus material elsewhere, or it. Trees that we e put out as hall oaks, maples, or beeches

may have converted a sunny garden into a densely-shaded woodland. If you want sun for yourself and for sun-loving plants and grass, you'll simply have to remove some of the trees. Oftentimes, though, trees can be thinned, by a reputable tree surgeon, to let in sufficient light for lawns and plantings.

Incidentally, shaded areas that have ruined sun-loving plants are perfect spots for shade-loving broad-leaved evergreens that need moving from the foundation planting or other spots.

When you re-plan the rear grounds of your house, you should be strongly influenced by the fact that today's families want more recreation areas, more space, openness, simplicity. Give these factors first consideration when you start your sketches.

Is privacy one of your major considerations? Do you own an older house that once enjoyed seclusion but

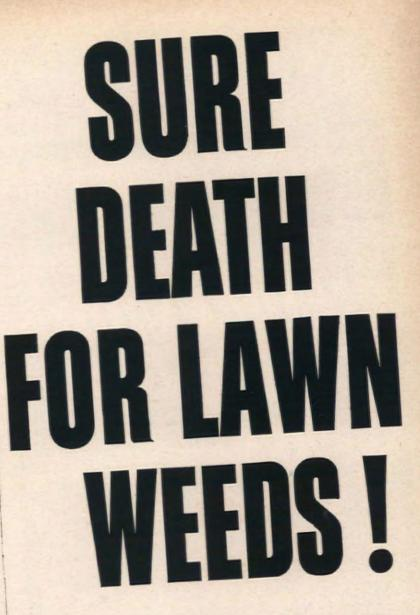


"Right here should be fine."


now has neighboring homes on every side? If increased outdoor living is part of your program for the future, your choice and placement of fences, walls, and screen plantings becomes highly important.

Maybe your back-yard remodeling job is a simple operation that you can handle in one season at small expense. Maybe it's a big undertaking that'll extend over five or six years and cost you quite a lot of money. No matter how small or big, sketch it out on paper before you start, estimate when you're going to do what, and don't try to do too much at one time.


to do too much at one time. The job is worth doing, and doing well, and it will pay you to *like* doing it.



Got a minute? That's all it takes to mix End-o-Weed with water. Then, as easily as you'd use a sprinkling can, you spray away ugly weeds. Harmless to grass. But it's sure death to dandelions, plantain, buckhorn, and over 100 other kinds of lawn weeds. Thrifty, too! An 8-oz. can treats 1600 sq. ft. Get End-o-Weed today. And when the first weeds appear on your lawn-let 'em have it! In addition, there are other Vigoro gardening aids made for specific pest and weed conditions in your area.




125





Vigoro, End-o-Pest and End-o-Weed are trade-marks of Switch





Design No. 6120

Ideas

Wood

# Home Plans by Professional Designers

Expert designers know how to give today's homes a warm friendly atmosphere and true livability. You can easily have the benefits of this expert planning! Simply select your home plan from the scores of beautiful designs in

the Weyerhaeuser 4-Square Home Building Service. There are many types from which to choose large and small, traditional and modern — at the office of your Weyerhaeuser 4-Square Lumber Dealer. All are professionally planned, and engineered for sound, economical construction. Start your planning right nowsend for the home plan books offered below.

#### deas for improving YOUR HOME

The colorful new books shown here are filled with exciting ideas for adding charm to your home, inside and out. There are plans for 20 modern fences, too. See all this material at the office of your Weverhaeuser 4-Square Lumber Dealer—where you also will find the reliable Weyerhaeuser 4-Square lumber products you want for your home.

for plans, ideas, and materials... SEE YOUR Weyerhaeuser 4-Square Lumber Dealer

WEYERHAEUSER SALES COMPANY

P.O. Box 5000, Dept. 186, St. Paul, Minnesota

- Please send me the literature I have checked. I enclose\_ é. Two booklets illustrating and describing more than 50 designs in the 4-Square Home Building Service, plus "Professional Pointers for Home Planners," and "Furniture Arrangement Guide" for Design No. 6120...25¢
- 2 colorful new idea books, "Sidings for Ideal Homes of Wood" and "Ideas for Decorating with Wood Paneling," and folder showing 20 fence de-signs . . . . . . . . .

Name (PLEASE PRINT) Address Zone State City\_

Number 2 in our special series of prints for framing: State birds of New York, Missouri, Idaho, Nevada.



# A QUICK GLANCE AT SEPTEM

### ANTIQUES IN DISNEYLAND

If it's your impression that Disneyland is just a place you'd like to take your children some day-merely a newer and better amusement park-then be sure to see our story in September. You'll see one big reason why adult visitors to Disneyland outnumber the kids by 4 to 1-the reason's antiques!



### BEFORE YOU

Next month we will tell you what to do before you buy that house before you plant, before you plan that kitchen, before you decorate that room. That's not all, because the September issue of the AMERICAN HOME-your best buy of the month-is full of money saving ways to beautify your home and add to its convenience And you'll find new, exciting recipes the whole family will enjoy



Floor is Armstrong vinyl-asbestos Excelon Tile, Style Nos. 777 and 770.

### undae" basement solves everyday problems

This room belongs to some of the luckiest teen-agers—and the cleverest parents—in all the world! Just last month, upstairs, it was anybody's guess who owned the living room—the high-school set or the grownups. Now everybody's happy, especially Mother. For not even dancing feet and spilled drinks will mar the gay floor of Armstrong Excelon Tile. Even popcorn sweeps up quickly, because the plastic surface is so smooth. In fact, the only real trouble you're likely to have with Excelon Tile is *choosing* it, for there are so many lovely colorings and handsome designs. Putting it down is simple . . . even paying for it is easy, for this is a really inexpensive floor. In every way, Armstrong Excelon Tile is the best of today's low-cost resilient tile floors, for every room in your home. SEND FOR FREE BOOK, just published, "New Beauty for Basements and Basementless Houses." 16 color pages, dozens of exciting decorating ideas. Also included, description of the basement playroom shown above. Write Armstrong Cork Company, 5608 Plum Street, Lancaster, Pennsylvania.



# High Suds? Not in your automatic!



Too many suds can clog your automatic, slow down machine action, keep it from running at top speed. Play safe-use new, lowsudsing Dash for best machine operation.



Too many suds can smother washing and rinsing-actually cause poor cleaning. But Dash's safe, low suds let your machine wash freely, rinse thoroughly.

Change to Procter & Gamble's great, new low-sudsing detergent

# DASH Protects your machine...Gets clothes clear



including : Apex • Bendix • Easy • General Electric • Hotpoint • Kenmore • Maytag • Norge • Speed Queen • Westinghouse •